ottobock.

Braces and supports

Product catalog 2020





Table of Contents

1	Foot and ankle	7
2	Knee	25
3	Hip	47
4	Pelvis, back and torso	53
5	Cervical spine	83
6	Upper limbs	89
7	NeuroRehabilitation	119
8	Accessories and spare parts	141





Taking innovation into the future

For more than 100 years, Ottobock has been known around the world for expertise in orthopaedic technology and for innovative devices that restore mobility and quality of life for people with disabilities.

Our primary goal in orthotics is to develop the latest medical and technical fitting solutions to support you during therapy and to make your work easier.

Exchanging information with you and your colleagues is a key part of achieving this. We are looking forward to meeting you!







Product overview

Ref. number	Product name	Image	Short description	Page
509	Hallux Valgus ComforT		Hallux valgus band with short strap, promotes muscular correction of toe positioning	9
510	Hallux Valgus Combo ComforT		Hallux valgus band with long strap, promotes muscular correction of toe positioning	9
502	Elastic ankle support		Wraparound support with hook-and-loop closure, stabilises the ankle	10
504	Elastic ankle support		Wraparound support with loop, stabilises the ankle	11
50S5	Malleo Sensa		Ankle support made of three-dimensional flat-knitted fabric with targeted compression zones, stabilises the ankle	12
50S6	Achillo Sensa		Achilles tendon support for soft tissue compression, made of three-dimensional flat-knitted fabric with integrated, anatomically shaped pads	13
50S3	Malleo Sprint		Active ankle brace with plastic frame and inelastic straps, stabilises and secures the ankle	14
50S9	Malleo Direxa Stirrup	Į.	Ankle brace with insertable cooling pads, stabilises the ankle	15
50S8	Malleo TriStep		Multifunction ankle brace according to three-stage treatment concept, stabilises and secures the ankle according to the treatment stage	16
50S1	Dyna Ankle		Dynamic ankle brace with stability shell and pronation position, stabilises the ankle in pronation and dorsiflexion	17
28F10	Heel relief orthosis		Heel relief orthosis from a ready-made kit, relieves the heel bone	18
50S23	Infinity Air Walker, low		Immobilisation orthosis with short socket and integrated pump, immobilises the foot/ankle region	19
50S19	Infinity Air Walker, high		Immobilisation orthosis with long socket and integrated pump, immobilises the foot/ankle region	20
50S14-1	Malleo Immobil Air Walker, low		Immobilisation orthosis with short socket and integrated pump, immobilises the foot/ankle region	21
50S12-1	Malleo Immobil Air Walker, high		Immobilisation orthosis with long socket and integrated pump, immobilises the foot/ankle region	22
50S20-1	Malleo Immobil night splint	M	Universal immobilisation orthosis with hook-and-loop closure/clip fastener system, positions the foot in slight dorsal extension	23



646F290=GB Anatomical wall chart "Foot/ankle"

Hallux Valgus ComforT

Reference number 509

Hallux valgus band with short strap, promotes muscular correction of toe positioning

Features and benefits

- Short, flat strap
 - Excellent wearer comfort, even in shoes
- · Padding made of temperature-regulating material
 - Good fit, temperature regulating

Indications

• Hallux valgus (malposition of the metatarsophalangeal joint of the big toe)

Modes of action

- Promotes the muscular correction of toe positioning
- Can relieve pain

Technical data

Article number	For size	Side
509=L-U	Universal	left (L)
509=R-U	Universal	right (R)



Information material

646F290=GB Anatomical wall chart "Foot/ankle"

Hallux Valgus Combo ComforT

Reference number 510

Hallux valgus band with long strap, promotes muscular correction of toe positioning

Features and benefits

- · Long, flat strap
 - Excellent wearer comfort, even in shoes
- Strap encompasses the ankle
 - Can be worn at night
- · Padding made of temperature-regulating material
 - Good fit, temperature regulating

Indications

• Hallux valgus (malposition of the metatarsophalangeal joint of the big toe)

Modes of action

- Promotes the muscular correction of toe positioning
- Can relieve pain

Article number	For size	Side
510=L-U	Universal	left (L)
510=R-U	Universal	right (R)



Information material

646F290=GB Anatomical wall chart "Foot/ankle"

Elastic ankle support

Reference number 502

Wraparound support with hook-and-loop closure, stabilises the ankle

Features and benefits

- Wraparound support with hook-andloop closure
- Individually adjustable
- Slim design
- Wearable in shoes and during simple activities (e.g. running)

Indications

- Irritation and swelling of the ankle
- Feeling of instability/ligament instability

Modes of action

- · Stabilises the ankle
- Can relieve pain



Article number	For size	Side	Colour	Ankle circumference
502=XS	XS	both sides	Beige	49-51 cm
502=S	S	both sides	Beige	51-53 cm
502=M	М	both sides	Beige	53-55 cm
502=L	L	both sides	Beige	55-57 cm
502=XL	XL	both sides	Beige	57-59 cm
502=XXL	XXL	both sides	Beige	59-61 cm



646F290=GB Anatomical wall chart "Foot/ankle"

Elastic ankle support

Reference number 504

Wraparound support with loop, stabilises the ankle

Features and benefits

- Wraparound support with loop
- Good stability, high level of wearer comfort
- Flexible material
- Individually adjustable compression
- Slim design
 - Wearable in shoes and during simple activities (e.g. running)

Indications

- Irritation and swelling of the ankle
- Feeling of instability/ligament instability

Modes of action

- Stabilises the ankle
- Can relieve pain



Article number	For size	Side	Colour	Ankle circumference
504=S	S	both sides	Beige	51-53 cm
504=M	М	both sides	Beige	53-55 cm
504=L	L	both sides	Beige	55-57 cm
504=XL	XL	both sides	Beige	57-59 cm
504=XXL	XXL	both sides	Beige	59-61 cm



Information material

646D544=EN Sensa line info	illiation for specialist
dealers	

646F290=GB Anatomical wall chart "Foot/ankle"

Malleo Sensa

Reference number 50S5

Ankle support made of three-dimensional flat-knitted fabric with targeted compression zones, stabilises the ankle

Features and benefits

- Three-dimensional flat-knitted fabric with targeted compression zones
 - Optimum anatomical fit and excellent wearer comfort
- · Open-mesh sections around the heel and instep
 - Very comfortable
- · Integrated, anatomically shaped pads
- Targeted micro-massage

Indications

- Irritation and swelling of the ankle
- Feeling of instability/ligament instability
- Joint effusion
- Tendomyopathy

Modes of action

- · Stabilises the ankle
- · Improves circulation
- Promotes the reduction of oedemas and haematomas with targeted compression
- · Can relieve pain



Article number	For size	Side	Colour	Ankle circumference
50S5=L-XS-1	XS	left (L)	Grey	17-19 cm
50S5=R-XS-1	XS	right (R)	Grey	17-19 cm
50S5=L-S-1	S	left (L)	Grey	19-21 cm
50S5=R-S-1	S	right (R)	Grey	19-21 cm
50S5=L-M-1	М	left (L)	Grey	21-23 cm
50S5=R-M-1	М	right (R)	Grey	21-23 cm
50S5=L-L-1	L	left (L)	Grey	23-25 cm
50S5=R-L-1	L	right (R)	Grey	23-25 cm
50S5=L-XL-1	XL	left (L)	Grey	25-27 cm
50S5=R-XL-1	XL	right (R)	Grey	25-27 cm
50S5=L-XXL-1	XXL	left (L)	Grey	27-29 cm
50S5=R-XXL-1	XXL	right (R)	Grey	27-29 cm
•				



646D544=EN	Sensa line information for specialist dealers
646F290=GB	Anatomical wall chart "Foot/ankle"

Achillo Sensa

Reference number 50S6

Achilles tendon support for soft tissue compression, made of three-dimensional flatknitted fabric with integrated, anatomically shaped pads

Features and benefits

- Three-dimensional flat-knitted fabric with targeted compression zones
 - Optimum anatomical fit and excellent wearer comfort
- Integrated, anatomically shaped pads
- Targeted micro-massage of the Achilles tendon

Indications

- Postoperative and posttraumatic irritation
- Achillodynia
- Achilles tendon tear (rupture)

Modes of action

- Provides relief for the Achilles tendon
- Improves circulation
- Activates muscular stabilisation
- Promotes the reduction of swelling and effusion



Article number	For size	Side	Colour	Ankle circumference
50S6=L-XS-1	XS	left (L)	Grey	17-19 cm
50S6=R-XS-1	XS	right (R)	Grey	17-19 cm
50S6=L-S-1	S	left (L)	Grey	19-21 cm
50S6=R-S-1	S	right (R)	Grey	19-21 cm
50S6=L-M-1	М	left (L)	Grey	21-23 cm
50S6=R-M-1	М	right (R)	Grey	21-23 cm
50S6=L-L-1	L	left (L)	Grey	23-25 cm
50S6=R-L-1	L	right (R)	Grey	23-25 cm
50S6=L-XL-1	XL	left (L)	Grey	25-27 cm
50S6=R-XL-1	XL	right (R)	Grey	25-27 cm



Information material

646D439=GB	Malleo Sprint information for specialis	
	dealers	
646E000_CD	Anatomical wall short "East/ankle"	

Malleo Sprint

Reference number 50S3

Active ankle brace with plastic frame and inelastic straps, stabilises and secures the ankle

Features and benefits

- · Combination of plastic frame and strap design
- High stability, prevents unwanted movements
- · Anatomical protrusion in the malleoli area
- Very comfortable
- Reduced thickness of the base material under the foot, comfortable padding
 - Prevents pressure points
- SpaceTex three-dimensional spacer fabric
 - Also comfortable to wear in shoes, pleasantly soft padding, breathable
- Donning aid and hook closure system
 - Easy to apply and remove

Indications

- Ankle sprain (distortion)
- Chronic instability
- Lateral ligament tear (rupture)
- Medial ligament tear (rupture)

Modes of action

- Stabilises and supports the ankle
- · Limits eversion/inversion



			_	
Article number	For size	Side	Colour	Heel circumference
50S3=XS-1	XS	both sides	Grey	25,5 - 28,0 cm
50S3=S-1	S	both sides	Grey	28,0 - 30,5 cm
50S3=M-1	М	both sides	Grey	30,5 - 33,0 cm
50S3=L-1	L	both sides	Grey	33,0 - 35,5 cm
50S3=XL-1	XL	both sides	Grey	35,5 - 38,0 cm



646F290=GB Anatomical wall chart "Foot/ankle"

Accessories

29S46 Gel pad set for Malleo Direxa Stirrup

Further information on accessories and spare parts is found in section 8.

Malleo Direxa Stirrup

Reference number 50S9

Ankle brace with insertable cooling pads, stabilises the ankle

Features and benefits

- Optional use of cooling elements or padding
- Cooling in the acute phase and high level of wearer comfort
- Circular hook-and-loop closures
 - Easy to apply and remove
- Slim shell design
 - Wearable with or without shoe

Indications

- Lateral ligament tear (rupture)
- Ankle sprain (distortion)
- Acute instability

Modes of action

- · Stabilises the ankle
- Limits eversion/inversion

Article number	Side	Shoe size
50S9	both sides	Universal



Information material

646A265=GB	Three phases, one orthosis
646D703=EN	Malleo TriStep information for patients
646F290-GB	Anatomical wall chart "Foot/ankle"

Malleo TriStep

Reference number 50S8

Multifunction ankle brace according to three-stage treatment concept, stabilises and secures the ankle according to the treatment stage

Features and benefits

- Three-phase fitting concept
 - Specific adaptation of stabilisation and support for mobilisation during the course of
- · Stabilising elements adapt to the individual anatomy
 - Custom fit and high level of wearer comfort
- Auto-adaptive foot shell
 - Limits supination as well as plantarflexion and provides stability,especially in critical phases such asduring sleep or in the acute phase
- - Components can be added or removed without the use of tools in a few steps

Indications

- · Ankle injuries
- · Acute and chronic capsular ligament instability
- Inflammatory joint diseases
- · Degenerative ankle disease
- · Rehabilitation after ankle surgery
- Collateral ligament tear (rupture)

Modes of action

- · Stabilises and supports the ankle, adapted to healing
- · Protects against inversion/eversion
- Can reduce recurrent injuries



Article number	For size	Shoe size
50S8=S	S	36-39
50S8=M	М	40-44
50S8=L	L	45-48



646A147=GB	Dyna Ankle information for practitioners
646D36	Dyna Ankle information for patients
646F290=GB	Anatomical wall chart "Foot/ankle"

Spare parts

29S1	hook-and-loop closure
	Strap piece
•	•••••

Further information on accessories and spare parts is found in section 8.

Dyna Ankle

Reference number 50S1

Dynamic ankle brace with stability shell and pronation position, stabilises the ankle in pronation and dorsiflexion

Features and benefits

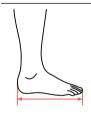
- Dorsomedially shaped stability shell with integrated pronation position
 - Initially serves as a prone support, can be worn in a shoe later
- Dynamic strap
 - Enables special active principle
- Exposed outer ankle
 - Immediate application after trauma, ice can be applied for cooling while the brace is being worn
- · Water-resistant
- Easy to clean

Indications

- Lateral ligament tear (rupture)
- Medial ligament tear (rupture)
- Ligament suture/reconstruction

Modes of action

- Stabilises the ankle in a pronation and dorsiflexion position
- · Adjustable to limit plantar flexion and supination in any position



Article number	Side	Shoe size
50S1=L35-37	left (L)	35 - 37
50S1=R35-37	right (R)	35 - 37
50S1=L37-39	left (L)	37 - 39
50S1=R37-39	right (R)	37 - 39
50S1=L39-41	left (L)	39 - 41
50S1=R39-41	right (R)	39 - 41
50S1=L41-44	left (L)	41 - 44
50S1=R41-44	right (R)	41 - 44



Information material

646A328=EN	Heel relief orthosis – information for doctors
646D1284=EN_HQ	Heel relief orthosis – product brief
646D145=GB	Information material
646F290=GB	Anatomical wall chart "Foot/ankle"

Heel relief orthosis

Reference number 28F10

Heel relief orthosis from a ready-made kit, relieves the heel bone

Features and benefits

- Ready-to-fit component kit
 - Complete orthosis can be assembled on custom basis
- · Heel container
- Can be adjusted as needed by heating and milling
- Step rubber
- Ensures comfort by dampening the heel strike
- Pressure build-up and plantar pads
 - Incremental load increase optimises healing
- · Longitudinal arch element
 - Allows customised support for the foot and relief of the calcaneus
- · Physiological rollover sole
 - Allows a nearly natural gait pattern
- · Sporty shoe design
 - Increases acceptance by patients
- · Just three sizes
 - Minimises inventory

Indications

- · Heel bone fractures, unilateral and bilateral
- · Lower ankle arthrodesis

Modes of action

- Relieves the calcaneus
- · Promotes early mobilisation
- · Prevents muscular atrophy
- Supports neuromuscular functions
- Supports thrombosis prophylaxis through activation of the muscle pump
- · Can shorten the period of incapacity for work



Article number	For size	Side	Shoe size
28F10=S	S	both sides	36 - 41
28F10=M	М	both sides	42 - 46
28F10=L	L	both sides	47 - 50



found in section 8.

Spare parts	
29S45	Night cover for Walker
29S192	Replacement liner for Infinity Air

646F290=GB Anatomical wall chart "Foot/ankle"

29539 Rain cover for Walker, low Further information on accessories and spare parts is

Walker, low

Infinity Air Walker, low

Reference number 50S23

Immobilisation orthosis with short socket and integrated pump, immobilises the foot/ ankle region

Features and benefits

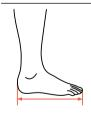
- Fully integrated air pump
- Tool-free adjustment provides the desired level of compression and stability
- · Anti-shock sole
 - Protects the joints and enhances wearer comfort
- · Closed frame construction
 - Offers sufficient functional stability
- Non-slip sole
- For safety when walking
- · Wide footbed
 - Offers room for swelling and bandages
- Toe protector
- Protects against frontal impacts
- Breathable structure
 - Permits air circulation to the liner and promotes patient comfort
- · Slatted socket design
 - Prevents pressure sores on the thigh

Indications

- · Distal fibula fracture
- Stable forefoot, metatarsal and/or ankle fractures
- · Exostosis treatment for hallux valgus
- · Soft tissue injury of the foot

Modes of action

- · Immobilises the foot/ankle area
- Promotes the reduction of oedemas and haematomas with targeted compression



Article number	For size	Side	Shoe size	— Height
50S23=S	S S	both sides	36 – 38	23.0 cm
50S23=M	 М	both sides	39 – 42	25,0 cm
50S23=L	L	both sides	43 – 46	26,0 cm
50S23=XL	XL	both sides	47+	30,0 cm



Information material

646F290=GB	Anatomical wall chart "Foot/ankle"

Enara narta

Further information on accessories and spare parts is found in section 8.

Infinity Air Walker, high

Reference number 50S19

Immobilisation orthosis with long socket and integrated pump, immobilises the foot/ankle region

Features and benefits

- Lightweight
- Comfortable to wear
- · Fully integrated air pump
 - Tool-free adjustment provides the desired level of compression and stability
- · Anti-shock sole
 - Protects the joints and enhances wearer comfort
- · Closed frame design
- Offers sufficient functional stability
- · Non-slip sole
 - For safety when walking
- · Toe protector
 - Protects against frontal impacts
- · Breathable structure
- Allows air to circulate to the liner and promotes patient comfort
- · Slatted socket design
- Prevents pressure sores on the thigh

Indications

- · Distal fibula fracture
- Stable forefoot, metatarsal and/or ankle fractures
- Ankle sprain (distortion)
- Soft tissue injury of the foot
- Achilles tendon tear (rupture)

Modes of action

- · Immobilises the foot/ankle area
- Promotes the reduction of oedemas and haematomas with targeted compression



Article number	For size	Side	Shoe size	Height
50S19=S	S	both sides	36 – 38	38,0 cm
50S19=M	М	both sides	39 – 42	42,0 cm
50S19=L	L	both sides	43 – 46	45,0 cm
50S19=XL	XL	both sides	47+	47,0 cm



646F290=GB	Anatomical wall chart "Foot/ankle"
Spare parts	
29S45	Night cover for Walker
29S39	Rain cover for Walker, low
29S143	Replacement liner for Malleo Immobil Air Walker, low

Further information on accessories and spare parts is found in section 8.

Malleo Immobil Air Walker, low

Reference number 50S14-1

Immobilisation orthosis with short socket and integrated pump, immobilises the foot/ankle region

Features and benefits

- Integrated pump
 - Adjustment of compression and stability to the desired level
- · Pleasantly soft padding
 - High wearer comfort
- Hook-and-loop closures
- Easy to adjust
- Rounded rollover sole
 - Ensures a physiological, harmonious gait pattern

Indications

- · Distal fibula fracture
- Stable forefoot, metatarsal and/or ankle fractures
- Exostosis treatment for hallux valgus
- Soft tissue injury of the foot

Modes of action

- Immobilises the foot/ankle area
- Promotes the reduction of oedemas and haematomas with targeted compression



Article number	For size	Side	Height	Shoe size	
50S14-1=S	S	both sides	27,0 cm	31 - 35	
50S14-1=M	М	both sides	27,0 cm	36 - 42	
50S14-1=L	L	both sides	27,5 cm	43 - 45	
50S14-1=XL	XL	both sides	27,5 cm	46 - 50	



Information material

646F290=GB	Anatomical wall chart "Foot/ankle"
Spare parts	
29S35	Heel wedges in 15°/30° for Walker, high
29S47	Heel wedges for Walker, high
29S45	Night cover for Walker
29S38	Rain cover for Walker, high
29S142	Replacement liner for Malleo Immobil Air Walker, high

Further information on accessories and spare parts is found in section 8.

Malleo Immobil Air Walker, high

Reference number 50S12-1

Immobilisation orthosis with long socket and integrated pump, immobilises the foot/ankle region

Features and benefits

- Integrated pump
 - Adjustment of compression and stability to the desired level
- · Pleasantly soft padding
 - High wearer comfort
- Hook-and-loop closures
 - Easy to adjust
- Rounded rollover sole
- Ensures a physiological, harmonious gait pattern

Indications

- · Distal fibula fracture
- Stable forefoot, metatarsal and/or ankle fractures
- Ankle sprain (distortion)
- Soft tissue injury of the foot
- Achilles tendon tear (rupture)

Modes of action

- · Immobilises the foot/ankle area
- Promotes the reduction of oedemas and haematomas with targeted compression



Article number	For size	Height	Shoe size
50S12-1=S	_ s	38,0 cm	31 - 35
50S12-1=M	М	42,0 cm	36 - 42
50S12-1=L	L	42,5 cm	43 - 45
50S12-1=XL	XL	42,5 cm	46 - 50



646F290=GB Anatomical wall chart "Foot/ankle"

Malleo Immobil night splint

Reference number 50S20-1

Universal immobilisation orthosis with hook-and-loop closure/clip fastener system, positions the foot in slight dorsal extension

Features and benefits

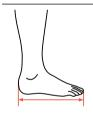
- Hook-and-loop closure/clip fastener system
 - Easy to adapt
- · Low weight
- High wearer comfort
- Washable pads and straps
 - Easy to care for and highly hygienic

Indications

- Tendon extensions in the calf musculature
- Functional contracted talipes equinus
- Inflammation of the plantar tendon (plantar fasciitis)
- Tendinopathy
- Irritation of the Achilles tendon

Modes of action

- Positions the foot in slight dorsiflexion
- · Prevents plantar flexion



Article number	For size	Side	Shoe size
50S20-1=S	S	both sides	Up to 37
50S20-1=M	М	both sides	38-42
50S20-1=L	L	both sides	From 43





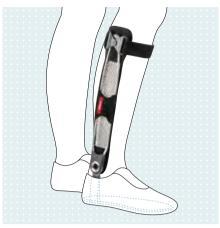
Knee



Knee

Product overview

Ref. number	Product name	Image	Short description	Page
50K4	Agilium Freestep Classic		Knee brace for osteoarthritis that counteracts the forces of varus/valgus malposition	27
50K4-1	Agilium Freestep 2.0		Knee OA brace for relieving the affected knee compartment; counteracts the forces of varus/ valgus malposition.	28
50K324	Agilium Reactive		Knee brace with the conventional three-point principle to treat medial or lateral osteoarthritis of the knee	29
50K6	Agilium Patella		Knee brace for the treatment of retropatellar osteoarthritis, dynamically realigns the patella at the relevant flexion angle	30
50K90	Agilium Softfit		Knee brace with fabric base body for treating patients with osteoarthritis of the knee in the medial and lateral compartments	31
8360	Genu Carezza Patella Stabilizer		Patellar tendon support with adjustable strap system, stabilises the patella and reduces patellar lateralisation as well as pressure on the patella	32
8320N	Patella Pro		Patellar re-alignment brace, dynamically guides the patella in all relevant flexion angles	33
50K15	Genu Sensa		Knee support made of three-dimensional flat-knitted fabric, relieves the knee and continuously optimises soft tissue compression	34
8356	Genu Direxa		Knee stabilisation brace with narrow aluminium splints and polycentric joints, improves neuromuscular function	35
8353	Genu Direxa, open		Open knee stabilisation brace with narrow aluminium splints and polycentric joints, improves neuromuscular function	36
8359	Genu Direxa Stable		Knee stabilisation brace with wide aluminium splints and adjustable polycentric joints for incremental extension and flexion limitation, improves neuromuscular function	37
8368	Genu Direxa Stable, open		Open knee stabilisation brace with wide aluminium splints and adjustable polycentric joints for incremental extension and flexion limitation, improves neuromuscular function	38
50K13	Genu Arexa		Knee stabilisation brace with close-fitting frame and anatomically mouldable plastic shells, guides and stabilises the knee joint in all planes with the option of movement limitation	39
50K30	Xeleton		Knee stabilisation brace with close-fitting frame and robust functional elements, guides and stabilises the knee joint in all planes with the option of movement limitation	40
8060	Genu Immobil 0°		Knee brace with lateral and medial side element featuring variable attachment, immobilises the knee joint at a flexion angle of 0°	42
8065	Genu Immobil Vario		ROM knee brace with aluminium splints for immobilisation and gradual buildup of movement with flexion and extension limits at various degrees	43
8066	Genu Immobil Vario T	The state of the s	ROM knee brace with length-adjustable aluminium splints for immobilisation and gradual buildup of movement with flexion and extension limits at various degrees	44



Information material			
646D1373=EN_INT	Agilium line information for practitioners		
646D1155=EN	Osteoarthritis of the knee patient guide		
646D1229=EN_HQ	Clinically proven advantages - Agilium line		
646D1026=EN	Study on the use of ankle-foot orthoses for osteoarthritis		

Spare parts

29K309	Mesh fabric for Agilium Freestep Classic
29K310	Customisable strap for Agilium Freestep Classic
29K311	Strap pad for Agilium Freestep Classic
29K312	Spare set of screws for Agilium Freestep Classic

Accessories

50T1	Agilium Freestep Classic FIT KIT	
3011	Agillulli Freeslep Classic FTI KTI	

Further information on accessories and spare parts is found in section 8.

Agilium Freestep Classic

Reference number 50K4

Knee brace for osteoarthritis that counteracts the forces of varus/valgus malposition

Features and benefits

- Lightweight
 - High wearer comfort
- Slim design
 - Inconspicuous under clothing
- Trimable sole
- Straightforward adaptation
- Comfortable to wear in a shoe
 - Easy to handle, no slipping on the leg

Indications

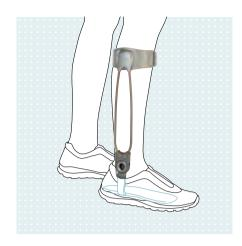
• Unicompartmental osteoarthritis of the knee (medial or lateral)

Modes of action

- Reduces the forces that develop in the knee joint by limiting eversion of the foot in the ankle joint
- · Can increase mobility
- Can relieve pain



Article number	Side	Outer joint height	Shoe size	Orthosis version
50K4=L36-39	left (L)	68 mm	36-39	Lateral orthosis
50K4=L36-39-LG	left (L)	68 mm	36-39	Medial orthosis
50K4=R36-39	right (R)	68 mm	36-39	Lateral orthosis
50K4=R36-39-LG	right (R)	68 mm	36-39	Medial orthosis
50K4=L39-42	left (L)	78 mm	39-42	Lateral orthosis
50K4=L39-42-LG	left (L)	78 mm	39-42	Medial orthosis
50K4=R39-42	right (R)	78 mm	39-42	Lateral orthosis
50K4=R39-42-LG	right (R)	78 mm	39-42	Medial orthosis
50K4=L42-45	left (L)	88 mm	42-45	Lateral orthosis
50K4=L42-45-LG	left (L)	88 mm	42-45	Medial orthosis
50K4=R42-45	right (R)	88 mm	42-45	Lateral orthosis
50K4=R42-45-LG	right (R)	88 mm	42-45	Medial orthosis
50K4=L45-48	left (L)	98 mm	45-48	Lateral orthosis
50K4=L45-48-LG	left (L)	98 mm	45-48	Medial orthosis
50K4=R45-48	right (R)	98 mm	45-48	Lateral orthosis
50K4=R45-48-LG	right (R)	98 mm	45-48	Medial orthosis



646D1373=EN_INT	Agilium line information for practitioners
646D1229=EN_HQ	Clinically proven advantages - Agilium line
646D1155=EN	Osteoarthritis of the knee patient guide
646F106=GB	Anatomical wall chart "The knee"

Spare parts

29K269	Spare set of screws for Agilium Freestep 2.0
29K270	Spare set of pads Agilium Freestep 2.0
	•••••

Accessories

50T2	Agilium Freestep 2.0 FIT KIT

Further information on accessories and spare parts is found in section 8.

Agilium Freestep 2.0

Reference number 50K4-1

Knee OA brace for relieving the affected knee compartment; counteracts the forces of varus/valgus malposition.

Features and benefits

- · Auto-adaptive calf band
 - Improves firm fit
- · Low weight
 - High wearer comfort
- · Slim design
- Inconspicuous under clothing
- Can be worn like a shoe
- Easy to handle, no slipping on the leg

Indications

- Defects or deformation of the limbs
- Preoperative: to check the indication for a valgising corrective osteotomy for varus osteoarthritis of the knee (brace test)
- Postoperative: after procedures in the cartilage structure and meniscus surgery requiring unilateral relief

Modes of action

- for the lateral orthosis medial osteoarthritis of the knee
- Reduces eversion of the foot in the lower ankle joint in patients with medial osteoarthritis of the knee
- Reduces the varising moment (medial osteoarthritis of the knee)
- for the medial orthosis lateral osteoarthritis of the knee
- Reduces inversion of the foot in the lower ankle joint in patients with lateral osteoarthritis of the knee
- Reduces the valgising moment (lateral osteoarthritis of the knee)
- Relieves the lateral compartment in patients with lateral osteoarthritis of the knee



Article number	For size	Side	Outer joint height	Orthosis version
50K4=L-S-1	S	left (L)	68 mm	Lateral orthosis
50K4=L-S-1-LG	S	left (L)	68 mm	Medial orthosis
50K4=R-S-1	S	right (R)	68 mm	Lateral orthosis
50K4=R-S-1-LG	S	right (R)	68 mm	Medial orthosis
50K4=L-M-1	М	left (L)	78 mm	Lateral orthosis
50K4=L-M-1-LG	М	left (L)	78 mm	Medial orthosis
50K4=R-M-1	М	right (R)	78 mm	Lateral orthosis
50K4=R-M-1-LG	М	right (R)	78 mm	Medial orthosis
50K4=L-L-1	L	left (L)	88 mm	Lateral orthosis
50K4=L-L-1-LG	L	left (L)	88 mm	Medial orthosis
50K4=R-L-1	L	right (R)	88 mm	Lateral orthosis
50K4=R-L-1-LG	L	right (R)	88 mm	Medial orthosis
50K4=L-XL-1	XL	left (L)	98 mm	Lateral orthosis
50K4=L-XL-1-LG	XL	left (L)	98 mm	Medial orthosis
50K4=R-XL-1	XL	right (R)	98 mm	Lateral orthosis
50K4=R-XL-1-LG	XL	right (R)	98 mm	Medial orthosis



646D1373=EN_INT	Agilium line information for practitioners
646D1229=EN_HQ	Clinically proven advantages - Agilium line
646D1155=EN	Osteoarthritis of the knee patient guide
646F106=GB	Anatomical wall chart "The knee"

Spare parts

29K317	Strap- and padding set Agilium Reactive		
29K316	Pad and tibia pad for Agilium Reactive		

Further information on accessories and spare parts is found in section 8.

Agilium Reactive

Reference number 50K324

Knee brace with the conventional three-point principle to treat medial or lateral osteoar-thritis of the knee

Features and benefits

- Universal size and autoadaptive elements
 - Easy treatment
- Low weight and BOA closure in the calf area
 - High wearer comfort
- · Knee-influencing effect
- Pain-reducing effect

Indications

• Osteoarthritis of the knee in the medial or lateral compartment

Modes of action

- Relieves the medial or lateral knee compartment
- Reduces the varus or valgus moment
- Improves mobility
- Can relieve pain



Article number	For size	Side	Colour	Lower leg circumference A	Thigh circumfer- ence B
50K324=L-1	Universal	left (L)	Grey	30 - 60 cm	39 - 80 cm
50K324=R-1	Universal	right (R)	Grey	30 - 60 cm	39 - 80 cm



	
646D1373=EN_INT	Agilium line information for practitioners
646D1229=EN_HQ	Clinically proven advantages - Agilium line
646D1155=EN	Osteoarthritis of the knee patient guide
646F106=GB	Anatomical wall chart "The knee"

Spare parts 29K129 Sports cover for Patella Pro

Further information on accessories and spare parts is found in section 8.

Agilium Patella

Reference number 50K6

Knee brace for the treatment of retropatellar osteoarthritis, dynamically realigns the patella at the relevant flexion angle

Features and benefits

- · Padded patella support
 - Very comfortable even for users with a sensitive patella
- Dynamic patellar realignment
 - Precise patellar tracking at all relevant flexion angles
- · Hook-and-loop and ratchet settings
- Can be adjusted to each individual patient's requirements
- · Close-fitting, inconspicuous and lightweight design
- Easy to wear under clothing, highly suited to everyday use
- · Quick-release closures and donning aids
 - Easy to apply and remove
- Breathable textile material with unique Vector-Grip effect
 - High level of wearer comfort without slippage
- Initial adaptation in a few steps
 - Can be adapted to the patient quickly and easily

Indications

• Joint wear behind the patella (retropatellar osteoarthritis)

Modes of action

- Dynamically realigns the patella at the relevant flexion angle
- Reduces patellar lateralisation
- Relieves pressure on the patella
- · Relieves the knee joint and activates musculature
- Improves proprioception
- · Supports sensorimotor function
- · Improves circulation
- Promotes the reduction of oedemas and haematomas
- Can relieve pain



Article number	For size	Side	Lower leg circumference A	Thigh circumfer- ence B
50K6=L-XS-1	XS	left (L)	32- 35 cm	40 - 44 cm
50K6=R-XS-1	XS	right (R)	32 - 35 cm	40 - 44 cm
50K6=L-S-1	S	left (L)	35 - 38 cm	44 - 48 cm
50K6=R-S-1	S	right (R)	35 - 38 cm	44 - 48 cm
50K6=L-M-1	М	left (L)	38 - 41 cm	48 - 52 cm
50K6=R-M-1	М	right (R)	38 - 41 cm	48 - 52 cm
50K6=L-L-1	L	left (L)	41 - 44 cm	52 - 56 cm
50K6=R-L-1	L	right (R)	41 - 44 cm	52 - 56 cm
50K6=L-XL-1	XL	left (L)	44 - 48 m	56 - 61 cm
50K6=R-XL-1	XL	right (R)	44 - 48 cm	56 - 61 cm
50K6=L-XXL-1	XXL	left (L)	48 - 52 cm	61 - 65 cm
50K6=R-XXL-1	XXL	right (R)	48 - 52 cm	61 - 65 cm



646D1373=EN_INT	Agilium line information for practitioners
646D1303=EN_HQ	Agilium Softfit product brief
646D1155=EN	Osteoarthritis of the knee patient guide
646F106=GB	Anatomical wall chart "The knee"

Agilium Softfit

Reference number 50K90

Knee brace with fabric base body for treating patients with osteoarthritis of the knee in the medial and lateral compartments

Features and benefits

- Innovative combination of materials with vector grip effect
 - High level of wearer comfort without slipping
- Has an influencing effect on the knee
- Pain-reducing effect
- Initial adaptation requires just a few steps
- Straightforward and fast to adjust for the patient

Indications

• Osteoarthritis of the knee in the medial or lateral compartment

Modes of action

- Relieves the medial or lateral knee compartment
- · Reduces the varus or valgus moment
- · Improves mobility
- Can relieve pain



Article number	For size	Side	Lower leg circumference A	Thigh circumference B
50K90=L-S	S	left (L)	35-38 cm	44-48 cm
50K90=R-S	S	right (R)	35-38 cm	44-48 cm
50K90=L-M	М	left (L)	38-41 cm	48-52 cm
50K90=R-M	М	right (R)	38-41 cm	48-52 cm
50K90=L-L	L	left (L)	41-44 cm	52-56 cm
50K90=R-L	L	right (R)	41-44 cm	52-56 cm
50K90=L-XL	XL	left (L)	44-48 cm	56-61 cm
50K90=R-XL	XL	right (R)	44-48 cm	56-61 cm
50K90=L-XXL	XXL	left (L)	48-51 cm	61-67 cm
50K90=R-XXL	XXL	right (R)	48-51 cm	61-67 cm



Information material

646F106=GB Anatomical wall chart "The knee"

Genu Carezza Patella Stabilizer

Reference number 8360

Patellar tendon support with adjustable strap system, stabilises the patella and reduces patellar lateralisation as well as pressure on the patella

Features and benefits

- Innovative TriTech material
 - High level of wearer comfort without slipping
- C-shaped pad is adjusted with two X-shaped straps
 - Optimised patellar stability
- Slim patellar tendon support
- Very good for wearing under clothing and especially well-suited for everyday use

Indications

- · Patellofemoral pain syndrome
 - Chondromalacia patellae
 - Chondropathy patellae
 - Joint wear behind the patella (retropatellar osteoarthritis)
- · Patellofemoral maltracking
- Patella dislocation/subluxation
- Follow-up treatment after lateral release operation

Modes of action

- Stabilises the patella
- Reduces patellar lateralisation in trochlear dysplasia
- Relieves pressure on the patella
- · Can relieve pain



Article number	For size	Side	Circumference A	Circumference B
8360=XXS-7	XXS	both sides	29 - 32 cm	36 - 40 cm
8360=XS-7	XS	both sides	32 - 35 cm	40 - 44 cm
8360=S-7	S	both sides	35 - 38 cm	44 - 48 cm
8360=M-7	М	both sides	38 - 41 cm	48 - 52 cm
8360=L-7	L	both sides	41 - 44 cm	52 - 56 cm
8360=XL-7	XL	both sides	44 - 48 cm	56 - 61 cm
8360=XXL-7	XXL	both sides	48 - 51 cm	61 - 67 cm



Accessories

29K129

646D1237=EN_HQ	Patella Pro – information for specialist dealers
646D1239=EN_HQ	Clinically proven advantages - Patella Pro
646D1238=EN_HQ	Patella Pro information for patients
646F106=GB	Anatomical wall chart "The knee"
Spare parts	
29K283	Patella support
29K284	Strap set for Patella Pro

Further information on accessories and spare parts is found in section 8.

Sports cover for Patella Pro

Patella Pro

Reference number 8320N

Patellar re-alignment brace, dynamically guides the patella in all relevant flexion angles

Features and benefits

- Proven dynamic patella re-alignment
- Precise patellar tracking in flexion and extension
- Finely varied ratchet adjustment of the patella support
 - Can be individually adjusted to the patient in a few easy steps
- Auto-adaptive padded patella support
- Comfortable, customised position on the patella and correct patellar tracking
- · Auto-adaptive medial and lateral bar
 - Excellent adaptation to leg shape
- Slim, lightweight design combined with a breathable, unique fabric
- Fits firmly and is easy to wear under clothing

Indications

- · Patellofemoral pain syndrome
 - Chondromalacia patellae
 - Chondropathy patellae
 - Joint wear behind the patella (retropatellar osteoarthritis)
- · Patellofemoral maltracking
- Joint wear behind the patella (retropatellar osteoarthritis)
- Chondromalacia patellae
- · Chondropathy patellae
- Patella dislocation/subluxation
- Patellar tendon injury (lesion)
- Anterior knee pain after knee surgery, (e.g. total knee replacement, lateral release knee surgery)

Modes of action

- Dynamically realigns the patella at the relevant flexion angle
- · Reduces patellar lateralisation
- Relieves pressure on the patella
- · Relieves the knee joint and activates musculature
- Improves proprioception
- Supports sensorimotor function
- Promotes the reduction of oedemas and haematomas
- · Can relieve pain



Article number	For size	Side	Lower leg circumference A	Thigh circumference B
8320N=L-XXS	XXS	left (L)	29 - 32 cm	36 - 40 cm
8320N=R-XXS	XXS	right (R)	29 - 32 cm	36 - 40 cm
8320N=L-XS	XS	left (L)	32 - 35 cm	40 - 44 cm
8320N=R-XS	XS	right (R)	32 - 35 cm	40 - 44 cm
8320N=L-S	S	left (L)	35 - 38 cm	44 - 48 cm
8320N=R-S	S	right (R)	35 - 38 cm	44 - 48 cm
8320N=L-M	М	left (L)	38 - 41 cm	48 - 52 cm
8320N=R-M	М	right (R)	38 - 41 cm	48 - 52 cm
8320N=L-L	L	left (L)	41 - 44 cm	52 - 56 cm
8320N=R-L	L	right (R)	41 - 44 cm	52 - 56 cm
8320N=L-XL	XL	left (L)	44 - 48 cm	56 - 61 cm
8320N=R-XL	XL	right (R)	44 - 48 cm	56 - 61 cm
8320N=L-XXL	XXL	left (L)	48 - 52 cm	61 - 65 cm
8320N=R-XXL	XXL	right (R)	48 - 52 cm	61 - 65 cm
•				·· ······



646D544=EN Sensa line information for specialist dealers

646F106=GB Anatomical wall chart "The knee"

Genu Sensa

Reference number 50K15

Knee support made of three-dimensional flat-knitted fabric, relieves the knee and continuously optimises soft tissue compression

Features and benefits

- Three-dimensional flat-knitted fabric with targeted compression zones
 - Optimum anatomical fit and excellent wearer comfort
- Patented open mesh structure in the hollow of the knee
 - Particularly soft and elastic
- · Lateral and medial coil spring
 - Slight stabilising effect for the knee
- · Integrated, anatomically shaped pad
 - Targeted micro-massage

Indications

- Knee pain without or with mild ligament laxity
 - Irritation and swelling of the knee joint
- Tendomyopathy
- Insertion tendinitis
- Knee pain caused by strain
- Soft tissue irritation following injuries/operations
- Joint wear in the knee joint (osteoarthritis of the knee)

Modes of action

- · Continuously optimises soft tissue compression
- · Activates muscular stabilisation
- Improves proprioception
- Supports sensorimotor function
- Promotes the reduction of oedemas and haematomas
- Relieves and guides the patella
- · Can relieve pain



Article number	For size	Colour	Lower leg circumfer- ence A	Thigh circumference B
50K15=XXS-1	XXS	Grey	25 - 28 cm	35 - 38 cm
50K15=XS-1	XS	Grey	28 - 31 cm	38 - 41 cm
50K15=S-1	S	Grey	31 - 34 cm	41 - 44 cm
50K15=M-1	М	Grey	34 - 37 cm	44 - 47 cm
50K15=L-1	L	Grey	37 - 40 cm	47 - 50 cm
50K15=XL-1	XL	Grey	40 - 43 cm	50 - 53 cm
50K15=XXL-1	XXL	Grey	43 - 46 cm	53 - 56 cm
50K15=V-M-1	М	Grey	34 - 37 cm	44 - 47 cm
50K15=V-L-1	L	Grey	37 - 40 cm	47 - 50 cm
50K15=V-XL-1	XL	Grey	40 - 43 cm	50 - 53 cm
50K15=V-XXL-1	XXL	Grey	43 - 46 cm	53 - 56 cm



646F106=GB Anatomical wall chart "The knee"

Genu Direxa

Reference number 8356

Knee stabilisation brace with narrow aluminium splints and polycentric joints, improves neuromuscular function

Features and benefits

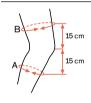
- Narrow aluminium splints and polycentric joints
 - Moderate stability of the knee without limitation of movement
- Innovative TriTech material
 - High level of wearer comfort, secure fit
- Two elastic straps for optional use
 - Optimum fit for any leg shape

Indications

- Knee pain with mild ligament laxity
- Posttraumatic and postoperative ligament laxity and/or feeling of instability
- Osteoarthritis of the knee with initial to moderate degenerative ligament instability and/or slight to moderate feeling of instability
- Rheumatoid arthritis

Modes of action

- Improves neuromuscular function with targeted compression
- Relieves and stabilises the knee joint
- Improves proprioception
- Supports sensorimotor function
- Promotes the reduction of oedemas and haematomas
- · Can relieve pain



Article number	For size	Side	Lower leg circumference A	Thigh circumference B
8356=XXS-7	XXS	both sides	29 - 32 cm	36 - 40 cm
8356=XS-7	XS	both sides	32 - 35 cm	40 - 44 cm
8356=S-7	S	both sides	35 - 38 cm	44 - 48 cm
8356=M-7	М	both sides	38 - 41 cm	48 - 52 cm
8356=L-7	L	both sides	41 - 44 cm	52 - 56 cm
8356=XL-7	XL	both sides	44 - 48 cm	56 - 61 cm
8356=XXL-7	XXL	both sides	48 - 51 cm	61 - 67 cm



646F106=GB Anatomical wall chart "The knee"

Genu Direxa, open

Reference number 8353

Open knee stabilisation brace with narrow aluminium splints and polycentric joints, improves neuromuscular function

Features and benefits

- · Open design
- Easy to apply and remove
- Narrow aluminium splints and polycentric joints
 - Moderate stability of the knee without limitation of movement
- · Innovative TriTech material
- High level of wearer comfort, secure fit
- Two elastic straps for optional use
 - Optimum fit for any leg shape

Indications

- · Knee pain with mild ligament laxity
- Posttraumatic and postoperative ligament laxity and/or feeling of instability
- Osteoarthritis of the knee with initial to moderate degenerative ligament instability and/or slight to moderate feeling of instability
- Rheumatoid arthritis

Modes of action

- Improves neuromuscular function with targeted compression
- Relieves and stabilises the knee joint
- Improves proprioception
- · Supports sensorimotor function
- · Promotes the reduction of oedemas and haematomas
- Can relieve pain



Article number	For size	Side	Lower leg circumference A	Thigh circumference B
8353=XXS-7	XXS	both sides	29 - 32 cm	36 - 40 cm
8353=XS-7	XS	both sides	32 - 35 cm	40 - 44 cm
8353=S-7	S	both sides	35 - 38 cm	44 - 48 cm
8353=M-7	М	both sides	38 - 41 cm	48 - 52 cm
8353=L-7	L	both sides	41 - 44 cm	52 - 56 cm
8353=XL-7	XL	both sides	44 -48 cm	56 - 61 cm
8353=XXL-7	XXL	both sides	48 - 51 cm	61 - 67 cm
•••••				· ·······



646F106=GB Anatomical wall chart "The knee"

Genu Direxa Stable

Reference number 8359

Knee stabilisation brace with wide aluminium splints and adjustable polycentric joints for incremental extension and flexion limitation, improves neuromuscular function

Features and benefits

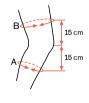
- Wide aluminium splints and polycentric joints
 - Moderate stability of the knee with movement limitation in extension and flexion
- Click-2-Go system
 - Extension and flexion limits easy to adjust without tools
- · Innovative TriTech material
- High level of wearer comfort, secure fit
- Four inelastic, circular, circumferential straps
 - Optimum fit and stronger support
- · Concealed joint bars
- Suitable for contact sports

Indications

- · Knee pain with severe or complex ligament laxity
- Cruciate ligament tear (rupture)/reconstruction (ACL and/or PCL)
- Post-traumatic and postoperative instability
- Collateral ligament injury
- Joint wear in the knee joint (osteoarthritis of the knee)
- Rheumatoid arthritis

Modes of action

- · Improves neuromuscular function with targeted compression
- · Relieves, stabilises and supports the knee joint
- Prevents hyperextension of the knee joint
- Adjustable to limit the range of motion in extension and flexion (ROM): flexion: 0°/10°/20°/30°/45°/60°/75°/90° extension: 0°/10°/20°/30°/45°
- Improves proprioception
- Supports sensorimotor function
- · Promotes the reduction of oedemas and haematomas
- · Can relieve pain



Article number	For size	Side	Lower leg circumference A	Thigh circumference B	
8359=XXS-7	XXS	both sides	29 - 32 cm	36 - 40 cm	
8359=XS-7	XS	both sides	32 - 35 cm	40 - 44 cm	
8359=S-7	S	both sides	35 - 38 cm	44 - 48 cm	
8359=M-7	М	both sides	38 - 41 cm	48 - 52 cm	
8359=L-7	L	both sides	41 - 44 cm	52 - 56 cm	
8359=XL-7	XL	both sides	44 - 48 cm	56 - 61 cm	
8359=XXL-7	XXL	both sides	48 - 51 cm	61 - 67 cm	



646F106=GB Anatomical wall chart "The knee"

Genu Direxa Stable, open

Reference number 8368

Open knee stabilisation brace with wide aluminium splints and adjustable polycentric joints for incremental extension and flexion limitation, improves neuromuscular function

Features and benefits

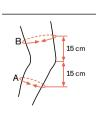
- · Open design
 - Easy to apply and remove
- Wide aluminium splints and polycentric joints
 - Moderate stability of the knee with movement limitation in extension and flexion
- · Click-2-Go system
- Extension and flexion limits easy to adjust without tools
- Innovative TriTech material
- High level of wearer comfort, secure fit
- · Four inelastic, circular, circumferential straps
 - Optimum fit and stronger support
- · Concealed joint bars
 - Suitable for contact sports

Indications

- · Knee pain with severe or complex ligament laxity
- Cruciate ligament tear (rupture)/reconstruction (ACL and/or PCL)
- Post-traumatic and postoperative instability
- Collateral ligament injury
- Joint wear in the knee joint (osteoarthritis of the knee)
- Rheumatoid arthritis

Modes of action

- · Improves neuromuscular function with targeted compression
- · Relieves and stabilises the knee joint
- Prevents hyperextension of the knee joint
- Adjustable to limit the range of motion in extension and flexion (ROM): flexion: $0^{\circ}/10^{\circ}/20^{\circ}/30^{\circ}/45^{\circ}/60^{\circ}/75^{\circ}/90^{\circ}$ extension: $0^{\circ}/10^{\circ}/20^{\circ}/30^{\circ}/45^{\circ}$
- Improves proprioception
- Supports sensorimotor function
- · Promotes the reduction of oedemas and haematomas
- · Can relieve pain



Article number	For size	Side	Lower leg circumference A	Thigh circumference B
8368=XXS-7	XXS	both sides	29 - 32 cm	26 - 40 cm
8368=XS-7	XS	both sides	32 - 35 cm	40 - 44 cm
8368=S-7	S	both sides	35 - 38 cm	44 - 48 cm
8368=M-7	М	both sides	38 - 41 cm	48 - 52 cm
8368=L-7	L	both sides	41 - 44 cm	52 - 56 cm
8368=XL-7	XL	both sides	44 - 48 cm	56 - 61 cm
8368=XXL-7	XXL	both sides	48 - 51 cm	61 - 67 cm
•		•	•••••	·· ······



29K110

milorination materi	4.
646D1330=EN_HQ	Genu Arexa product brief
646D1328=EN_HQ	Genu Arexa information for physicians
646D1329=EN_HQ	Genu Arexa information for patients
646F514=EN_HQ	Genu Move exercise programme
646F106=GB	Anatomical wall chart "The knee"
Spare parts	

Further information on accessories and spare parts is found in section 8.

Service set for Genu Arexa

Genu Arexa

Reference number 50K13

Knee stabilisation brace with close-fitting frame and anatomically mouldable plastic shells, guides and stabilises the knee joint in all planes with the option of movement limitation

Features and benefits

- · Click-2-Go System
 - Extension and flexion limits easy to adjust without tools
- Auto-adaptive plastic shells
 - Excellent adaptation to leg shape
- Anatomically shaped shin pad can be adjusted in height if needed (e.g. after surgery)
- Secure relief for the sensitive tibia region
- · Close-fitting frame made of highstrength aluminium alloy
- Highest stability and torsional stiffness for everyday activities
- · Applied from the front
 - Easy, pain-free application and removal even if movement is impaired
- Pre-adjusted straps and padding ("ready to fit")
 - Can be adapted to the patient quickly and easily

Indications

- · Knee pain with severe or complex ligament laxity
- Cruciate ligament tear (rupture)/reconstruction (ACL and/or PCL)
- Post-traumatic and postoperative instability
- Collateral ligament injury
- Joint wear in the knee joint (osteoarthritis of the knee)
- Rheumatoid arthritis

Modes of action

- Guides and stabilises the knee joint in all planes
- · Limits anterior and posterior drawer sign
- · Reduces collateral instability
- Adjustable to limit the range of motion in extension and flexion (ROM): flexion: 0°/10°/20°/30°/45°/60°/75°/90° extension: 0°/10°/20°/30°/45°
- · Prevents hyperextension of the knee joint



Article number	For size	Side	Knee circumference A	Thigh circumference B
50K13=L-S	S	left (L)	32 - 37 cm	39 - 46 cm
50K13=R-S	S	right (R)	32 - 37 cm	39 - 46 cm
50K13=L-M	М	left (L)	37 - 41 cm	46 - 53 cm
50K13=R-M	М	right (R)	37 - 41 cm	46 - 53 cm
50K13=L-L	L	left (L)	41 - 46 cm	53 - 61 cm
50K13=R-L	L	right (R)	41 - 46 cm	53 - 61 cm
50K13=L-XL	XL	left (L)	46 - 50 cm	61 - 69 cm
50K13=R-XL	XL	right (R)	46 - 50 cm	61 - 69 cm
50K13=L-XXL	XXL	left (L)	50 - 56 cm	69 - 79 cm
50K13=R-XXL	XXL	right (R)	50 - 56 cm	69 - 79 cm
			• • • • • • • • • • • • • • • • • • • •	•••••



646F106=GB	Anatomical wall chart "The knee"	
Spare parts		
29K182	Service set for Xeleton	
29K191	Service set for Xeleton for CI instabilities	
29K192	Service set for Xeleton for PCL instabilities	
29K193	Undergarment for Xeleton	
29K194	Cover for Xeleton	

Further information on accessories and spare parts is found in section 8.

Xeleton

Reference number 50K30

Knee stabilisation brace with close-fitting frame and robust functional elements, guides and stabilises the knee joint in all planes with the option of movement limitation

Features and benefits

- · Click-2-go system
 - Extension and flexion limits easy to adjust without tools
- · Independently movable calf strap
 - Secure fit
- Anatomically shaped shin pad
- Secure relief for the sensitive tibia region
- Close-fitting frame made of a highstrength aluminium alloy with robust functional
 - High stability and torsional stiffness in everyday use and sports
- Standard and long versions available
- Excellent fit

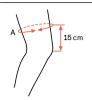
Indications

- · Knee pain with severe or complex ligament laxity
 - Cruciate ligament tear (rupture)/reconstruction (ACL and/or PCL)
 - Post-traumatic and postoperative instability
 - Collateral ligament injury
 - Joint wear in the knee joint (osteoarthritis of the knee)
 - Rheumatoid arthritis

Modes of action

- Guides and stabilises the knee joint in all planes
- Limits anterior and posterior drawer sign
- · Reduces collateral instability
- Adjustable to limit the range of motion in extension and flexion (ROM): flexion: 0°/10°/20°/30°/45°/60°/75°/90° extension: 0°/10°/20°/30°/45°
- Prevents hyperextension of the knee joint

Knee



Article number	For size	Side	Body height	Transfemoral circumference A	Orthosis version
50K30=L-XS-7-1	XS	left (L)	> 1,83 m	33 – 39 cm	long
50K30=R-XS-7-1	XS	right (R)	> 1,83 m	33 – 39 cm	long
50K30=L-XS-7-2	XS	left (L)	< 1,83 m	33 – 39 cm	short
50K30=R-XS-7-2	XS	right (R)	< 1,83 m	33 – 39 cm	short
50K30=L-S-7-1	S	left (L)	> 1,83 m	39 – 47 cm	long
50K30=R-S-7-1	S	right (R)	> 1,83 m	39 – 47 cm	long
50K30=L-S-7-2	S	left (L)	< 1,83 m	39 – 47 cm	short
50K30=R-S-7-2	S	right (R)	< 1,83 m	39 – 47 cm	short
50K30=L-M-7-1	М	left (L)	> 1,83 m	47 – 53 cm	long
50K30=R-M-7-1	М	right (R)	> 1,83 m	47 – 53 cm	long
50K30=L-M-7-2	М	left (L)	< 1,83 m	47 – 53 cm	short
50K30=R-M-7-2	М	right (R)	< 1,83 m	47 – 53 cm	short
50K30=L-L-7-1	L	left (L)	> 1,83 m	53 – 60 cm	long
50K30=R-L-7-1	L	right (R)	> 1,83 m	53 – 60 cm	long
50K30=L-L-7-2	L	left (L)	< 1,83 m	53 – 60 cm	short
50K30=R-L-7-2	L	right (R)	< 1,83 m	53 – 60 cm	short
50K30=L-XL-7-1	XL	left (L)	> 1,83 m	60 – 67 cm	long
50K30=R-XL-7-1	XL	right (R)	> 1,83 m	60 – 67 cm	long
50K30=L-XL-7-2	XL	left (L)	< 1,83 m	60 – 67 cm	short
50K30=R-XL-7-2	XL	right (R)	< 1,83 m	60 – 67 cm	short
50K30=L-XXL-7-1	XXL	left (L)	> 1,83 m	67 – 75 cm	long
50K30=R-XXL-7-1	XXL	right (R)	> 1,83 m	67 – 75 cm	long
50K30=L-XXL-7-2	XXL	left (L)	< 1,83 m	67 – 75 cm	short
50K30=R-XXL-7-2	XXL	right (R)	< 1,83 m	67 – 75 cm	short
50K30=L-XXXL-7-1	XXXL	left (L)	> 1,83 m	75 – 81 cm	long
50K30=R-XXXL-7-1	XXXL	right (R)	> 1,83 m	75 – 81 cm	long
50K30=L-XXXL-7-2	XXXL	left (L)	< 1,83 m	75 – 81 cm	short
50K30=R-XXXL-7-2	XXXL	right (R)	< 1,83 m	75 – 81 cm	short
•			.		



646F106=GB Anatomical wall chart "The knee"

Genu Immobil 0°

Reference number 8060

Knee brace with lateral and medial side element featuring variable attachment, immobilises the knee joint at a flexion angle of 0°

Features and benefits

- Lateral and medial side element featuring variable attachment
 - Individually adaptable to the leg circumference
- Hook-and-loop functional elements
 - Adaptable without the use of tools
- Available in four lengths
- Optimum patient-friendly fitting
- Optional cooling pad holder
 - Straightforward cooling of the knee is possible

Indications

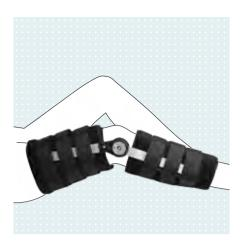
- Postoperative and posttraumatic immobilisation of the knee joint
- Injury of the knee joint
- Knee ligament injuries and grafts

Modes of action

- Immobilises the knee joint at 0° flexion angle
- · Reduces collateral instability



Article number	For size	Length	Lower leg circumference A	Thigh circumference B
8060=S-7	S	40 cm	35 - 55 cm	42 - 62 cm
8060=M-7	М	50 cm	40 - 60 cm	48 - 68 cm
8060=L-7	L	60 cm	42 - 62 cm	52 - 72 cm
8060=XL-7	XL	70 cm	45 - 65 cm	55 - 75 cm



646F106=GB Anatomical wall chart "The knee"

Genu Immobil Vario

Reference number 8065

ROM knee brace with aluminium splints for immobilisation and gradual buildup of movement with flexion and extension limits at various degrees

Features and benefits

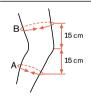
- · Aluminium splints and ROM joints
 - Knee stability and movement limitation in extension and flexion
- Adjustable mobilisation in 10° increments
 - Straightforward follow-up treatment, easy to adjust
- Hook-and-loop functional elements
- Adaptable without the use of tools
- · Soft, washable and dirt-resistant pads
 - Very comfortable

Indications

- Postoperative and posttraumatic immobilisation of the knee joint
 - Injury of the knee joint
- Knee ligament injuries and grafts
- Injury of the knee joint
- · Knee ligament injuries and grafts
- Patella dislocation

Modes of action

- Immobilises the knee joint in adjustable positions (ROM), flexion: 0° to 120° , extension: 0° to 90°
- Allows early mobilisation of the patient through gradual increases in range of motion in 10° increments
- · Stabilises the capsular ligaments in the knee joint



Article number	For size	Length	Lower leg circumference A	Thigh circumference B
8065=7	Universal	55 cm	Max. 52 cm	Max. 70 cm



646F106=GB Anatomical wall chart "The knee"

Genu Immobil Vario T

Reference number 8066

ROM knee brace with length-adjustable aluminium splints for immobilisation and gradual buildup of movement with flexion and extension limits at various degrees

Features and benefits

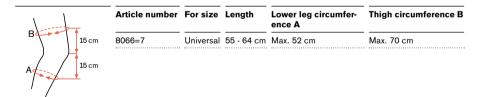
- · Length-adjustable telescoping splints made of aluminium
 - Individually adaptable to leg length
- · Aluminium splints and ROM joints
 - Knee stability and movement limitation in extension and flexion
- Adjustable mobilisation in 10° increments
- Straightforward follow-up treatment, easy to adjust
- Hook-and-loop functional elements
- Adaptable without the use of tools
- · Soft, washable and dirt-resistant pads
- Very comfortable

Indications

- Postoperative and posttraumatic immobilisation of the knee joint
- Injury of the knee joint
- Knee ligament injuries and grafts
- Injury of the knee joint
- · Knee ligament injuries and grafts
- · Patella dislocation

Modes of action

- Immobilises the knee joint in adjustable positions (ROM), flexion: 0° to 120°, extension: 0° to 90°
- · Allows early mobilisation of the patient through gradual increases in range of motion in 10° increments
- · Stabilises the capsular ligaments in the knee joint




	<u>.</u>
	-





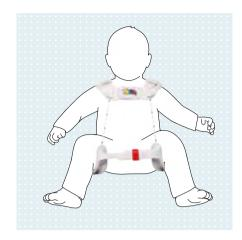
Hip



Hip

Product overview

Ref. number	Product name	Image	Short description	Page
28L10	Tubingen hip flexion and abduction orthosis		Hip orthosis according to Professor Bernau for maturation of hip joints in infants (1 to 12 months)	49
28L8	Lörrach hip abduction orthosis		Hip orthosis with thigh shells featuring articulated attachment, for maturation of the hip joints in infants (1 to 12 months)	50
28L20	Hip abduction orthosis		Hip abduction orthosis according to John and Korn, positions the hip joints according to Hoffmann-Daimler principle in children aged 6 to 18 months	51



646A312=EN	Tubingen hip flexion and abduction orthosis information for doctors
646H20=EN_INT	Tubingen hip flexion and abduction orthosis information for parents
646D579=ALL_INT	Tubingen hip flexion and abduction orthosis brief information for parents
••••••	••••••

Spare parts 29Y191 Beaded cord for Tübingen hip flexion and abduction orthosis 29L99-1 Shoulder pad set for Tübingen hip flexion and abduction orthosis 29L95 Shoulder harness closure for Tübingen hip flexion and abduction orthosis 29L106 Textile cover for thigh shells for Tübingen hip flexion and abduction orthosis

Further information on accessories and spare parts is found in section 8.

Tubingen hip flexion and abduction orthosis

Reference number 28L10

Hip orthosis according to Professor Bernau for maturation of hip joints in infants (1 to 12 months)

Features and benefits

- The thigh shells are connected to the shoulder harness with two beaded cords
 - Secure positioning of the hips in natural spread-squat position
- Beaded cords with coloured markings, spreader bar with scale
- Individual and reproducible flexion and abduction settings
- · Straightforward closure technology
- Secure and uncomplicated application
- Frontal hook-and-loop closure and shoulder pad can be removed completely and replaced with enclosed extra components
 - Cleaning of components that are susceptible to dirt without interrupting therapy
- · Waterproof and resistant to salt water
- Easy to clean and suitable for everyday use

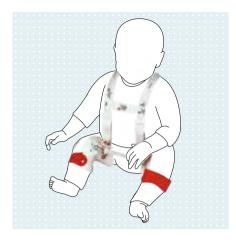
Indications

• Hip dysplasia without instability (children aged up to 12 months) - hip types IIa, IIb and IIc, stable according to Graf

Modes of action

• Positions the hip joints in the proven spread-squat position with flexion of over 90° and moderate abduction of 30° to 45°

Article number	For size	Age of infant
28L10=S	<u>s</u>	Approx. 1 month
28L10=M	М	Approx. 2–5 months
28L10=L	L	Approx. 6–12 months



646D37 Lörrach hip abduction orthosis information for parents

Lörrach hip abduction orthosis

Reference number 28L8

Hip orthosis with thigh shells featuring articulated attachment, for maturation of the hip joints in infants (1 to 12 months)

Features and benefits

- · Thigh shells with articulated attachment
 - Controlled, physiological motion is possible
- · Adjustable shoulder support
- Individual adjustment of hip flexion
- · Adjustable threaded spindle
- Continuously variable hip abduction setting

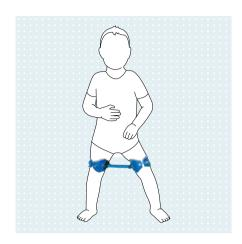
Indications

• Hip dysplasia without instability (children aged up to 12 months) – hips up to type IIIa according to Graf

Modes of action

• Positions the hip joints in the proven spread-squat position with flexion of over 90° and moderate abduction of 30° to 45°

Article number	Size (selection)	Thigh circumference
28L8=3	3	18 cm
28L8=2	2	22 cm
28L8=1	1	26 cm
28L8=0	0	30 cm



646D46 Hip Abduction Orthosis information for parents

Spare parts

29L103 Abduction unit for hip abduction orthosis

Further information on accessories and spare parts is found in section 8.

Hip abduction orthosis

Reference number 28L20

Hip abduction orthosis according to John and Korn, positions the hip joints according to Hoffmann-Daimler principle in children aged 6 to 18 months

Features and benefits

- Width-adjustable, anatomically shaped thigh shells
 - Adaptation to various leg circumferences
- Thigh shells are connected by robust ball and socket joints
- High stability with maximum simultaneous freedom of movement
- Adjustable abduction unit
 - Allows for precise adjustment of abduction


Indications

- Hip dysplasia without instability (children aged 6 to 18 months) type IIb hips according to Graf
- Residual dysplasia after conservative treatment of hip dislocations (children aged 6 to 18 months)

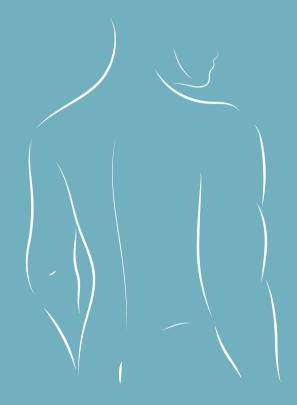
Modes of action

• Positions the hip joints according to the Hoffmann-Daimler principle

Article number	For size
28L20	Universal
20120	Oniversal







Product overview

Ref. number	Product name	Image	Short description	Page
00123	Herniaplast Classic		Anatomical and stable double-sided hernia bandage with effective support	56
)1121	Stutzy EQ		Straight abdominal support with coil springs	56
)1124	Stutzy EQ Abdo Low		Low, cup-shaped lifting model with effective support	57
1125	Stutzy EQ Abdo High		\\ High, cup-shaped lifting model with effective support	57
041	Symphysis support		Support made of soft, elastic material for stabilising the symphysis	58
0R236	Smartspine SI Support		Brace for stabilising the pelvic girdle, immobilises the sacroiliac joint and symphysis	59
0R10	Lumbo Sensa		Lumbar support made of three-dimensional flat-knitted fabric, supports sensorimotor function and activates muscular stabilisation	60
0R11	Lumbo Sensa Women		Waisted lumbar support made of three-dimensional flat-knitted fabric, supports sensorimotor function and activates muscular stabilisation	61
0R40	Lumbo Carezza		Lumbar brace with 24 cm dorsal height, supports sensorimotor function and activates muscular stabilisation	62
0R50	Lumbo Direxa		Lumbar brace with 24 cm dorsal height, supports sensorimotor function and activates muscular stabilisation	63
0R51	Lumbo Direxa Women		Waisted lumbar brace with 24 cm dorsal height, supports sensorimotor function and activates muscular stabilisation	64
0R54	Lumbo Direxa Stable		Lumbar brace with 28 cm dorsal height, supports sensorimotor function and activates muscular stabilisation	65
0R233	Smartspine LSO low		Lumbar brace with pulley system and 25 cm dorsal height, relieves the lumbar spine with optimum compression	66
0R30N	Lumbo TriStep		Bridging brace with mobilisation function in three phases, supports sensorimotor function and activates muscular stabilisation	67
0R235	Smartspine LSO standard		Lumbar brace with pulley system and 36 cm dorsal height, relieves the lumbar spine with optimum compression	68
005	Dorso Direxa Basic		Back support with two metal coil springs, supports sensorimotor function and activates muscular stabilisation	69
60R52	Lumbo Direxa High		Lumbar brace with 32 cm dorsal height, supports sensorimotor function and activates muscular stabilisation	70
60R232	Smartspine LSO high		Lumbar brace with pulley system and 36-39 cm dorsal height, additional front and side pads, relieves the lumbar spine with optimum compression	71
60R49	Dorso Carezza Posture		Thoracic brace with coil springs, supports sensorimotor function and activates muscular straightening of the torso	72

Product overview

Ref. number	Product name	Image	Short description	Page
50R59	Dorso Direxa Posture	Thoracic-lumbar brace with two metal rods and two plastic stabilisation rods, supports sensorimotor function and activates muscular straightening of the torso		73
50R20	Dorso Osteo Care		Osteoporosis brace with individually adaptable dorsal splint made of aluminium, supports sensorimotor function and activates muscular straightening of the torso	74
50R231	Smartspine extension brace		Thoracolumbar brace with pulley system, straightens the thoracic spine and activates muscular stabilisation	75
28R140N	Dorso Arexa		Hyperextension brace with functional design, reclines the spine at the thoracolumbar transition	76
28R14	Hyperextension brace		Hyperextension brace according to the three-point principle, reclines the spine at the thoracolumbar transition	77
28R16	Hyperextension brace		Hyperextension brace in frame construction with flexible pelvic band that can be fixed in place, reclines the spine at the thoracolumbar transition	78
50R230	Smartspine TLSO		Thoracolumbar brace with pulley system, straightens the thoracic spine and activates muscular stabilisation	79
50R300N	Dyneva	Name of the second	Lumbar brace that dynamically straightens the lumbar spine and normalises tense muscles	80
50R301N	Dyneva light		Lumbar brace that dynamically straightens the lumbar spine and normalises tense muscles	81



Herniaplast Classic

Reference number 00123

Anatomical and stable double-sided hernia bandage with effective support

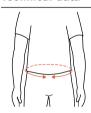
Features and benefits

- · Anatomically shaped
- Very stable with effective support
- Velcro closure

Indications

· Inguinal hernia

Technical data



Article number	For size	Hip circumference	
0012304229.	s	84-92 cm	
0012304339.	М	92-100 cm	
0012304449.	L	100-108 cm	
0012304559.	XL	108-116 cm	
•••••	••••••	• • • • • • • • • • • • • • • • • • • •	



Stutzy EQ

Reference number 01121

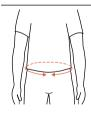
Straight abdominal support with coil springs

Features and benefits

- Supportive abdominal girdle
- Straight model with springs and Velcro closure

Indications

• Abdominal or incisional hernia



Article number	For size	Waist circumference	
0112104220.	S	84-92 cm	
0112104330.	М	92-100 cm	
0112104440.	L	100-108 cm	
0112104550.	XL	108-116 cm	
0112104660.	XXL	116-125 cm	



Stutzy EQ Abdo Low

Reference number 01124

Low, cup-shaped lifting model with effective support

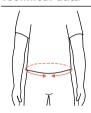
Features and benefits

- Supportive abdominal girdle
- Low, cup-shaped and lifting model
- Double springs on both front and back with Velcro closure

Indications

· Abdominal or incisional hernia

Technical data



Article number	For size	Waist circumference
0112404220.	S	84-92 cm
0112404330.	M	92-100 cm
0112404440.	L	100-108 cm
0112404550.	XL	108-116 cm
0112404660.	XXL	116-125 cm



Stutzy EQ Abdo High

Reference number 01125

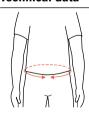
High, cup-shaped lifting model with effective support

Features and benefits

- Supportive abdominal girdle
- High, cup-shaped and lifting model
- Double springs on both front and back with Velcro closure

Indications

• Abdominal or incisional hernia



Article number	For size	Waist circumference
0112504220.	s	84-92 cm
0112504330.	М	92-100 cm
0112504440.	L	100-108 cm
0112504550.	XL	108-116 cm
0112504660.	XXL	116-125 cm



Information material

646D1118=EN	Orthotic fittings for back pain information for doctors and technicians
646D1116=EN	Disfunction and blockage of the socroiliac joint and symphysiolysis information for patients
646F288=EN	Indication matrix for the back

Symphysis support

Reference number 1041

Support made of soft, elastic material for stabilising the symphysis

Features and benefits

- Soft, elastic material with pre-shaped fit
- High wearer comfort
- Hook-and-loop closure
 - Easy to apply and remove

Indications

• Symphysis strain

Modes of action

- Stabilises the symphysis
- Can relieve pain



Article number	For size	Pelvis circumference
1041=XS	XS	70 - 80 cm
1041=S	S	80 - 90 cm
1041=M	М	90 - 100 cm
1041=L	L	100 - 110 cm
1041=XL	XL	110 - 120 cm
1041=XXL	XXL	120 - 130 cm



Information material

illioilliation illa	ateriai
646D1118=EN	Orthotic fittings for back pain information for doctors and technicians
646D1010=EN	Smartspine braces information for specialist dealers
646D1116=EN	Disfunction and blockage of the socroiliac joint and symphysiolysis information for patients
646F288=EN	Indication matrix for the back

Smartspine SI Support

Reference number 50R236

Brace for stabilising the pelvic girdle, immobilises the sacroiliac joint and symphysis

Features and benefits

- · Mechanical advantage pulley system
- Direct all-round compression stabilises the sacroiliac joint
- One-hand pull system
- Compresses and conforms to individual patient anatomy
- · Removable pads
- Excellent for symphysis dysfunction during and after pregnancy with pads removed
- Discreet design
 - Easy to wear under clothing

Indications

- Lumbar radiculopathy (sciatica)
- · Irritation of the sacroiliac joint
- · Instability of the sacroiliac joint
- Symphysis strain

Modes of action

- Stabilises the pelvic girdle by immobilising the sacroiliac joint and symphysis
- Helps relieve pain
- The removable pads improve blood circulation and are anticonvulsant



Article number	For size	Pelvis circumference
50R236=S/M	S/M	up to 89.0 cm
50R236=L	L	89 ,0 - 127,0 cm



Information material		
646D544=EN	Sensa line information for specialist dealers	
646F288=EN	Indication matrix for the back	
646F195=GB	Anatomical wall chart "The spine"	

Lumbo Sensa

Reference number 50R10

Lumbar support made of three-dimensional flat-knitted fabric, supports sensorimotor function and activates muscular stabilisation

Features and benefits

- Three-dimensional flat-knitted fabric
 - Optimum anatomical fit and excellent wearer comfort
- Breathable, proprioceptive pad
 - Friction massage stimulates microcirculation
- Closures with pocket grips
- Easy to apply and remove

Indications

- · Low back pain
- · Lumbar radiculopathy (sciatica)
- Muscular imbalances of the lumbar spine
- Degenerative changes in the lumbar spine
- Spondylarthrosis of the lumbar spine
- Facet joint syndrome of the lumbar spine
- · Osteochondrosis of the lumbar spine

Modes of action

- · Supports sensorimotor function and activates muscular stabilisation
- Relieves the lumbar spine
- · Supports an anatomically correct posture
- Promote muscle activity
- · Can relieve pain



Article number	For size	Colour	Body circumference
50R10=XS-1	XS	Grey	70 - 80 cm
50R10=S-1	S	Grey	80 - 90 cm
50R10=M-1	М	Grey	90 - 100 cm
50R10=L-1	L	Grey	100 - 110 cm
50R10=XL-1	XL	Grey	110 - 120 cm
50R10=XXL-1	XXL	Grey	120 - 130 cm



Information material

646D544=EN	Sensa line information for specialist dealers
646F288=EN	Indication matrix for the back
646F195=GB	Anatomical wall chart "The spine"

Lumbo Sensa Women

Reference number 50R11

Waisted lumbar support made of three-dimensional flat-knitted fabric, supports sensorimotor function and activates muscular stabilisation

Features and benefits

- · Waisted cut
- Adapted to the female anatomy
- Three-dimensional flat-knitted fabric
 - Optimum anatomical fit and excellent wearer comfort
- Breathable, proprioceptive pad
- Friction massage stimulates microcirculation
- Closures with pocket grips
- Easy to apply and remove

Indications

- Low back pain
- Lumbar radiculopathy (sciatica)
- Muscular imbalances of the lumbar spine
- Degenerative changes in the lumbar spine
- Spondylarthrosis of the lumbar spine
- · Facet joint syndrome of the lumbar spine
- Osteochondrosis of the lumbar spine

Modes of action

- · Supports sensorimotor function and activates muscular stabilisation
- Relieves the lumbar spine
- · Supports an anatomically correct posture
- · Promote muscle activity
- Can relieve pain



Article number	For size	Colour	Body circumference
50R11=XS-1	XS	Grey	70 - 80 cm
50R11=S-1	S	Grey	80 - 90 cm
50R11=M-1	М	Grey	90 - 100 cm
50R11=L-1	L	Grey	100 - 110 cm
50R11=XL-1	XL	Grey	110 - 120 cm
50R11=XXL-1	XXL	Grey	120 - 130 cm



Information material

646D1115=EN	Lower back pain information for patients
646F288=EN	Indication matrix for the back
646F195=GB	Anatomical wall chart "The spine"

Lumbo Carezza

Reference number 50R40

Lumbar brace with 24 cm dorsal height, supports sensorimotor function and activates muscular stabilisation

Features and benefits

- · 24 cm dorsal height
 - Targeted support for the lumbar spine
- · Breathable material
 - Skin-friendly
- Four auto-adaptive plastic stabilisation rods
- Optimum adaptation to anatomical conditions and light stabilisation
- Anatomical fit
 - Optimum fit, no pressure or slipping
- · Closure with ergonomic hand loops
 - Easy to apply and remove
- Can be used with 29R343 pad set
- Optional friction massage stimulates microcirculation

Indications

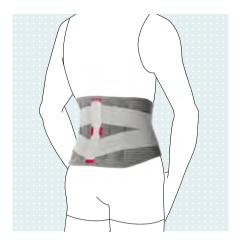
- · Low back pain
- · Lumbar radiculopathy (sciatica)
- Ligamentosis in the area of the lumbar spine
- Muscular imbalances of the lumbar spine
- Degenerative changes in the lumbar spine
- Spondylarthrosis of the lumbar spine
- Facet syndrome of the lumbar spine
- · Osteochondrosis of the lumbar spine
- · Irritation of the sacroiliac joint

Modes of action

- Supports sensorimotor function and activates muscular stabilisation
- Relieves the lumbar spine
- · Promote muscle activity
- · Can relieve pain



Article number	For size	Body circumference
50R40=XS	XS	70 - 80 cm
50R40=S	S	80 - 90 cm
50R40=M	М	90 - 100 cm
50R40=L	L	100 - 110 cm
50R40=XL	XL	110 - 120 cm
50R40=XXL	XXL	120 - 130 cm



Information material

Orthotic fittings for back pain information for doctors and technicians	
Lower back pain information for patients	
Indication matrix for the back	
Anatomical wall chart "The spine"	

Spare parts

29R343	Pad for back orthoses

Further information on accessories and spare parts is found in section 8.

Lumbo Direxa

Reference number 50R50

Lumbar brace with 24 cm dorsal height, supports sensorimotor function and activates muscular stabilisation

Features and benefits

- · 24 cm dorsal height
 - Targeted support for the lumbar spine
- Skin-friendly and breathable material
 - High wearer comfort
- Four auto-adaptive plastic stabilisation rods
- Optimum adaptation to anatomical conditions
- Two individually adjustable elastic straps
- Moderate stability on the spine
- · Anatomical fit
 - Optimum fit, no pressure or slipping
- Very light, non-bulky design
- Very good to wear under clothing
- Can be used with 29R343 pad set
 - Optional friction massage stimulates microcirculation

Indications

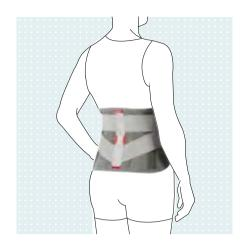
- Low back pain
- Lumbar radiculopathy (sciatica)
- Muscular imbalances of the lumbar spine
- Degenerative changes in the lumbar spine
- Osteochondrosis of the lumbar spine
- · Facet joint syndrome of the lumbar spine
- Intervertebral disc protrusion from L4 to S1
- Intervertebral disc prolapse from L4 to S1
- · Discectomy in the area of L4 to S1
- · Irritation of the sacroiliac joint

Modes of action

- Supports sensorimotor function
- · Activates muscular stabilisation
- Relieves the lumbar spine
- Improves circulation
- · Promote muscle activity
- · Can relieve pain



Article number	For size	Body circumference
50R50=XS	XS	70 - 80 cm
50R50=S	S	80 - 90 cm
50R50=M	М	90 - 100 cm
50R50=L	L	100 - 110 cm
50R50=XL	XL	110 - 120 cm
50R50=XXL	XXL	120 - 130 cm
•••••	·····	



Information material

29R343

646D1118=EN	Orthotic fittings for back pain information for doctors and technicians	
646D1115=EN	Lower back pain information for patients	
646F288=EN	Indication matrix for the back	
646F195=GB	Anatomical wall chart "The spine"	
Spare parts		

Pad for back orthoses Further information on accessories and spare parts is found in section 8.

Lumbo Direxa Women

Reference number 50R51

Waisted lumbar brace with 24 cm dorsal height, supports sensorimotor function and activates muscular stabilisation

Features and benefits

- 24 cm dorsal height
 - Targeted support for the lumbar spine
- · Waisted cut
- Adapted especially to the female anatomy
- · Skin-friendly and breathable material
 - High wearer comfort
- Four auto-adaptive plastic stabilisation rods
- Optimum adaptation to anatomical conditions
- · Two individually adjustable elastic straps
- Moderate stability on the spine
- · Anatomical fit
 - Optimum fit, no pressure or slipping
- · Can be used with 29R343 pad set
- Optional friction massage stimulates microcirculation

Indications

- Low back pain
- Lumbar radiculopathy (sciatica)
- Muscular imbalances of the lumbar spine
- · Degenerative changes in the lumbar spine
- · Osteochondrosis of the lumbar spine
- Facet joint syndrome of the lumbar spine
- Intervertebral disc protrusion from L4 to S1
- Intervertebral disc prolapse from L4 to S1
- · Discectomy in the area of L4 to S1
- · Irritation of the sacroiliac joint

Modes of action

- Supports sensorimotor function
- · Activates muscular stabilisation
- Relieves the lumbar spine
- Improves circulation
- · Promote muscle activity
- · Can relieve pain



Article number	For size	Body circumference
50R51=XS	XS	70 - 80 cm
50R51=S	S	80 - 90 cm
50R51=M	М	90 - 100 cm
50R51=L	L	100 - 110 cm
50R51=XL	XL	110 - 120 cm
50R51=XXL	XXL	120 - 130 cm



Information material

information material		
646D1118=EN	Orthotic fittings for back pain information for doctors and technicians	
646D1115=EN	Lower back pain information for patients	
646D892=EN	Degenerative disc diseases information for patients	
646F288=EN	Indication matrix for the back	
646F195=GB	Anatomical wall chart "The spine"	

Lumbo Direxa Stable

Reference number 50R54

Lumbar brace with 28 cm dorsal height, supports sensorimotor function and activates muscular stabilisation

Features and benefits

- 28 cm dorsal height
 - Supports both the lumbar spine and the lower thoracic spine
- · Skin-friendly and breathable material
 - High wearer comfort
- · Four mouldable metal rods and two coil springs
- Optimum adaptation to anatomical conditions
- Individually adjustable compression with three elastic straps
- High stability on the spine
- Pad set included in scope of delivery
 - Friction massage stimulates microcirculation

Indications

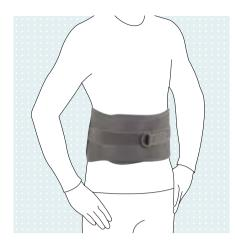
- · Low back pain
- Lumbar radiculopathy (sciatica)
- · Ligamentosis of the lumbar spine
- Muscular imbalances of the lumbar spine
- Degenerative changes in the lumbar spine
- Osteochondrosis of the lumbar spine
- · Facet joint syndrome of the lumbar spine
- Intervertebral disc protrusion from L3 to S1
- Intervertebral disc prolapse from L3 to S1
- · Discectomy in the area of L3 to S1
- Spondylodesis of the lumbar spine from L3 to S1
- Stable traumatic or osteoporotic fractures in the area from L3 to S1
- Osteoporotic changes in the lower back (L3 to S1)
- · Irritation of the sacroiliac joint

Modes of action

- Supports sensorimotor function and activates muscular stabilisation
- Relieves the lumbar and lower thoracic spine
- · Reduces lordosis of the lumbar spine
- · Improves circulation
- · Promote muscle activity
- · Can relieve pain



Article number	For size	Body circumference
50R54=XS	XS	70 - 80 cm
50R54=S	S	80 - 90 cm
50R54=M	М	90 - 100 cm
50R54=L	L	100 - 110 cm
50R54=XL	XL	110 - 120 cm
50R54=XXL	XXL	120 - 130 cm
•••••		



Information material

646D1010=EN	Smartspine braces information for specialist dealers
646D1118=EN	Orthotic fittings for back pain information for doctors and technicians
646F288=EN	Indication matrix for the back
646F195=GB	Anatomical wall chart "The spine"

Smartspine LSO low

Reference number 50R233

Lumbar brace with pulley system and 25 cm dorsal height, relieves the lumbar spine with optimum compression

Features and benefits

- · Mechanical advantage pulley system
 - Provides powerful, easily-controlled compression support for standing and sitting
- · One-hand pull system
- Compresses with minimal pull force and conforms to individual patient anatomy
- · Low-profile corset and pads
- Requires minimal pull force, very comfortable
- Mouldable, moulded and contoured posterior panel conforming to the natural shape of the lumbar anatomy
 - For a perfect fit
- · Breathable mesh material
 - For improved patient compliance and comfort
- · Adjustable pull cord
 - For ideal positioning and individual adaptation

Indications

- · Spinal stenosis of the lumbar spine
- Degenerative changes in the intervertebral discs
- Spondylolisthesis of the lumbar spine
- Facet joint syndrome of the lumbar spine

Modes of action

- Supports sensorimotor function
- Activates the muscular stabilisation of the lumbar spine
- · Helps relieve pain
- Relieves the lumbar spine through increasing the intra-abdominal pressure and external stabilisation



Article number	For size	Body circumference	Panel height rear	Panel height front	
50R233=S	S	63,5 - 76,0 cm	25,0 cm	18,0 cm	
50R233=M	М	76,0 - 89,0 cm	25,0 cm	18,0 cm	
50R233=L	L	89,0 - 101,5 cm	25,0 cm	18,0 cm	
50R233=XL	XL	101,5 - 114,5 cm	25,0 cm	18,0 cm	
50R233=XXL	XXL	114,5 - 127,0 cm	25,0 cm	18,0 cm	
50R233=XXXL	XXXL	127,0 - 140,0 cm	25,0 cm	18,0 cm	



Information material

646D1304=EN_HQ	Lumbo Tristep information for specialist dealers
646D1118=EN	Orthotic fittings for back pain information for doctors and technicians
646D1114=EN	Fractures information for patients
646F288=EN	Indication matrix for the back
646F195=GB	Anatomical wall chart "The spine"

Lumbo TriStep

Reference number 50R30N

Bridging brace with mobilisation function in three phases, supports sensorimotor function and activates muscular stabilisation

Features and benefits

- · Staged lumbar spine bridging brace
 - Degrees of stabilisation can be adapted in three stages as therapy progresses
- Bridging element in step 1
- High level of stability, limits the patient's range of motion
- Lamella design of the support element from stage 2 for optimum adaptation
- High wearer comfort
- Side elements attached with hook-and-loop closures
 - Can be adjusted to the individual anatomical situation
- A pad can be integrated in phase 3 if required
- Friction massage stimulates microcirculation

Indications

- Stable vertebral body fractures of the lumbar spine without neurological deficits
- Spondylodesis of the lumbar spine L1-S1
- Condition following surgery on the intervertebral discs in the area from L1 to S1
- · Facet joint syndrome of the lumbar spine
- Lumbar spinal stenosis
- Symptomatic stenosis of the lumbar intervertebral foramina
- · Instability of the lumbar spine
- · Spondylolysis of the lumbar spine
- · Spondylolisthesis of the lumbar spine
- Intervertebral disk prolapse of the lumbar spine from L1 to S1

Modes of action

- Supports sensorimotor function and activates muscular stabilisation
- · Relieves and supports the lumbar spine
- Promotes muscular coordination
- · Systematically increases the load in three stages
- · Improves circulation
- · Promote muscle activity
- · Can relieve pain



Article number	For size	Pelvis circumference
50R30N=S-H-7	S	65-80 cm
50R30N=M-H-7	М	80-100 cm
50R30N=L-H-7	L	100-125 cm



Information material

646D1118=EN	Orthotic fittings for back pain information for doctors and technicians
646D1010=EN	Smartspine braces information for specialist dealers
646F288=EN	Indication matrix for the back
646F195=GB	Anatomical wall chart "The spine"

Smartspine LSO standard

Reference number 50R235

Lumbar brace with pulley system and 36 cm dorsal height, relieves the lumbar spine with optimum compression

Features and benefits

- · Mechanical advantage pulley system
 - Provides powerful, easily-controlled compression support comfort for standing and sitting
- · One-hand pull system
 - Compresses with minimal pull force and conforms to individual patient anatomy
- · Breathable mesh material
 - For improved patient compliance and comfort
- · Moulded posterior panel
 - Contoured to the natural shape of the thoracic and lumbar spine anatomy for a perfect
- · Adjustable pull cord
 - For ideal positioning and individual adaptation

Indications

- · Spinal stenosis of the lumbar spine
- Degenerative changes in the intervertebral discs in the lumbar spine
- Spondylolisthesis of the lumbar spine
- Facet joint syndrome of the lumbar spine
- · Spondylolysis of the lumbar spine
- Stable vertebral body fractures of the lumbar spine without neurological deficits

Modes of action

- Supports sensorimotor function
- Activates the muscular stabilisation of the lumbar spine
- Helps relieve pain
- Relieves the lumbar spine through increasing the intra-abdominal pressure and external stabilisation



Article number	For size	Body circumference	Panel height rear	Panel height front
50R235=S	S	63,5 - 76,0 cm	35,5 cm	18,0 cm
50R235=M	М	76,0 - 89,0 cm	35,5 cm	18,0 cm
50R235=L	L	89,0 - 101,5 cm	35,5 cm	18,0 cm
50R235=XL	XL	101,5 - 114,5 cm	35,5 cm	18,0 cm
50R235=XXL	XXL	114,5 - 127,0 cm	35,5 cm	18,0 cm
50R235=XXXL	XXXL	127,0 - 140,0 cm	35,5 cm	18,0 cm



Information material

646F288=EN	Indication matrix for the back

646F195=GB	Anatomical wall chart "The spine"

Dorso Direxa Basic

Reference number 6005

Back support with two metal coil springs, supports sensorimotor function and activates muscular stabilisation

Features and benefits

- Slim design
- Very good to wear under clothing
- Six metal auto-adaptive coil springs
 - Assured therapy results

Indications

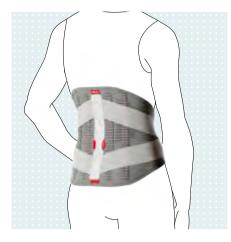
- · Low back pain
- Lumbar radiculopathy (sciatica)
- Muscular imbalances of the thoracic/lumbar spine
- Degenerative changes in the lower thoracic spine and lumbar spine

Modes of action

- Supports sensorimotor function and activates muscular stabilisation
- Relieves the lumbar and lower thoracic spine
- · Improves circulation
- · Promote muscle activity
- Can relieve pain



Article number	For size	Waist circumference
6005=S/M	S/M	70 - 90 cm
6005=L-XL	L/XL	90 - 110 cm
6005=XXL-XXXL	XXL/XXXL	110 - 130 cm



Information material

646D1118=EN	Orthotic fittings for back pain information for doctors and technicians
646F288=EN	Indication matrix for the back
646F195=GB	Anatomical wall chart "The spine"

Spare parts	
29R343	Pad for back orthoses

Further information on accessories and spare parts is found in section 8

Lumbo Direxa High

Reference number 50R52

Lumbar brace with 32 cm dorsal height, supports sensorimotor function and activates muscular stabilisation

Features and benefits

- 32 cm dorsal height
 - Supports both the lumbar spine and the lower thoracic spine
- · Skin-friendly and breathable material
 - High wearer comfort
- Four auto-adaptive plastic stabilisation rods
- Optimum adaptation to anatomical conditions
- Two individually adjustable elastic straps
- Moderate stability on the spine
- · Anatomical fit
 - Optimum fit, no pressure or slipping
- Can be used with 29R343 pad set
 - Optional friction massage stimulates microcirculation

Indications

- · Low back pain
- · Lumbar radiculopathy (sciatica)
- Muscular imbalances of the thoracic/lumbar spine
- Degenerative changes in the lower thoracic spine and lumbar spine
- · Osteochondrosis of the lumbar/lower thoracic spine
- Facet syndrome in the lumbar/lower thoracic spine
- · Intervertebral disc protrusion from L1 to S1
- Intervertebral disc prolapse from L1 to S1
- · Discectomy in the area of L1 to S1
- · Irritation of the sacroiliac joint

Modes of action

- Supports sensorimotor function and activates muscular stabilisation
- · Relieves the lumbar and lower thoracic spine
- Reduces lordosis of the lumbar spine
- · Improves circulation
- · Promote muscle activity
- · Can relieve pain



Article number	For size	Body circumference	
50R52=XS	XS	70 - 80 cm	
50R52=S	S	80 - 90 cm	
50R52=M	М	90 - 100 cm	
50R52=L	L	100 - 110 cm	
50R52=XL	XL	110 - 120 cm	
50R52=XXL	XXL	120 - 130 cm	



Information material

illioillation material				
646D1010=EN	Smartspine braces information for specialist dealers			
646D1118=EN	Orthotic fittings for back pain information for doctors and technicians			
646D892=EN	Degenerative disc diseases information for patients			
646F288=EN	Indication matrix for the back			
646F195=GB	Anatomical wall chart "The spine"			

Smartspine LSO high

Reference number 50R232

Lumbar brace with pulley system and 36-39 cm dorsal height, additional front and side pads, relieves the lumbar spine with optimum compression

Features and benefits

- · Mechanical advantage pulley system
- Offers superior 6-to-1 compression and stabilisation from T9 to S1 with lateral control
- · One-hand pull system
 - Compresses with minimal pull force and conforms to individual patient anatomy
- · Modular step-down system
- Ideal for individual treatment pre-op, post-op and during rehabilitation
- Textile mesh corset and breathable anterior, posterior, and lateral padding
 - For improved patient compliance and comfort
- · Adjustable pull cord
- For ideal positioning, individually adjustable

Indications

- Spinal stenosis of the lumbar spine
- Degenerative changes in the intervertebral discs
- Spondylolisthesis/spondylolysis
- · Facet syndrome
- Stable vertebral body fracture without neurological deficits
- Postoperative stabilisation after spinal fusion
- Back pain in the area of the thoracic/lumbar spine
- · Stable compression fractures of the thoracolumbar spine without neurological deficits
- Intervertebral disc prolapse in the area of the thoracic/lumbar spine

Modes of action

- Supports sensorimotor function
- Activates the muscular stabilisation of the lumbar spine
- Helps relieve pain
- Relieves the lumbar spine through increasing the intra-abdominal pressure and external stabilisation



Article number	For size	Body circumference	Panel height rear	Panel height front	Lateral panel
50R232=S	S	63,5 - 76,0 cm	35,5 cm	18,5 cm	standard
50R232=M	М	76,0 - 89,0 cm	35,5 cm	18,5 cm	standard
50R232=L	L	89,0 - 101,5 cm	39,5 cm	18,5 cm	large
50R232=XL	XL	101,5-114,5 cm	39,5 cm	18,5 cm	large
50R232=XXL	XXL	114,5 - 127,0 cm	39,5 cm	23,5 cm	large
50R232=XXXL	XXXL	127,0 - 140,0 cm	39,5 cm	23,5 cm	large



Information material

Orthotic fittings for back pain information for doctors and technicians	
Osteoporosis information for patients	
Indication matrix for the back	
Anatomical wall chart "The spine"	

Dorso Carezza Posture

Reference number 50R49

Thoracic brace with coil springs, supports sensorimotor function and activates muscular straightening of the torso

Features and benefits

- · Skin-friendly and breathable material
 - High wearer comfort
- Two metal coil springs
 - Reminder function leads to active straightening
- · Anatomical fit
- Optimum fit, no pressure or slipping
- · Very light, non-bulky design
- Very good to wear under clothing
- · Individually adjustable elastic straps
- Easy to put on and take off, similar to a backpack

Indications

- Postural insufficiencies
- Muscular imbalances of the thoracic spine
- Kyphosis (without fused vertebrae)
- Degenerative changes in the thoracic spine
- · Scheuermann's disease
- Back pain (dorsalgia) in the area of the thoracic spine

Modes of action

- Supports sensorimotor function and activates muscular straightening of the torso
- · Promotes postural awareness
- Relieves the thoracic spine
- · Can relieve pain



Article number	For size	Body circumference		
50R49=XXS	XXS	60 - 70 cm		
50R49=XS	XS	70 - 80 cm		
50R49=S	S	80 - 90 cm		
50R49=M	М	90 - 100 cm		



Information material

646D1118=EN		Orthotic fittings for back pain information for doctors and technicians
	646D1117=EN	Osteoporosis information for patients
	646F288=EN	Indication matrix for the back
	646F195=GB	Anatomical wall chart "The spine"
	•••••	

Dorso Direxa Posture

Reference number 50R59

Thoracic-lumbar brace with two metal rods and two plastic stabilisation rods, supports sensorimotor function and activates muscular straightening of the torso

Features and benefits

- Skin-friendly and breathable material
 - High wearer comfort
- Two mouldable metal rods and two autoadaptive plastic stabilisation rods
 - Optimum adaptation to anatomical conditions and high stability
- · Anatomical fit
- Optimum fit, no pressure or slipping
- Individually adjustable elastic straps
- Easy to put on and take off, similar to a backpack
- · Massaging pad
 - Friction massage stimulates microcirculation

Indications

- Postural insufficiencies
- Kyphosis (without fused vertebrae)
- · Scheuermann's disease
- · Osteoporotic changes in the thoracic/lumbar spine
- Osteoporotic fractures of the lower thoracic and/or lumbar spine
- Degenerative changes in the thoracic spine and/or lumbar spine
- · Osteochondrosis of the lumbar/lower thoracic spine
- Facet syndrome in the lumbar/lower thoracic spine

Modes of action

- Supports sensorimotor function and activates muscular straightening of the torso
- Stabilises the lumbar spine
- Promotes postural awareness
- · Relieves the thoracic and lumber spine
- Improves circulation
- · Promote muscle activity
- · Can relieve pain



For size	Body circumference	
XS	70 - 80 cm	
S	80 - 90 cm	
М	90 - 100 cm	
L	100 - 110 cm	
XL	110 - 120 cm	
XXL	120 - 130 cm	
	XS S M L XL	



Information material

646D1118=EN	Orthotic fittings for back pain information for doctors and technicians
646D1117=EN	Osteoporosis information for patients
646F288=EN	Indication matrix for the back
646F195=GB	Anatomical wall chart "The spine"

Spare parts

29R261	Abdominal pad for Dorso Osteo Care
29R260	Shoulder strap for Dorso Osteo Care
504K8	Clip studs for Dorso Osteo Care

Further information on accessories and spare parts is found in section 8.

Dorso Osteo Care

Reference number 50R20

Osteoporosis brace with individually adaptable dorsal splint made of aluminium, supports sensorimotor function and activates muscular straightening of the torso

Features and benefits

- Breathable, soft and washable textiles
 - High wearer comfort
- · Individually adaptable dorsal splint made of aluminium
 - Straightforward adaptation to anatomical conditions
- Easy to put on and take off, similar to a backpack
- Easy handling
- · Very light, non-bulky design
- Very good to wear under clothing

Indications

- Osteoporotic changes in the thoracic/lumbar spine
- Osteoporotic fractures in the area of the thoracic/lumbar spine
- Osteochondrosis in the thoracic spine/lumbar spine
- Kyphosis (without fused vertebrae)
- · Scheuermann's disease
- · Degenerative changes in the thoracic spine and/or lumbar spine

Modes of action

- Supports sensorimotor function and activates muscular straightening of the torso
- · Improves muscular strength in the torso
- Promotes bone preservation in the thoracic spine
- Stabilises the thoracic spine
- · Reduces the risk of falling
- · Promotes mobility
- · Can relieve pain



Article number	For size	Trunk length	
50R20=S	S	39 - 41,5 cm	
50R20=M	М	42 - 44,5 cm	



Information material

646D1010=EN	Smartspine braces information for specialist dealers	
646D1118=EN	Orthotic fittings for back pain information for doctors and technicians	
646D1117=EN	Osteoporosis information for patients	
646F288=EN	Indication matrix for the back	
646F195=GB	Anatomical wall chart "The spine"	

Smartspine extension brace

Reference number 50R231

Thoracolumbar brace with pulley system, straightens the thoracic spine and activates muscular stabilisation

Features and benefits

- · Mechanical advantage pulley system
 - Maximises abdominal compression with minimal pull force
- · One-hand pulley system
 - Compresses and conforms to individual patient anatomy
- Soft and padded shoulder straps
- For increased patient compliance
- · Back pack design
- Provides support from the upper thoracic spine to the tail bone

Indications

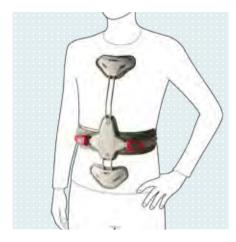
- · Thoracic back pain
- · Thoracic kyphosis without fused vertebrae
- · Scheuermann's disease
- Stable thoracic compression fractures without neurological defects
- Degenerative changes in the thoracic spine
- · Thoracic facet syndrome
- Osteochondrosis of the thoracic spine
- Osteoporosis
- Osteoporotic fractures in the area of the thoracic/lumbar spine

Modes of action

- Straightens the thoracic spine and activates muscular stabilisation
- Supports sensorimotor function
- · Relieves the thoracic spine through active straightening and muscular stabilisation while increasing the intra-abdominal pressure
- · Helps relieve pain



Article number	For size	Body circumference	Side	Panel height
50R231=S	S	76,0 - 89,0 cm	both sides	43,0 cm
50R231=M	М	89,0 - 101,5 cm	both sides	43,0 cm
50R231=L	L	101,5 - 114,5 cm	both sides	48,5 cm
50R231=XL	XL	114,5 - 127,0 cm	both sides	48,5 cm



Information material

illioillation material		
Dorso Arexa information for specialist dealers		
Orthotic fittings for back pain information for doctors and technicians		
Fractures information for patients		
Indication matrix for the back		
Anatomical wall chart "The spine"		

Spare parts

29R351	Waistband for Dorso Arexa	
• • • • • • • • • • • • • • • • • • • •	•••••	
29R331	Sternal pad for Dorso Arexa	

Further information on accessories and spare parts is found in section 8.

Dorso Arexa

Reference number 28R140N

Hyperextension brace with functional design, reclines the spine at the thoracolumbar tran-

Features and benefits

- One size for fittings up to a waist circumference of 150 cm
 - Reduced inventory levels, optimised for clinical fitting processes
- Custom circumference adjustment thanks to click-lock extension elements
 - Can be adjusted to the individual anatomical situation
- Continuously adjustable height of the sternal and symphysis pad
- Optimal fit
- Auto-adaptive sternum and symphysis pad as well as soft padding
- High wearer comfort
- · Waterproof
 - Can be worn in the shower and for water therapy

Indications

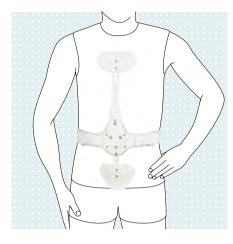
- Stable vertebral body fractures in the thoracic spine/lumbar spine at Th10 through L2 without neurological deficits
- Osteoporotic changes in the spine

Modes of action

- Reclines the spine at the thoracolumbar transition
- Relieves the ventral segments of the vertebral bodies



Article number	For size	Waist circumference
28R140N	Universal	Up to 150 cm



Information material

646D1118=EN	Orthotic fittings for back pain information for doctors and technicians
646D1114=EN	Fractures information for patients
646F288=EN	Indication matrix for the back
646F195=GB	Anatomical wall chart "The spine"

Hyperextension orthosis

Reference number 28R14

Hyperextension brace according to the three-point principle, reclines the spine at the thoracolumbar transition

Features and benefits

- Individual adaptation of the circumference and height
 - High wearer comfort
- Height-adjustable sternal and symphysis pad
- Optimum and straightforward adaptation

Indications

- Stable vertebral body fractures in the thoracic spine/lumbar spine at Th10 through L2 without neurological deficits
- Osteoporotic changes in the spine

Modes of action

- Reclines the spine at the thoracolumbar transition
- Relieves the ventral segments of the vertebral bodies



Article number	For size	Waist circumference	
28R14=S	S	60 - 75 cm	
28R14=M	М	75 - 90 cm	
28R14=L	L	90 - 105 cm	
28R14=XL	XL	105 - 115 cm	



Information material

646D1118=EN	Orthotic fittings for back pain information for doctors and technicians
646D1114=EN	Fractures information for patients
646F288=EN	Indication matrix for the back
646F195=GB	Anatomical wall chart "The spine"

Spare parts

29R244	Pad set for 28R16 hyperextension
	orthosis

Further information on accessories and spare parts is found in section 8.

Hyperextension orthosis

Reference number 28R16

Hyperextension brace in frame construction with flexible pelvic band that can be fixed in place, reclines the spine at the thoracolumbar transition

Features and benefits

- Flexible pelvic band that can be fixed into place
 - Optimum fit for standing and sitting
- Movable sternal pad
- Secure, firm fit in all situations
- Padding with hook-and-loop fastener
- Straightforward adaptation and high level of wearer comfort
- · Adaptation of circumference and height
 - Individually adjustable
- · Water-resistant and lightweight
- Highly user-friendly

Indications

- Stable vertebral body fractures in the thoracic spine/lumbar spine at Th10 through L2 without neurological deficits
- Osteoporotic changes in the spine

Modes of action

- Reclines the spine at the thoracolumbar transition
- Relieves the ventral segments of the vertebral bodies
- · Limits lateral tilt and torso rotation



Article number	For size	Pelvis circumference
28R16=S	S	60 - 75 cm
28R16=M	М	75 - 90 cm
28R16=L	L	90 - 105 cm
28R16=XL	XL	105 - 115 cm
28R16=XXL	XXL	115 - 125 cm



Information material

646D1010=EN	Smartspine braces information for specialist dealers
646D1118=EN	Orthotic fittings for back pain information for doctors and technicians
646D1114=EN	Fractures information for patients
646F288=EN	Indication matrix for the back
646F195=GB	Anatomical wall chart "The spine"

Smartspine TLSO

Reference number 50R230

Thoracolumbar brace with pulley system, straightens the thoracic spine and activates muscular stabilisation

Features and benefits

- · Mechanical advantage pulley system
 - Maximises abdominal compression with minimal pull force
- · One-hand pulley system
 - Compresses and conforms to individual patient anatomy
- Soft and padded shoulder straps
- For increased patient compliance
- Tool-free linear thoracic adjustment with articulating sternal pads
 - Quick and easy adjustment
- Posterior cutout (from inferior of scapula to sacrococcygeal junction)
 - Relief for the spine
- Removable lateral panels
- Degree of stabilisation adjustable in 2 stages

Indications

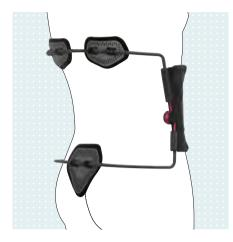
- · Thoracic back pain
- · Thoracic kyphosis without fused vertebrae
- · Scheuermann's disease
- Stable thoracic compression fractures without neurological defects
- Severe degeneration of the thoracic spine/lumbar spine
- Stable vertebral body fractures of the lumbar spine/lower thoracic spine
- Severe disc degeneration in the thoracic spine/lumbar spine
- · Thoracic facet syndrome

Modes of action

- Straightens the thoracic spine and activates muscular stabilisation
- Supports sensorimotor function
- · Relieves the thoracic and lumbar spine through active straightening and exterior stabilisation while increasing the intra-abdominal pressure
- · Helps relieve pain



Article number	For size	Body circumfer- ence	Panel height
50R230=S	S	76,5 - 89,0 cm	43,0 cm
50R230=M	М	89,0 - 101,5 cm	43,0 cm
50R230=L	L	101,5 - 114,5 cm	48,5 cm
50R230=XL	XL	114,5 - 127,0 cm	48,5 cm
50R230=XXL	XXL	127,0 - 140,0 cm	48,5 cm



Information material

mormation material		
646D893=EN	Dyneva information for specialist dealers	
646D1118=EN	Orthotic fittings for back pain information for doctors and technicians	
646D1209=EN_HQ	Clinically proven advantages - Dyneva	
646D892=EN	Degenerative disc diseases information for patients	
646F288=EN	Indication matrix for the back	
646F195=GB	Anatomical wall chart "The spine"	

Snare narts

- part parts	
29R393	Pad set for Dyneva/Dyneva light
29R390	Frame pad for Dyneva/Dyneva light
29R396	Clip set for Dyneva/Dyneva light
29R397	Side panel set for abdominal belt for Dyneva
29R398	Strap guide loop set for Dyneva/ Dyneva light
743E10	Measuring tool for Dyneva
29R414	Lower tube frame

found in section 8.

50R300=F11-K11	Dyneva FII KII
•	
Further information	n on accessories and spare parts is



Dyneva

Reference number 50R300N

Lumbar brace that dynamically straightens the lumbar spine and normalises tense muscles

Features and benefits

- Dynamic construction
 - Support in every movement
- · Dynamic lateral springs
 - Reduction of muscle frequency
- Open back and lightweight construction
- Comfortable to wear under clothing, low formation of perspiration in the back area
- Individually adjustable straps
 - Straightforward adjustment of spring force to individual needs
- Height-adjustable and mouldable frame, removable back pads
 - Optimum fit for the patient
- · Lower frame can be exchanged
 - Can be adjusted to accommodate individual patient requirements

Indications

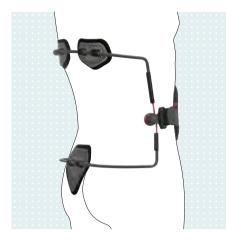
- · Lumbar spinal stenosis
- · Lumbar facet syndrome
- · Lumbar radiculopathy (sciatica)
- Lumbar instability (spondylolisthesis, spondylolysis)
- Spondylarthrosis of the lumbar spine
- Intervertebral disc protrusion/prolapse in the area of the lumbar spine
- · General degenerative changes with reduced intervertebral disc height

Modes of action

- The patented spring regulates muscle strength
- Straightens the lumbar spine during movement
- Functional correction of the lumbar spine due to straightening effect
- Modulates and relieves (decompresses) the lumbar spine area by applying torque via dynamic springs
- · Can alleviate pain and increase mobility



Article number	For size	Distance a	Distance b
50R300N=XS	XS	27 cm	30 cm
50R300N=S	S	30 cm	33 cm
50R300N=M	М	33 cm	36 cm
50R300N=L	L	36 cm	39 cm
50R300N=XL	XL	39 cm	42 cm
50R300N=XXL	XXL	42 cm	45 cm



Information material

mormation material		
646D893=EN	Dyneva information for specialist dealers	
646D1209=EN_HQ	Clinically proven advantages - Dyneva	
646D892=EN	Degenerative disc diseases information for patients	
646F288=EN	Indication matrix for the back	
646F195=GB	Anatomical wall chart "The spine"	

Spare parts

opa.opa.to	
29R393	Pad set for Dyneva/Dyneva light
29R390	Frame pad for Dyneva/Dyneva light
29R396	Clip set for Dyneva/Dyneva light
29R395	Abdominal pad for Dyneva light
29R398	Strap guide loop set for Dyneva/ Dyneva light
743E10	Measuring tool for Dyneva
29R414	Lower tube frame

Accessories

50R300=FIT-KIT	Dyneva FIT KIT

Further information on accessories and spare parts is found in section 8.

Dyneva light

Reference number 50R301N

Lumbar brace that dynamically straightens the lumbar spine and normalises tense muscles

Features and benefits

- Dynamic construction
- Support for every movement
- Dynamic lateral springs
- Reduction of muscle frequency
- · Open back and lightweight construction
- Comfortable to wear under clothing and minimal perspiration in the back area
- · Individually adjustable straps
 - Spring force can be easily adjusted to individual needs
- Height-adjustable and mouldable frame, removable back pads
 - Optimum fit for the patient
- · Lower frame can be exchanged
 - Can be adjusted to the individual anatomical situation

Indications

- Lumbar spinal stenosis
- · Lumbar facet syndrome
- · Lumbar radiculopathy (sciatica)
- Lumbar instability (spondylolisthesis, spondylolysis)
- Spondylarthrosis of the lumbar spine
- Intervertebral disc protrusion/prolapse in the area of the lumbar spine
- General degenerative changes with reduced intervertebral disc height

Modes of action

- The patented spring regulates muscle strength
- Straightens the lumbar spine during movement
- Functional correction of the lumbar spine due to straightening effect
- Modulates and relieves (decompresses) the lumbar spine area by applying torque via dynamic springs
- · Can alleviate pain and increase mobility



Article number	For size	Distance a	Distance b
50R301N=XS	XS	27 cm	30 cm
50R301N=S	S	30 cm	33 cm
50R301N=M	М	33 cm	36 cm
50R301N=L	L	36 cm	39 cm
50R301N=XL	XL	39 cm	42 cm
50R301N=XXL	XXL	42 cm	45 cm
			··············





Cervical spine



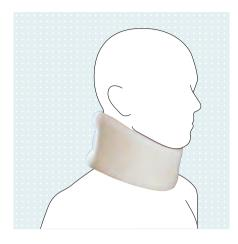
Cervical spine

Product overview

Ref. number	Product name	Image	Short description	Page
50C20	Necky Color		Anatomically shaped cervical brace with adjustable circumference, provides warmth and support	85
50C30	Necky Color Forte		Cervical brace with integrated, flexible plastic reinforcement, provides warmth and support	86
50C91	Smartspine Universal Collar		Cervical brace to immobilise the cervical spine	87

5

Cervical spine



Information material		
646D1118=EN	Orthotic fittings for back pain	
	information for doctors and technicians	
646D1113=EN	Cervical spine problems information	
	for patients	

Necky Color

Reference number 50C20

Anatomically shaped cervical brace with adjustable circumference, provides warmth and support

Features and benefits

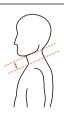
- · Anatomical shape
 - Optimal fit
- · Recesses for chin and larynx
 - High wearer comfort
- Adjustable hook-and-loop closure fits 37 47 cm circumference
- Individually adjustable
- Washable
- Hygienic

Indications

- Cervical syndrome
- Hypermobility of the cervical spine
- Rheumatic complaints in the area of the cervical spine
- Pain due to excessive strain
- · Whiplash injury
- Degenerative changes in the cervical spine

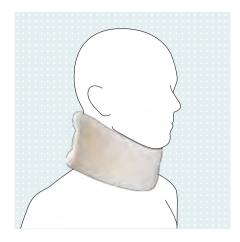
Modes of action

- Provides warmth and support
- Limits range of motion



Article number	Colour	Neck height	
50C20=8-0	Champagne	8 cm	
50C20=8-1	Grey	8 cm	
50C20=8-56	Jeans blue	8 cm	
50C20=10-0	Champagne	10 cm	
50C20=10-1	Grey	10 cm	
50C20=10-56	Jeans blue	10 cm	
50C20=12-0	Champagne	12 cm	
50C20=12-1	Grey	12 cm	
50C20=12-56	Jeans blue	12 cm	

Cervical spine



Information material

Illiorillation material		
646D1118=EN	Orthotic fittings for back pain	
	information for doctors and	
	technicians	
646D1113=EN	Cervical spine problems information for patients	

Necky Color Forte

Reference number 50C30

Cervical brace with integrated, flexible plastic reinforcement, provides warmth and support

Features and benefits

- Integrated flexible plastic reinforcement
 - High level of stabilisation
- · Breathable, shape-retaining foam core
 - High wearer comfort
- · Anatomically shaped recess for chin and larynx
- Optimal fit
- Adjustable hook-and-loop closure fits 37 47 cm circumference
- Individually adjustable
- Washable
 - Hygienic

Indications

- Cervical syndrome
- Hypermobility of the cervical spine
- Rheumatic complaints in the area of the cervical spine
- Pain due to excessive strain
- Whiplash injury
- Degenerative changes in the cervical spine

Modes of action

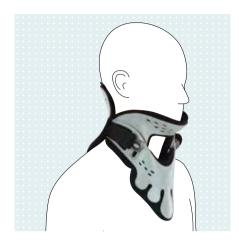
- · Provides warmth and support
- High level of support
- · Limits range of motion



Article number	Colour	Neck height	
50C30=8-0	Champagne	8 cm	
50C30=8-1	Grey	8 cm	
50C30=8-56	Jeans blue	8 cm	
50C30=10-0	Champagne	10 cm	
50C30=10-1	Grey	10 cm	
50C30=10-56	Jeans blue	10 cm	
50C30=12-0	Champagne	12 cm	
50C30=12-1	Grey	12 cm	
50C30=12-56	Jeans blue	12 cm	

5

Cervical spine



Information material

29C21

646D1010=EN	Smartspine braces information for specialist dealers
646D1118=EN	Orthotic fittings for back pain information for doctors and technicians
646D1113=EN	Cervical spine problems information for patients
Snovo novto	

Further information on accessories and spare parts is found in section 8.

universal collar

Replacement pad set for Smartspine

Smartspine Universal Collar

Reference number 50C91

Cervical brace to immobilise the cervical spine

Features and benefits

- Two piece design
 - Easy to put on
- Unique dual height adjustment
 - Can be adjusted to suit individual requirements (one size fits all)
- · Large trachea opening
 - Makes it possible to feel the carotid pulse and perform minor tracheotomy
- · Removable soft foam liner
 - Increases patient comfort
- · Hook-and-loop closures
 - Easy to customise

Indications

- · Acute pain syndromes of the cervical spine
- Stenosis of the cervical spine
- · Whiplash injury
- Stable fracture of the cervical spine
- Dislocation/dislocation fracture of the cervical spine (postoperative)
- · Injury/trauma to the cervical spine
- · Radiculopathy in the area of the cervical spine


Modes of action

- Immobilises the cervical spine
- Controls unwanted flexion, extension and rotation of the cervical spine
- · Promotes improved spinal alignment

Article number	For size
00001	Universal







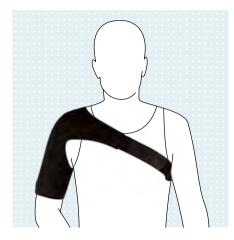
Product overview

Ref. number	Product name	Image	Short description	Page
7126	Shoulder protection		Neoprene shoulder support, stabilises the shoulder joint in case of irritation in the shoulder region	92
5055	Acro ComforT		Shoulder support made of temperature-regulating material, stabilises the shoulder joint in case of irritation in the shoulder region	93
50A8	Omo Immobil Sling		Shoulder joint brace, immobilises and relieves the shoulder joint with interior rotation in case of acute and chronic pain	94
50A9	Omo Immobil Sling, abduction		Shoulder joint brace, immobilises and relieves the shoulder joint in 15° abduction in case of acute and chronic pain	95
50A10	Omo Immobil		Shoulder joint brace, immobilises and relieves the shoulder joint in 0°, 15°, 30°, 60° or 90° abduction after posterior shoulder dislocation	96
50A11	Omo Immobil Rotation		Shoulder joint brace, immobilises and relieves the shoulder joint in 0°, 15°, 30°, 60° or 90° abduction and 10°, 20° or 30° exterior rotation after anterior shoulder dislocation	97
50A7	Epi Sensa		Elbow support made of three-dimensional flat-knitted fabric with integrated pad, relieves the elbow joint and optimises its functioning	98
50A3	Epi Forsa Plus		Epicondylitis brace with a stable and soft, padded plastic core, relieves the local tendon insertion	99
4801N	Epiflex		Semi-rigid shaped plastic brace, relieves the local tendon insertion	100

Product overview

Ref. number	Product name	Image	Short description	Page
50P22	Rhizo Arexa		Thumb brace with lateral aluminium bars, stabilises and relieves the thumb joints	101
4085	Thumboform Long	2	Long thumb support made of dirt-repellent material, stabilises and relieves the thumb joints	102
50P70	Manu Carezza		Wrist support with a sporty, practical, lightweight design in a universal size, supports the wrist	103
50P13	Manu Sensa	2	Wrist support made of three-dimensional flat-knitted fabric with integrated, anatomically shaped pad, relieves the wrist and optimises its functioning	104
50P20	Manu Arexa	S	Wrist brace with aluminium splints which can be preformed in the volar, dorsal or ulnar areas, supports and stabilises the wrist	105
50P21	Manu Arexa Pollex		Wrist brace with aluminium splints which can be preformed in the volar and dorsal areas, supports and stabilises the wrist and thumb joints	106
4142	Manu 3D		Wrist support with thumb loop, stabilises the wrist joint	107
4143	Manu 3D Basic		Wrist support with adjustable thumb loop, stabilises the wrist joint	108
4146	Manu 3D Pollex		Wrist support with thumb loop, stabilises and relieves the wrist and thumb joints	109
4088	Wristoform	3	Soft wrist brace made of neoprene, excellent fit, stabilises and relieves the wrist joint	110
4055	Manu ComforT	3	Wrist support made of temperature-regulating material, stabilises and relieves the wrist	111
4058	Manu ComforT Stable	3	Wrist support made of temperature-regulating material, stabilises and relieves the wrist	112
50P50	Manu Junior	E	Easy-to-use children's wrist support, stabilises and relieves the wrist	113
50P51	Manu Junior Pollex	En	Easy-to-use children's wrist support, stabilises and relieves the wrist and thumb joints	114
50P10	Manu Immobil	æ q	Wrist brace with steel splint in the wrist joint area for immobilisation in a functional position	115
50P11	Manu Immobil Long	20	Wrist brace with steel splint in the wrist joint area and additional finger rest, immobilises the wrist and finger joints in a functional position	116

Shoulder and elbow



Information material

646F279=GB Anatomical wall chart "Shoulder and

Shoulder protection

Reference number 7126

Neoprene shoulder support, stabilises the shoulder joint in case of irritation in the shoulder region

Features and benefits

- Neoprene shoulder protector
 - Warming effect
- · Anatomically shaped shoulder support
 - Good fit

Indications

- Irritation in the area of the shoulder
- Degeneration of the rotator cuff
- Tendomyopathy in the area of the shoulder
- Joint wear (osteoarthritis) of the shoulder joint

Modes of action

- Stabilises the shoulder joint
- Can relieve pain



For size	Circumference at biceps
XS	24 - 28 cm
S	28 - 32 cm
М	32 - 35 cm
L	35 - 38 cm
XL	38 - 42 cm

Shoulder and elbow



Information material

646F279=GB Anatomical wall chart "Shoulder and elbow"

Acro ComforT

Reference number 5055

Shoulder support made of temperature-regulating material, stabilises the shoulder joint in case of irritation in the shoulder region

Features and benefits

- · Anatomically shaped shoulder support
 - Good fit
- Temperature-regulating material
- Comfortable to wear, washable
- Strap system
- Individually adjustable stability and flexibility
- Interior silicone nubs
- Very secure, firm fit

Indications

- Irritation in the area of the shoulder
- Degeneration of the rotator cuff
- Tendomyopathy in the area of the shoulder
- Shoulder instability

Modes of action

- Stabilises the shoulder joint
- · Supports targeted guidance of the shoulder
- Can relieve pain



Article number	For size	Circumference at biceps		
5055=XS	XS	24 - 28 cm		
5055=S	S	28 - 32 cm		
5055=M	М	32 - 35 cm		
5055=L	L	35 - 38 cm		
5055=XL	XL	38 - 42 cm		

Shoulder and elbow



Information material

646F279=GB Anatomical wall chart "Shoulder and

Omo Immobil Sling

Reference number 50A8

Shoulder joint brace, immobilises and relieves the shoulder joint with interior rotation in case of acute and chronic pain

Features and benefits

- Large closures
- User friendly
- · High-quality material
- Breathable and skin-friendly
- · Low weight
- High wearer comfort
- · Positionable thumb grip
- Comfortable positioning of the hand and forearm

Indications

- · Acute or chronic shoulder pain
- Irritation in the area of the shoulder
- · Frozen shoulder
- · Separated shoulder
- Joint wear (osteoarthritis) of the shoulder joint
- Subcapital humerus fracture
- · Anterior shoulder dislocation
- · Bankart lesion

Modes of action

- Immobilises and relieves the shoulder joint in an internal rotation position
- · Can relieve pain



Article number	For size	Side	Lower arm length
50A8=S	S	both sides	29 - 34 cm
50A8=M	М	both sides	35 - 37 cm
50A8=L	L	both sides	38 - 41 cm

Shoulder and elbow



Information material

646F279=GB Anatomical wall chart "Shoulder and elbow"

Omo Immobil Sling, abduction

Reference number 50A9

Shoulder joint brace, immobilises and relieves the shoulder joint in 15° abduction in case of acute and chronic pain

Features and benefits

- Waist cushion at 15° abduction
 - Comfortable positioning of the arm and hand
- · Large closures
- User friendly
- · High-quality material
- Breathable and skin-friendly
- · Low weight
 - High wearer comfort
- · Positionable thumb grip
 - Comfortable positioning of the hand and forearm

Indications

- Acute or chronic shoulder pain
- Irritation in the area of the shoulder
- · Biceps tendon and muscle injuries
- Dislocation of the shoulder joint

Modes of action

- Immobilises and relieves the shoulder joint at 15° of abduction
- Can relieve pain



Article number	— For size	Side	Lower arm length
Article Hulliber	FUI SIZE		Lower arm length
50A9=S	S	both sides	29 - 34 cm
50A9=M	М	both sides	35 - 37 cm
50A9=L	L	both sides	38 - 41 cm

Shoulder and elbow



Information material

646F279=GB	Anatomical wall chart "Shoulder and elbow"
Spare parts	
29A222	Exterior rotation kit for Omo Immobil

Further information on accessories and spare parts is found in section 8.

Omo Immobil

Reference number 50A10

Shoulder joint brace, immobilises and relieves the shoulder joint in 0°, 15°, 30°, 60° or 90° abduction after posterior shoulder dislocation

Features and benefits

- · Individually adjustable abduction angles
 - Adjustable from 0° to 90° depending on medical requirements
- · Sturdy tubular frame construction
 - Slim design
- Hook-and-loop pommel
 - Rapid abduction angle adjustment
- · Washable padding
 - Hygienic
- For immobilisation of the shoulder in exterior rotation, expandable with service part 29A222
 - Optional retrofitting of exterior rotation
- · For bilateral use
 - Reduced inventory levels

Indications

- · Dislocation of the shoulder joint
- · Shoulder instability
- Shoulder joint implantation
- · Rotator cuff repair or shoulder impingement syndrome

Modes of action

- Immobilises and relieves the shoulder joint at 0°, 15°, 30°, 60° or 90° of abduction
- Can relieve pain



Article number	For size	Side	Body height
50A10=S	S	both sides	~ 150 - 165 cm
50A10=M	М	both sides	~ 165 - 175 cm
50A10=L	L	both sides	From 175 cm

Shoulder and elbow



Information material

646F279=GB Anatomical wall chart "Shoulder and

Omo Immobil Rotation

Reference number 50A11

Shoulder joint brace, immobilises and relieves the shoulder joint in 0°, 15°, 30°, 60° or 90° abduction and 10°, 20° or 30° exterior rotation after anterior shoulder dislocation

Features and benefits

- Individually adjustable exterior rotation angle
 - Flexible and straightforward adjustment of exterior rotation
- · Individually adjustable abduction angle
 - Adjustable from 0° to 90° depending on medical requirements
- Stable tubular frame construction
- Slim design
- · Hook-and-loop abductor
- Rapid abduction angle adjustment
- · High-quality washable pads
 - Hygienic and breathable

Indications

- Anterior shoulder dislocation
- Bankart lesion
- · Labral refixation following Bankart lesion

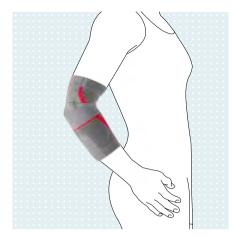
Modes of action

- Immobilises and relieves the shoulder joint in 0°, 15°, 30°, 60° or 90° abduction and 10°, 20° or 30° exterior rotation
- Can relieve pain



Article number	For size	Side	Body height
50A11=L-S	S	left (L)	~ 150 - 165 cm
50A11=R-S	S	right (R)	~ 150 - 165 cm
50A11=L-M	М	left (L)	~ 165 - 175 cm
50A11=R-M	М	right (R)	~ 165 - 175 cm
50A11=L-L	L	left (L)	From 175 cm
50A11=R-L	L	right (R)	From 175 cm

Shoulder and elbow



Information material

646D544=EN	Sensa line information for specialist dealers
646F279=GB	Anatomical wall chart "Shoulder and elbow"

Epi Sensa

Reference number 50A7

Elbow support made of three-dimensional flat-knitted fabric with integrated pad, relieves the elbow joint and optimises its functioning

Features and benefits

- Three-dimensional flat-knitted fabric
 - Optimum anatomical fit and excellent wearer comfort
- · Integrated, anatomically shaped pads
 - Targeted micro-massage
- Open mesh section on the inside of the elbow
- Optimum adaptation to anatomical conditions
- Low-compression edges
- Prevents pressure sores

Indications

- · Irritation in the area of the elbow
- Tennis elbow (lateral epicondylitis)
- Golfer's elbow (epicondylitis humeri ulnaris)
- Tendomyopathy in the area of the elbow
- Soft tissue disease (e.g. chronic bursitis) or injuries
- · Joint effusion and periarticular swelling

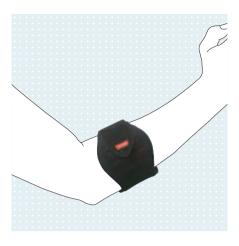
Modes of action

- Relieves the elbow joint and optimises its functioning
- · Stimulates proprioception
- · Supports sensorimotor function
- · Activates muscular stabilisation
- Continuously optimises soft tissue compression
- · Promotes the reduction of oedemas and haematomas
- Can relieve pain



cm
cm

Shoulder and elbow



Information material

646F279=GB Anatomical wall chart "Shoulder and

elbow"

Epi Forsa Plus

Reference number 50A3

Epicondylitis brace with a stable and soft, padded plastic core, relieves the local tendon insertion

Features and benefits

- Elastic insert tape
 - Dynamic, continuous regulation of pressure
- Stable, softly padded plastic core
- Optimum pressure distribution
- Pads can be repositioned
- Targeted micro-massage

Indications

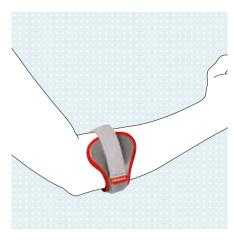
- Tennis elbow (lateral epicondylitis)
- Golfer's elbow (epicondylitis humeri ulnaris)

Modes of action

- Provides local relief for the tendon tissue on the epicondyle
- Targeted, controlled compression of the forearm muscles
- Promotes hyperaemia through friction massage
- Can relieve pain

Article number	For size
50A3=7	Universal
•••••	

Shoulder and elbow



Information material

646F279=GB Anatomical wall chart "Shoulder and elbow"

Epiflex

Reference number 4801N

Semi-rigid shaped plastic brace, relieves the local tendon insertion

Features and benefits

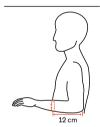
- Semi-rigid moulded plastic brace
- Ergonomic and attractive design
- Straightforward to put on and easy to adjust:
 - Targeted compression
- Interior neoprene padding
 - Very secure, firm fit

Indications

- Tennis elbow (lateral epicondylitis)
- Golfer's elbow (epicondylitis humeri ulnaris)

Modes of action

- Provides local relief for the tendon tissue on the epicondyle
- Targeted, controlled compression of the forearm muscles
- Promotes hyperaemia through friction massage
- · Can relieve pain



Article number	For size	Forearm circumference
4801N=S	S	24 - 25 cm
4801N=M	М	26 - 27 cm
4801N=L	L	28 - 30 cm
4801N=XL	XL	31 - 33 cm



Information material

646F609=EN	Selection aid for hand orthoses

646F267=GB	Anatomical wall chart "The hand"

Rhizo Arexa

Reference number 50P22

Thumb brace with lateral aluminium bars, stabilises and relieves the thumb joints

Features and benefits

- Formable lateral aluminium splints
- Stabilises the thumb without exerting pressure on the back of the thumb
- · Seamless design
 - Comfortable to wear, especially in the sensitive thumb area
- Handy closure strap
- Easy handling and individually adaptable
- · Suitable for either side
 - Only one version required for the right and the left hand

Indications

- Overloading (tendinopathy)
- Ligament injury (lesion) in the area of the thumb
- Thumb sprain
- Subluxation/dislocation
- Thumb instability
- · Irritation in the area of the thumb
- · Partial paralysis
- Joint wear in the CMC joint of the thumb (osteoarthritis of the thumb)

Modes of action

- Stabilises and relieves the thumb joints
- · Can relieve pain



Article number	For size	Side	Wrist circumference
50P22=S	S	both sides	14-18 cm
50P22=M	М	both sides	18-22 cm

Hand and fingers



Information material

646F609=EN	Selection aid for hand orthoses
646F267=GB	Anatomical wall chart "The hand"

Thumboform Long

Reference number 4085

Long thumb support made of dirt-repellent material, stabilises and relieves the thumb ioints

Features and benefits

- Neoprene
 - Warming effect
- Inner pocket to hold the plastic insert
 - Easy handling
- Splint made of thermoplastic material, individually mouldable
- Optimal fit

Indications

- Irritation in the area of the thumb
- Sprain
- Subluxation/dislocation
- Joint wear in the CMC joint of the thumb (osteoarthritis of the thumb)
- Ulnar collateral ligament injury of the metacarpophalangeal joint of the thumb (skier's thumb)

Modes of action

- Stabilises and relieves the thumb joints
- · Can relieve pain



Article number	Side	For size	Wrist circumference
4085=L-XS	left (L)	XS	13 - 14 cm
4085=R-XS	right (R)	XS	13 - 14 cm
4085=L-S	left (L)	S	14 - 16 cm
4085=R-S	right (R)	S	14 - 16 cm
4085=L-M	left (L)	М	16 -18 cm
4085=R-M	right (R)	М	16 -18 cm
4085=L-L	left (L)	L	18 - 20 cm
4085=R-L	right (R)	L	18 - 20 cm
4085=L-XL	left (L)	XL	20 - 22 cm
4085=R-XL	right (R)	XL	20 - 22 cm

Hand and fingers



Information material

646F609=EN	Selection aid for hand orthoses
646F267=GB	Anatomical wall chart "The hand"

Manu Carezza

Reference number 50P70

Wrist support with a sporty, practical, lightweight design in a universal size, supports the wrist

Features and benefits

- Seamless design
 - Comfortable to wear
- · Handy closure strap
- Easy handling and individually adaptable
- Sporty design
 - Particularly suitable for everyday use and sports
- Universal size
- One version fits all

Indications

- Irritation in the area of the wrist and thumb
- Wrist instability
- Scaphoid pseudarthrosis

Modes of action

- Relieves and supports the wrist and CMC joint of the thumb
- Can relieve pain

Article number	For size	Wrist circumference
50P70	Universal	14-22 cm

Hand and fingers



Information material

646D544=EN	Sensa line information for specialist dealers
646F609=EN	Selection aid for hand orthoses
	Anatomical wall chart "The hand"

Manu Sensa

Reference number 50P13

Wrist support made of three-dimensional flat-knitted fabric with integrated, anatomically shaped pad, relieves the wrist and optimises its functioning

Features and benefits

- Three-dimensional flat-knitted fabricwith targeted compression zones
 - Optimum anatomical fit and excellent wearer comfort
- · Integrated, anatomically shaped pad in the radial area
 - Targeted micro-massage
- · Anatomically pre-shaped volar plastic splint
 - Individually adaptable
- Elastic wrist strap
- Additional stability

Indications

- Irritation
- · Rheumatoid arthritis
- Carpal tunnel syndrome
- Joint wear (osteoarthritis) of the wrist
- · Wrist instability

Modes of action

- · Relieves the wrist and optimises its functioning
- · Stimulates proprioception
- · Supports sensorimotor function
- · Activates muscular stabilisation
- · Continuously optimises soft tissue compression
- Promotes the reduction of oedemas and haematomas
- Limits the range of motion of the wrist in the palmar direction
- · Can relieve pain



Article number	For size	Side	Colour	Wrist circumference
50P13=R-XS-1	XS	right (R)	Grey	14 - 15 cm
50P13=L-XS-1	XS	left (L)	Grey	14 - 15 cm
50P13=R-S-1	S	right (R)	Grey	15 - 16 cm
50P13=L-S-1	S	left (L)	Grey	15 - 16 cm
50P13=L-M-1	М	left (L)	Grey	16 - 17 cm
50P13=R-M-1	М	right (R)	Grey	16 - 17 cm
50P13=L-L-1	L	left (L)	Grey	17 - 18 cm
50P13=R-L-1	L	right (R)	Grey	17 - 18 cm
50P13=L-XL-1	XL	left (L)	Grey	18 - 19 cm
50P13=R-XL-1	XL	right (R)	Grey	18 - 19 cm
50P13=L-XXL-1	XXL	left (L)	Grey	19 - 20 cm
50P13=R-XXL-1	XXL	right (R)	Grey	19 - 20 cm
•				········· •···························

Hand and fingers



Information material

646F609=EN	Selection aid for hand orthoses		
• • • • • • • • • • • • • • • • • • • •			
646F267=GB	Anatomical wall chart "The hand"		

Manu Arexa

Reference number 50P20

Wrist brace with aluminium splints which can be preformed in the volar, dorsal or ulnar areas, supports and stabilises the wrist

Features and benefits

- Volar, dorsal or ulnar mouldable aluminium splints
 - Stabilises the wrist
- · Suitable for either side
 - The orthosis can be used on the left or right side
- Seamless design
- Comfortable to wear, especially in the sensitive thumb area
- Pull-2-Go closure
 - Easy, one-handed use

Indications

- Overloading (tendinopathy)
- Sprain
- Irritation in the area of the wrist
- · Wrist instability
- · Rheumatoid arthritis
- Carpal tunnel syndrome
- Partial paralysis

Modes of action

- · Stabilises and relieves the wrist
- Can relieve pain



Article number	For size	Side	Wrist circumference
50P20=S		both sides	14-16 cm
50P20=M	М	both sides	16-19 cm
50P20=L	L	both sides	19-22 cm

Hand and fingers



Information material

646F609=EN	Selection aid for hand orthoses
646F267=GB	Anatomical wall chart "The hand"

Manu Arexa Pollex

Reference number 50P21

Wrist brace with aluminium splints which can be preformed in the volar and dorsal areas, supports and stabilises the wrist and thumb joints

Features and benefits

- Volar and dorsal mouldable aluminium splints as well as coil spring for the thumb
 - Stabilises the wrist and thumb
- · Seamless design
 - Comfortable to wear, especially in the sensitive thumb area
- · Suitable for either side
- The orthosis can be used on the left or right side
- Pull-2-Go closure
 - Easy, one-handed use

Indications

- Sprains of the wrist or thumb
- Ligament injury (lesion) in the area of the wrist or thumb
- Subluxation/dislocation
- · Partial arthrodesis in the area of the hand
- · Rheumatoid arthritis
- Irritation in the area of the wrist and thumb
- Partial paralysis
- · Posttraumatic and postoperative immobilisation
- · Night positioning

Modes of action

- · Stabilises and relieves the wrist
- Counteracts extension/flexion of the wrist and mobility of the thumb
- Coil spring on the outside of the thumb additionally stabilises the thumb
- · Can relieve pain



Article number	For size	Side	Wrist circumfe- rence
50P21=S		both sides	14-16 cm
50P21=M	М	both sides	16-19 cm
50P21=L	L	both sides	19-22 cm



Information material

646F609=EN	Selection aid for hand orthoses		
646F267=GB	Anatomical wall chart "The hand"		
0401 207=GB	Anatomical wan chart The hand		

Spare parts

4003	Aluminium bai	r, snort	
• • • • • • • • • • • • • • • • • • • •			
F		and a second	

Further information on accessories and spare parts is found in section 8.

Manu 3D

Reference number 4142

Wrist support with thumb loop, stabilises the wrist joint

Features and benefits

- Anatomical shape
 - Good fit
- · Water-repellent material
 - Suitable for everyday use

Indications

- Irritation in the area of the wrist
- Sprain
- Subluxation/dislocation
- · Carpal tunnel syndrome
- Tendovaginitis in the area of the hand
- Joint wear (osteoarthritis) of the wrist

Modes of action

- Supports and stabilises the wrist
- · Can relieve pain

Technical data



Article number	For size	Side	Colour	Wrist circumference
4142=L-XS-1	XS	left (L)	Grey	14,0 - 15,0 cm
4142=L-XS-7	XS	left (L)	Black	14,0 - 15,0 cm
4142=L-S-1	S	left (L)	Grey	15,0 - 16,0 cm
4142=L-S-7	S	left (L)	Black	15,0 - 16,0 cm
4142=L-M-1	М	left (L)	Grey	16,0 - 17,0 cm
4142=L-M-7	М	left (L)	Black	16,0 - 17,0 cm
4142=L-L-1	L	left (L)	Grey	17,0 - 18,5 cm
4142=L-L-7	L	left (L)	Black	17,0 - 18,5 cm
4142=L-XL-1	XL	left (L)	Grey	18,5 - 20,0 cm
4142=L-XL-7	XL	left (L)	Black	18,5 - 20,0 cm
4142=L-XXL-1	XXL	left (L)	Grey	20,0 - 22,0 cm
4142=L-XXL-7	XXL	left (L)	Black	20,0 - 22,0 cm
4142=R-XS-1	XS	right (R)	Grey	14,0 - 15,0 cm
4142=R-XS-7	XS	right (R)	Black	14,0 - 15,0 cm
4142=R-S-1	S	right (R)	Grey	15,0 - 16,0 cm
4142=R-S-7	S	right (R)	Black	15,0 - 16,0 cm
4142=R-M-1	М	right (R)	Grey	16,0 - 17,0 cm
4142=R-M-7	М	right (R)	Black	16,0 - 17,0 cm
4142=R-L-1	L	right (R)	Grey	17,0 - 18,5 cm
4142=R-L-7	L	right (R)	Black	17,0 - 18,5 cm
4142=R-XL-1	XL	right (R)	Grey	18,5 - 20,0 cm
4142=R-XL-7	XL	right (R)	Black	18,5 - 20,0 cm
4142=R-XXL-1	XXL	right (R)	Grey	20,0 - 22,0 cm
4142=R-XXL-7	XXL	right (R)	Black	20,0 - 22,0 cm

Hand and fingers



Information material

646F609=EN	Selection aid for hand orthoses
	Anatomical wall chart "The hand"

Spare parts

found in section 8.

4003	Aluminium bar, short			
Further information	tion on accessories and spare parts is			

Manu 3D Basic

Reference number 4143

Wrist support with adjustable thumb loop, stabilises the wrist joint

Features and benefits

- · Anatomical shape
 - Good fit
- · Water-repellent material
- Suitable for everyday use
- Thumb loop
 - Adjustable with hook-and-loop closure

Indications

- Irritation in the area of the wrist
- Sprain
- Subluxation/dislocation
- Tendovaginitis in the area of the hand
- Joint wear (osteoarthritis) of the wrist

Modes of action

- Supports and stabilises the wrist
- Can relieve pain



Article number	For size	Side	Colour	Wrist circumference
4143=L-XS-1	XS	left (L)	Grey	14,0 - 15,0 cm
4143=R-XS-1	XS	right (R)	Grey	14,0 - 15,0 cm
4143=L-XS-7	XS	left (L)	Black	14,0 - 15,0 cm
4143=R-XS-7	XS	right (R)	Black	14,0 - 15,0 cm
4143=L-S-1	S	left (L)	Grey	15,0 - 16,0 cm
4143=R-S-1	S	right (R)	Grey	15,0 - 16,0 cm
4143=L-S-7	S	left (L)	Black	15,0 - 16,0 cm
4143=R-S-7	S	right (R)	Black	15,0 - 16,0 cm
4143=L-M-1	М	left (L)	Grey	16,0 - 17,0 cm
4143=R-M-1	М	right (R)	Grey	16,0 - 17,0 cm
4143=L-M-7	М	left (L)	Black	16,0 - 17,0 cm
4143=R-M-7	М	right (R)	Black	16,0 - 17,0 cm
4143=L-L-1	L	left (L)	Grey	18,0 - 18,5 cm
4143=R-L-1	L	right (R)	Grey	18,0 - 18,5 cm
4143=L-L-7	L	left (L)	Black	18,0 - 18,5 cm
4143=R-L-7	L	right (R)	Black	18,0 - 18,5 cm
4143=L-XL-1	XL	left (L)	Grey	18,5 - 20,0 cm
4143=R-XL-1	XL	right (R)	Grey	18,5 - 20,0 cm
4143=L-XL-7	XL	left (L)	Black	18,5 - 20,0 cm
4143=R-XL-7	XL	right (R)	Black	18,5 - 20,0 cm
4143=L-XXL-1	XXL	left (L)	Grey	20,0 - 22,0 cm
4143=R-XXL-1	XXL	right (R)	Grey	20,0 - 22,0 cm
4143=L-XXL-7	XXL	left (L)	Black	20,0 - 22,0 cm
4143=R-XXL-7	XXL	right (R)	Black	20,0 - 22,0 cm



646F609=EN		Selection aid for hand orthoses	
	646F267=GB	Anatomical wall chart "The hand"	

Spare parts

4003	Aluminium	bar, short	

Further information on accessories and spare parts is found in section 8

Manu 3D Pollex

Reference number 4146

Wrist support with thumb loop, stabilises and relieves the wrist and thumb joints

Features and benefits

- · Anatomical shape
 - Good fit
- Water-repellent material
- Suitable for everyday use
- Functional thumb position
 - Targeted support for the thumb
- Wide straps
 - Easy handling
- Anatomically pre-shaped, individually mouldable plastic splint
 - Volar support

Indications

- Irritation in the area of the wrist and thumb
- Sprain
- Subluxation/dislocation
- Tenosynovitis in the area of the hand and thumb
- De Quervain's tenosynovitis
- Ulnar collateral ligament injury of the metacarpophalangeal joint of the thumb (skier's
- Joint wear in the CMC joint of the thumb (osteoarthritis of the thumb)

Modes of action

- · Stabilises and relieves the wrist and thumb joints
- Can relieve pain



Article number	For size	Side	Colour	Wrist circumference
4146=L-XS-1	XS	left (L)	Grey	14,0 - 15,0 cm
4146=R-XS-1	XS	right (R)	Grey	14,0 - 15,0 cm
4146=L-XS-7	XS	left (L)	Black	14,0 - 15,0 cm
4146=R-XS-7	XS	right (R)	Black	14,0 - 15,0 cm
4146=L-S-1	S	left (L)	Grey	15,0 - 16,0 cm
4146=R-S-1	S	right (R)	Grey	15,0 - 16,0 cm
4146=L-S-7	S	left (L)	Black	15,0 - 16,0 cm
4146=R-S-7	S	right (R)	Black	15,0 - 16,0 cm
4146=L-M-1	M	left (L)	Grey	16,0 - 17,0 cm
4146=R-M-1	М	right (R)	Grey	16,0 - 17,0 cm
4146=L-M-7	М	left (L)	Black	16,0 - 17,0 cm
4146=R-M-7	М	right (R)	Black	16,0 - 17,0 cm
4146=L-L-1	L	left (L)	Grey	17,0 - 18,5 cm
4146=R-L-1	L	right (R)	Grey	17,0 - 18,5 cm
4146=L-L-7	L	left (L)	Black	17,0 - 18,5 cm
4146=R-L-7	L	right (R)	Black	17,0 - 18,5 cm
4146=L-XL-1	XL	left (L)	Grey	18,5 - 20,0 cm
4146=R-XL-1	XL	right (R)	Grey	18,5 - 20,0 cm
4146=L-XL-7	XL	left (L)	Black	18,5 - 20,0 cm
4146=R-XL-7	XL	right (R)	Black	18,5 - 20,0 cm
4146=L-XXL-1	XXL	left (L)	Grey	20,0 - 22 cm
4146=R-XXL-1	XXL	right (R)	Grey	20,0 - 22 cm
4146=L-XXL-7	XXL	left (L)	Black	20,0 - 22 cm
4146=R-XXL-7	XXL	right (R)	Black	20,0 - 22 cm

Hand and fingers



Information material

646F609=EN	Selection aid for hand orthoses
	Anatomical wall chart "The hand"

Spare parts

4014	Plastic splint, hard, 18 cm

Further information on accessories and spare parts is found in section 8.

Wristoform

Reference number 4088

Soft wrist brace made of neoprene, excellent fit, stabilises and relieves the wrist joint

Features and benefits

- Neoprene
 - Impermeable to water
- · Volar splint and dorsal insert made of thermoplastic material
- Improved stability
- Dorsal thermoplastic insert
 - Individually adaptable
- Wide, non-elastic hook-and-loop strap
 - Improved stability
- Thumb loop
- Adjustable with hook-and-loop closure

Indications

- Wrist instability
- Irritation in the area of the wrist
- Sprain
- Subluxation/dislocation
- Tendovaginitis in the area of the hand
- Complex wrist injury
- · Carpal tunnel syndrome

Modes of action

- Stabilises and relieves the wrist
- Can relieve pain



Article number	For size	Side	Wrist circumference	
4088=L-XS	XS	left (L)	13 - 14 cm	
4088=R-XS	XS	right (R)	13 - 14 cm	
4088=L-S	S	left (L)	14 - 16 cm	
4088=R-S	S	right (R)	14 - 16 cm	
4088=L-M	М	left (L)	16 - 18 cm	
4088=R-M	М	right (R)	16 - 18 cm	
4088=L-L	L	left (L)	18 - 20 cm	
4088=R-L	L	right (R)	18 - 20 cm	
4088=L-XL	XL	left (L)	20 - 22 cm	
4088=R-XL	XL	right (R)	20 - 22 cm	
•			·············	



646F267=GB Anatomical wall chart "The hand"

Spare parts

4003 Aluminium bar, short

Further information on accessories and spare parts is found in section 8.

Manu ComforT

Reference number 4055

Wrist support made of temperature-regulating material, stabilises and relieves the wrist

Features and benefits

- Temperature-regulating material
- Comfortable to wear, washable
- Two dorsal coil springs
- Additional stability
- Hook-and-loop closures with O-rings
- Additional stability
- Wide central hook-and-loop strap
 - Improved stability

Indications

- Wrist instability
- · Irritation in the area of the wrist
- Sprain
- Subluxation/dislocation
- Carpal tunnel syndrome
- Tendovaginitis in the area of the hand
- Joint wear (osteoarthritis) of the wrist

Modes of action

- · Stabilises and relieves the wrist
- Can relieve pain



Article number	For size	Side	Wrist circumference
4055=L-XS	XS/S	left (L)	13 - 16 cm
4055=R-XS	XS/S	right (R)	13 - 16 cm
4055=L-M	M/L	left (L)	16 - 19 cm
4055=R-M	M/L	right (R)	16 - 19 cm
4055=L-XL	XL/XXL	left (L)	19 - 23 cm
4055=R-XL	XL/XXL	right (R)	19 - 23 cm

Hand and fingers



Information material

found in section 8.

646F609=EN	Selection aid for hand orthoses
646F267=GB	Anatomical wall chart "The hand"
Spare parts	

4014 Plastic splint, hard, 18 cm Further information on accessories and spare parts is

Manu ComforT Stable

Reference number 4058

Wrist support made of temperature-regulating material, stabilises and relieves the wrist

Features and benefits

- Temperature-regulating material
- Comfortable to wear, washable
- Two dorsal coil springs
 - Additional stability
- Hook-and-loop closures with O-rings
- Easy handling
- · Wide central hook-and-loop strap
 - Improved stability

Indications

- Wrist instability
- · Irritation in the area of the wrist
- Sprain
- · Subluxation/dislocation
- · Carpal tunnel syndrome
- Tendovaginitis in the area of the hand
- Joint wear (osteoarthritis) of the wrist
- Wrist drop due to paresis of the radial nerve

Modes of action

- · Stabilises and relieves the wrist
- Can relieve pain



Article number	For size	Side	Wrist circumference	
4058=L-XS	XS/S	left (L)	13 - 16 cm	
4058=R-XS	XS/S	right (R)	13 - 16 cm	
4058=L-M	M/L	left (L)	16 - 19 cm	
4058=R-M	M/L	right (R)	16 - 19 cm	
4058=L-XL	XL/XXL	left (L)	19 - 23 cm	
4058=R-XL	XL/XXL	right (R)	19 - 23 cm	



646F609=EN	Selection aid for hand orthoses
646F267=GB	Anatomical wall chart "The hand"

Manu Junior

Reference number 50P50

Easy-to-use children's wrist support, stabilises and relieves the wrist

Features and benefits

- Aluminium splint, mouldable in volar area
 - Stabilises the wrist
- · Child-friendly fit
 - Fit was specially developed for children's hands
- Flexible hook-and-loop closures
 - Very easy to use
- High-quality, slim material
 - Great design and good fit

Indications

- Congenital malformation on the wrist and carpus
- Overloading (tendinopathy)
- Ligament injury (lesion) in the area of the wrist
- Wrist sprain
- Wrist instability
- Impingement syndrome (ulnocarpal)
- Juvenile rheumatoid arthritis
- · Irritation in the area of the wrist
- Scaphoid pseudarthrosis

Modes of action

- · Stabilises and relieves the wrist
- Counteracts extension/flexion of the wrist
- Can relieve pain



For size	Side	Wrist circumference
S	left (L)	9-11 cm
S	right (R)	9-11 cm
M	left (L)	11-13 cm
M	right (R)	11-13 cm
L	left (L)	13-15 cm
L	right (R)	13-15 cm
	S S M	S left (L) S right (R) M left (L) M right (R) L left (L)

Hand and fingers



Information material

646F609=EN	Selection aid for hand orthoses
646F267=GB	Anatomical wall chart "The hand"

Manu Junior Pollex

Reference number 50P51

Easy-to-use children's wrist support, stabilises and relieves the wrist and thumb joints

Features and benefits

- · Aluminium splint, mouldable in volar area and additional support for thumb
- Stabilises the wrist and thumb
- · Child-friendly fit
- Fit was specially developed for children's hands
- Flexible hook-and-loop closures
 - Very easy to use
- High-quality, slim material
 - Great design and good fit

Indications

- Congenital malformation on the wrist, carpus or thumb
- Overloading (tendinopathy)
- Ligament injury (lesion) in the area of the wrist or thumb
- Sprains of the wrist or thumb
- Instability in the wrist or thumb
- Impingement syndrome (ulnocarpal)
- · Juvenile rheumatoid arthritis
- Irritation in the area of the wrist and thumb
- Partial paralysis
- Carpal tunnel syndrome

Modes of action

- · Stabilises and relieves the wrist
- · Counteracts extension/flexion of the wrist
- Can relieve pain



Article number	For size	Side	Wrist circumference
50P51=L-S	S	left (L)	9-11 cm
50P51=R-S	S	right (R)	9-11 cm
50P51=L-M	М	left (L)	11-13 cm
50P51=R-M	М	right (R)	11-13 cm
50P51=L-L	L	left (L)	13-15 cm
50P51=R-L	L	right (R)	13-15 cm

Hand and fingers



Information material

646F609=EN	Selection aid for hand orthoses
	•••••
646F267=GB	Anatomical wall chart "The hand"

Manu Immobil

Reference number 50P10

Wrist brace with steel splint in the wrist joint area for immobilisation in a functional position

Features and benefits

- Steel splint in the wrist joint area
 - Individually adaptable
- SpaceTex material
 - Wicks away moisture
- Washable
- Hygienic

Indications

- Fracture and dislocation of the hand/wrist
- Condition after wrist, carpal or metacarpal surgery
- Irritation in the area of the wrist
- Carpal tunnel syndrome
- Joint wear (osteoarthritis) of the wrist
- Severe sprains

Modes of action

- Immobilises the wrist in a functional position
- · Can relieve pain

Article number	For size	Side
50P10	Universal	both sides

Hand and fingers



Information material

646F609=EN	Selection aid for hand orthoses
646F267=GB	Anatomical wall chart "The hand"

Manu Immobil Long

Reference number 50P11

Wrist brace with steel splint in the wrist joint area and additional finger rest, immobilises the wrist and finger joints in a functional position

Features and benefits

- Steel splint in the wrist joint area
 - Individually adaptable
- Washable
- Hygienic
- Finger rest
 - Functional positioning of the fingers

Indications

- Fracture and dislocation of the hand/wrist and finger
- Condition after wrist, carpal or metacarpal surgery
- Irritation in the area of the wrist and finger joints
- Carpal tunnel syndrome
- Joint wear (osteoarthritis) of the wrist
- Severe sprains

Modes of action

- Immobilises the wrist and finger joints in a functional position
- · Can relieve pain



Article number	For size	Side	Wrist circumference
50P11=M	M	both sides	Up to 18 cm
50P11=L	L	both sides	From 18 cm

Notes







Ref. number	Product name	Image	Short description	Page
28U70	GoOn		Ankle foot orthosis for lifting the foot in neutral position	121
28U90	Ankle-foot orthosis		Ankle-foot orthosis for lifting the foot in neutral position.	122
28U50	Malleo Neurexa pro		Thermoplastic ankle-foot orthosis with dynamic pronation strap.	123
8U11	WalkOn		Dynamic ankle-foot orthosis made of carbon, for lifting the foot and active energy return while walking.	124
28U22	WalkOn Flex		Dynamic ankle-foot orthosis made of composite material, for lifting the foot and active energy return while walking.	125
28U23	WalkOn Trimable		Dynamic ankle-foot orthosis made of carbon, for lifting the foot and active energy return while walking.	126
28U24	WalkOn Reaction		Dynamic ankle-foot orthosis made of carbon, for lifting the foot with slight anterior support for the knee joint and for active energy return while walking.	127
28U25	WalkOn Reaction plus	3	Dynamic ankle-foot orthosis made of carbon, for lifting the foot with anterior support for the knee joint and for active energy return while walking.	128
28U25	WalkOn Reaction junior		Dynamic ankle-foot orthosis made of carbon for children.	129
28FS100	L100 Go System	V	The L100 Go was designed for users with drop foot and is based on the principle of functional electrical stimulation. Stimulation takes place via one channel.	130
28FS300	L300 Go system		The L300 Go system is a multi-channel system. This version is a useful treatment option for users for whom adequate dorsiflexion is not possible with single-channel stimulation and who also have instability of the knee or weak thigh muscles.	131
28KS300	L300 Go System Plus Upgrade		The L300 Go Plus Upgrade is used in combination with the L300 Go and offers additional support for knee instability and weakness of the thigh muscles.	132
28KS310	L300 Go System Plus Stand Alone		The L300 Go System Plus Stand Alone consists of the thigh system. The system offers support for knee instability and weakness of the thigh muscles.	133
28FS300= PROGRA- MMER	Clinician's programmer kit	S (-1)	The L300 Go clinician's programmer kit is used to carry out the individual L300 Go settings for the patient.	134
28FS300= CLINIC- KIT	Clinical kit/basic equipment for professionals		The clinical kit is used to identify patients for whom the L100 Go or L300 Go is a suitable fitting solution.	135
3165	Genu Neurexa		Knee guiding orthosis for the prevention of hyperextension, primarily following a stroke.	136
28P30	Manu Neurexa plus	æ	Wrist stabilisation orthosis with adjustable wrist joint, can be combined with hand support rest and Omo Neurexa plus.	137
5065N	Omo Neurexa plus		Shoulder orthosis, stabilises and relieves the paretic shoulder.	138
28PS200	H200 Wireless	\\\	Based on functional electrical stimulation, the H200 Wireless can improve the hand's active range of motion and provide support for simple grasping movements in everyday life.	139





646D1127=EN_MASTER	28U70 information for practitioners
646D1249=EN_INT	Lower limb stroke information for practitioners
646H15=EN_INT	Stroke user information
646D792=EN_INT	Mobilisation following a stroke
646F340=EN_INT	Stroke indication matrix
647G1225=ALL_INT	28U70 Instructions for use

Spare parts

29U25	Y-hook-and-loop
29U70	Pad for GoOn incl. straps and Y-hook-and-loop
29U74	Viscoelastic pressure pad

Further information on accessories and spare parts is found in section 8.

GoOn

Reference number 28U70

Ankle foot orthosis for lifting the foot in neutral position

Features and benefits

- Universal size (adult size)
 - One size fits all users
- Front support attached directly to the foot
- Very secure, firm fit
- Spring elements made of individual filaments
 - Controlled lifting force, moderate guidance and torsion control of the foot
- · Viscoelastic cushion
 - Minimised pressure on the top of the foot
- Easy handling and soft materials
- High acceptance
- Dorsal spring construction
 - Can be worn with or without footwear, regardless of heel height. If the orthosis is worn without footwear, an additional hook-and-loop closure is required (included in the scope of delivery)
- · Orthosis does not cover the heel and forefoot
 - High proprioception
- · Easy to wash
 - Hygienic

Indications

- · Drop foot caused by
 - Fatigue syndrome
 - Problems with balance
 - Dementia
 - Parkinson's disease
 - Stroke
 - Traumatic brain injury
 - Multiple sclerosis
 - Neural muscular atrophy
 - Peroneal paralysis (paresis)

Modes of action

• Light support for drop foot



Article number	For size
28U70	Universal



Information material

646D1249=EN_INT	Lower limb stroke information for practitioners
646H15=EN_INT	Stroke user information
646D792=EN_INT	Mobilisation following a stroke
646F340=EN_INT	Stroke indication matrix
647G955=ALL_INT	28U90 instructions for use

Spare parts

29U90	Calf pad with strap

Further information on accessories and spare parts is found in section 8.

Ankle-foot orthosis

Reference number 28U90

Ankle-foot orthosis for lifting the foot in neutral position.

Features and benefits

- Thin-walled design
- Inconspicuous under clothing and in the shoe
- · Long sole
 - Precise guidance of the foot, sole can be shortened as needed
- · Low weight
- No added strain
- Calf pad, easy to remove and washable
 - Good wearer comfort
- Pad with strap suitable for left-hand or right-hand use
 - Straightforward adaptation to the patien

Indications

- · Drop foot caused by
- Peroneal paralysis (paresis)
- Stroke
- Traumatic brain injury
- Multiple sclerosis
- Neural muscular atrophy

Modes of action

- Passive, flexible limitation of plantar flexion
- Dynamically returns the foot to the neutral position



Article number	Shoe size	Side	Colour
28U90=L35-37-0	35 - 37	left (L)	Beige
28U90=R35-37-0	35 - 37	right (R)	Beige
28U90=L35-37-7	35 - 37	left (L)	Black
28U90=R35-37-7	35 - 37	right (R)	Black
28U90=L37-39-0	37 - 39	left (L)	Beige
28U90=R37-39-0	37 - 39	right (R)	Beige
28U90=L37-39-7	37 - 39	left (L)	Black
28U90=R37-39-7	37 - 39	right (R)	Black
28U90=L39-41-0	39 - 41	left (L)	Beige
28U90=R39-41-0	39 - 41	right (R)	Beige
28U90=L39-41-7	39 - 41	left (L)	Black
28U90=R39-41-7	39 - 41	right (R)	Black
28U90=L41-44-0	41 - 44	left (L)	Beige
28U90=R41-44-0	41 - 44	right (R)	Beige
28U90=L41-44-7	41 - 44	left (L)	Black
28U90=R41-44-7	41 - 44	right (R)	Black
28U90=L44-47-0	44 - 47	left (L)	Beige
28U90=R44-47-0	44 - 47	right (R)	Beige
28U90=L44-47-7	44 - 47	left (L)	Black
28U90=R44-47-7	44 - 47	right (R)	Black



miorination materia	•
646D507=EN_INT	Neurexa line – information for practitioners
646D1249=EN_INT	Lower limb stroke information for practitioners
646H15=EN_INT	Stroke user information
646D792=EN_INT	Mobilisation following a stroke
646F340=EN_INT	Stroke indication matrix
647G1107=ALL_INT	28U50 instructions for use

Spare parts

29S1	Hook-and-loop closure
29S2	Strap piece
29S24	Calf pad
29U34	Component set

Further information on accessories and spare parts is found in section 8.

Malleo Neurexa pro

Reference number 28U50

Thermoplastic ankle-foot orthosis with dynamic pronation strap.

Features and benefits

- Can be worn barefoot as well as with shoes
- Flexible
- Dynamic pronation strap
 - Corrects supination
- · Can be used as both a day or night splint
 - Prevents contractures

Indications

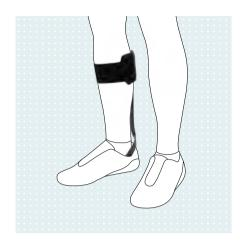
- Drop foot without/with moderate supination of the foot due to spasticity
 - Stroke
 - Traumatic brain injury
- Multiple sclerosis
- Neural muscular atrophy
- Isolated peroneal paralysis

Modes of action

- The special guidance of the closure straps with the combination of the elastic pronation strap ensures effective correction, even with acute hypertonicity of the lower leg musculature.
- Yields when spasticity occurs
- Returns the foot to the neutral position after relaxation



Article number	Shoe size	Side	_
28U50=L35-37	35-37	left (L)	_
28U50=R35-37	35-37	right (R)	
28U50=L37-39	37-39	left (L)	
28U50=R37-39	37-39	right (R)	
28U50=L39-41	39-41	left (L)	
28U50=R39-41	39-41	right (R)	
28U50=L41-44	41-44	left (L)	
28U50=R41-44	41-44	right (R)	



Information material

646D387=EN_INT	WalkOn line – information for practitioners
646H14=ALL_INT	WalkOn line user information
646D1249=EN_INT	Lower limb stroke information for practitioners
646H15=EN_INT	Stroke user information
646D792=EN_INT	Mobilisation following a stroke
646F340=EN_INT	Stroke indication matrix
646F447=EN_INT	WalkOn selection tool
647G1530=ALL_INT	28U11 / 28U22 / 28U23 instructions for use

Spare parts

623Z39	Calf pad

Accessories

28Z10	Lateral pronation strap
28T1N	WalkOn FIT KIT

Further information on accessories and spare parts is found in section 8.

WalkOn

Reference number 28U11

Dynamic ankle-foot orthosis made of carbon, for lifting the foot and active energy return while walking.

Features and benefits

- Made of carbon fibre prepreg
 - Energy is stored and returned during the gait cycle
- · Slim design
 - Inconspicuous to wear
- · Low weight
- High acceptance
- Two comfortable calf bands made of climate-regulating material
- Skin-friendly padding, washable and exchangeable
- Medial guidance of the longitudinal arch by the pylon
 - Prevents supination in solid footwear
- · Dorsal pylon/spring to calf band
- Good control at heel strike and toe-off

Indications

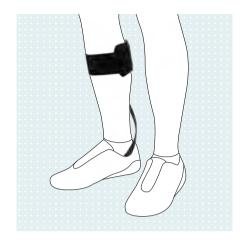
- · Drop foot caused by
- Peroneal paralysis (paresis)
- Stroke
- Traumatic brain injury
- Multiple sclerosis
- Neural muscular atrophy

Modes of action

- Supports dorsiflexion
- Promotes dynamic rollover
- · Increases the stride length by improving muscle dynamics
- · Promotes exterior rotation of the foot at heel strike
- · Promotes a physiological gait pattern
- · Reduces the risk of falling



Article number	Shoe size	Side	Height
28U11=L36-39	36 - 39	left (L)	35 cm
28U11=R36-39	36 - 39	right (R)	35 cm
28U11=L39-42	39 - 42	left (L)	36 cm
28U11=R39-42	39 - 42	right (R)	36 cm
28U11=L42-45	42 - 45	left (L)	37 cm
28U11=R42-45	42 - 45	right (R)	37 cm
28U11=L45-48	45 - 48	left (L)	39 cm
28U11=R45-48	45 - 48	right (R)	39 cm



646D387=EN_INT	WalkOn line – information for practitioners
646H14=ALL_INT	WalkOn line user information
646D1249=EN_INT	Lower limb stroke information for practitioners
646H15=EN_INT	Stroke user information
646D792=EN_INT	Mobilisation following a stroke
646F340=EN_INT	Stroke indication matrix
646F447=EN_INT	WalkOn selection tool
647G1530=ALL_INT	28U11 / 28U22 / 28U23 instructions for use

Spare parts

29U5	Calf pad
•	

Accessories

28Z10	Lateral pronation strap
28T2	WalkOn Flex FIT KIT

Further information on accessories and spare parts is found in section 8.

WalkOn Flex

Reference number 28U22

Dynamic ankle-foot orthosis made of composite material, for lifting the foot and active energy return while walking.

Features and benefits

- · Made of fibreglass prepreg
 - Easy energy storage and return during the gait cycle
- · Trimable sole
 - Straightforward adaptation
- · Slim design
- Inconspicuous to wear
- · Low weight
- High acceptance
- Two comfortable calf bands made of climate-regulating material
 - Skin-friendly padding, washable and exchangeable
- Medial guidance of the longitudinal arch by the pylon
 - Prevents supination in solid footwear
- · Spiral-shaped spring to calf band
 - Greater flexibility at heel strike, natural exterior rotation of the foot, less stability during pronation and supination than WalkOn/WalkOn Trimable

Indications

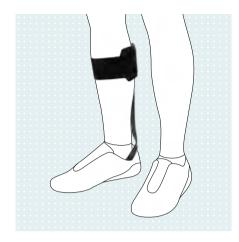
- · Drop foot caused by
- Peroneal paralysis (paresis)
- Stroke
- Traumatic brain injury
- Multiple sclerosis
- Neural muscular atrophy

Modes of action

- · Supports dorsiflexion
- · Promotes dynamic rollover
- Increases the stride length by improving muscle dynamics
- · Promotes exterior rotation of the foot at heel strike
- Promotes a physiological gait pattern
- · Reduces the risk of falling



Article number	Shoe size	Side	Height	
28U22=L36-39	36 - 39	left (L)	35 cm	
28U22=R36-39	36 - 39	right (R)	35 cm	
28U22=L39-42	39 - 42	left (L)	36 cm	
28U22=R39-42	39 - 42	right (R)	36 cm	
28U22=L42-45	42 - 45	left (L)	37 cm	
28U22=R42-45	42 - 45	right (R)	37 cm	
28U22=L45-48	45 - 48	left (L)	39 cm	
28U22=R45-48	45 - 48	right (R)	39 cm	



Information material

646D387=EN_INT	WalkOn line – information for practitioners
646H14=ALL_INT	WalkOn line user information
646D1249=EN_INT	Lower limb stroke information for practitioners
646H15=EN_INT	Stroke user information
646D792=EN_INT	Mobilisation following a stroke
646F340=EN_INT	Stroke indication matrix
646F447=EN_INT	WalkOn selection tool
647G1530=ALL_INT	28U11 / 28U22 / 28U23 instructions for use

Spare parts

623Z39	Calf pad

Accessories

28Z10	Lateral pronation strap
28T1N	WalkOn FIT KIT

Further information on accessories and spare parts is found in section 8.

WalkOn Trimable

Reference number 28U23

Dynamic ankle-foot orthosis made of carbon, for lifting the foot and active energy return while walking.

Features and benefits

- Made of carbon fibre prepreg
 - Energy is stored and returned during the gait cycle
- · Slim design
 - Inconspicuous to wear
- · Trimable sole
- Straightforward adaptation
- · Low weight
- High acceptance
- Two comfortable calf bands made of climate-regulating material
 - Skin-friendly padding, washable and exchangeable
- Medial guidance of the longitudinal arch by the pylon
- Prevents supination in solid footwear
- Dorsal pylon/spring to calf band
- Good control at heel strike and toe-off

Indications

- · Drop foot caused by
- Peroneal paralysis (paresis)
- Stroke
- Traumatic brain injury
- Multiple sclerosis
- Neural muscular atrophy

Modes of action

- · Supports dorsiflexion
- Promotes dynamic rollover
- · Increases the stride length by improving muscle dynamics
- · Promotes exterior rotation of the foot at heel strike
- · Promotes a physiological gait pattern
- · Reduces the risk of falling



Article number	Shoe size	Side	Height
28U23=L36-39	36 - 39	left (L)	35 cm
28U23=R36-39	36 - 39	right (R)	35 cm
28U23=L39-42	39 - 42	left (L)	36 cm
28U23=R39-42	39 - 42	right (R)	36 cm
28U23=L42-45	42 - 45	left (L)	37 cm
28U23=R42-45	42 - 45	right (R)	37 cm
28U23=L45-48	45 - 48	left (L)	39 cm
28U23=R45-48	45 - 48	right (R)	39 cm



miorination materi	**
646D387=EN_INT	WalkOn line – information for practitioners
646H14=ALL_INT	WalkOn line user information
646D1249=EN_INT	Lower limb stroke information for practitioners
646H15=EN_INT	Stroke user information
646D792=EN_INT	Mobilisation following a stroke
646F340=EN_INT	Stroke indication matrix
646F447=EN_INT	WalkOn selection tool
647G816=ALL_INT	28U24/28U25 instructions for use

Spare parts

28Z10	Lateral pronation strap
29U23	Shin pad
29U24	Pad incl. hook-and-loop closures
29U25	Y-hook-and-loop

Accessories

Accessories	
28T3	WalkOn Reaction FIT KIT

Further information on accessories and spare parts is found in section 8.

WalkOn Reaction

Reference number 28U24

Dynamic ankle-foot orthosis made of carbon, for lifting the foot with slight anterior support for the knee joint and for active energy return while walking.

Features and benefits

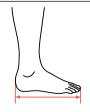
- · Made of carbon fibre prepreg
 - Energy is stored and returned during the gait cycle
- · Slim design
 - Inconspicuous to wear
- · Trimable sole
- Straightforward adaptation
- · Low weight
- High acceptance
- Shin pads with integrated closures made of climate-regulating material
 - Skin-friendly padding, washable and exchangeable
- Anterior support
 - Good control at heel strike and toe-off
- · Lateral pronation strap
 - In conjunction with the lateral pronation strap, it is possible to reduce varus deviation of the foot and ankle and supination of the forefoot. This should always be supported by a corrective insole (included in the scope of delivery).

Indications

- Drop foot without or with moderate spasticity
- · Minor impairment of the foot lowering musculature and minor impairment of knee extension

Modes of action

- Promotes a largely symmetrical and fluid physiological gait with support for knee extension and flexion, depending on what is needed
- Its energy return supports toe-off and heel strike
- Prevents uncontrolled foot contact and foot slap at heel strike and supports knee extension during toe-off
- Influences the statics in the frontal and sagittal plane when standing due to the alignment of the orthosis



Article number	Shoe size	Side	Height
28U24=L36-39	36 - 39	left (L)	33,3 cm
28U24=R36-39	36 - 39	right (R)	33,3 cm
28U24=L39-42	39 - 42	left (L)	35,5 cm
28U24=R39-42	39 - 42	right (R)	35,5 cm
28U24=L42-45	42 - 45	left (L)	37,7 cm
28U24=R42-45	42 - 45	right (R)	37,7 cm
28U24=L45-48	45 - 48	left (L)	40,0 cm
28U24=R45-48	45 - 48	right (R)	40,0 cm



Information material

646D387=EN_INT WalkOn line – information for practitioners 646H14=ALL INT WalkOn line user information	
646H14-ALL INT WalkOn line user information	
OTOTITE AVAINOUTINE USET INTOTITIATION	
646D1249=EN_INT Lower limb stroke information practitioners	or
646H15=EN_INT Stroke user information	
646D792=EN_INT Mobilisation following a stroke	
646F340=EN_INT Stroke indication matrix	
646F447=EN_INT WalkOn selection tool	
647G816=ALL_INT 28U24/28U25 instructions for	ıse

Spare parts

28Z10	Lateral pronation strap
29U23	Shin pad
29U24	Pad incl. hook-and-loop closures
29U25	Y-hook-and-loop

Accessories

Accessories	
28T4	WalkOn Reaction plus FIT KIT

Further information on accessories and spare parts is found in section 8.

WalkOn Reaction plus

Reference number 28U25

Dynamic ankle-foot orthosis made of carbon, for lifting the foot with anterior support for the knee joint and for active energy return while walking.

Features and benefits

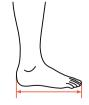
- · Made of carbon fibre prepreg
 - Energy is stored and returned during the gait cycle
- Slim design
- Discreet to wear
- · Trimable sole
- Straightforward adaptation
- · Lightweight
 - Promotes high user acceptance
- · Shin pads with integrated closures made of climate-regulating material
- Skin-friendly padding, washable and straightforward to change
- Anterior support
- Good control at heel strike and toe-off
- · Dyneema-reinforced spring
- Increases the resistance of the orthosis
- Lateral pronation strap
 - In conjunction with the lateral pronation strap, it is possible to reduce varus deviation of the foot and ankle and supination of the forefoot. This should always be supported by a corrective insole (included in the scope of delivery).

Indications

- Drop foot, without or with mild to moderate spasticity
- Suitable in case of additional loss of the foot lowering musculature and/or slight to moderate weakness of the knee extensors (muscle strength level 3 according to Janda)
- · Also suitable in case of foot deformities that can be corrected with the 28Z10 pronation strap and insoles.

Modes of action

- Enables a largely physiological gait with higher stiffness than the familiar WalkOn Reaction. This means that even more effective support for knee extension and flexion can be provided thanks to the more powerful spring force
- Its energy return supports toe-off and heel strike
- Prevents uncontrolled foot contact and foot slap at heel strike and supports knee extension during toe-off
- Influences the statics in the frontal and sagittal plane when standing due to the alignment of the orthosis



Article number	Shoe size	Side	Height	
28U25=L36-39	36 - 39	left (L)	33,3 cm	
28U25=R36-39	36 - 39	right (R)	33,3 cm	
28U25=L39-42	39 - 42	left (L)	35,5 cm	
28U25=R39-42	39 - 42	right (R)	35,5 cm	
28U25=L42-45	42 - 45	left (L)	37,7 cm	
28U25=R42-45	42 - 45	right (R)	37,7 cm	
28U25=L45-48	45 - 48	left (L)	40,0 cm	
28U25=R45-48	45 - 48	right (R)	40,0 cm	



646D1128=EN_INT	WalkOn Reaction junior information for practitioners
646D387=EN_INT	WalkOn line – information for practitioners
646H14=ALL_INT	WalkOn line user information
646D1249=EN_INT	Lower limb stroke information for practitioners
647G816=ALL_INT	28U24/28U25 instructions for use

Spare parts

28T5

28Z10	Lateral pronation strap
29U24	Pad incl. hook-and-loop closures
29U25	Y-hook-and-loop
Accordation	

Further information on accessories and spare parts is found in section 8.

WalkOn Reaction junior FIT KIT

WalkOn Reaction junior

Reference number 28U25

Dynamic ankle-foot orthosis made of carbon for children.

Features and benefits

- · Highly dynamic characteristics
- More control when walking
- · Low weight and open heel
 - High wearer comfort
- Open heel and anatomically designed frontal support element
 - No pressure points
- Shin pad
 - Better compliance
- Combination with additional dynamic ankle-foot orthoses (DAFOs) possible
- Enhanced functions
- · All fabric parts can be washed and replaced
 - Hygienic

Indications

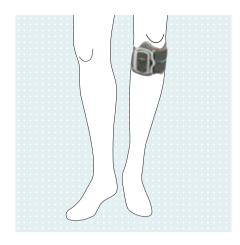
- Infantile cerebral palsy
- Drop foot, without or with mild to moderate spasticity
- · Hemiparesis
- Diparesis

Modes of action

- · Supports dorsiflexion
- Promotes dynamic rollover
- · Increases the stride length by improving muscle dynamics
- · Promotes exterior rotation of the foot at heel strike
- Promotes a physiological gait pattern
- · Reduces the risk of falling



Article number	Shoe size	Side	Height	
28U25=L24-27	24 - 27	left (L)	20,5 cm	
28U25=R24-27	24 - 27	right (R)	20,5 cm	
28U25=L27-30	27 - 30	left (L)	24,5 cm	
28U25=R27-30	27 - 30	right (R)	24,5 cm	
28U25=L30-33	30 - 33	left (L)	27,0 cm	
28U25=R30-33	30 - 33	right (R)	27,0 cm	
28U25=L33-36	33 - 36	left (L)	29,4 cm	
28U25=R33-36	33 - 36	right (R)	29,4 cm	



Information material

646D1249=EN_INT	Lower limb stroke information for practitioners
646D1243=EN_INT	FES information for practitioners
646H15=EN_INT	Stroke user information
646D792=EN_INT	Mobilisation following a stroke
646F340=EN_INT	Stroke indication matrix
647G1428=EN	L100 Go system quick reference guide
647G1427=EN	L100 Go system instructions for use (user)

Snare narts

Quick fit electrode
Round textile electrode
Hydrogel electrode
Textile electrode adapter set, 45 mm
Hydrogel electrode adapter set, 45 mm
Cable cover (for adapter sets)
Magnetic charging cable
System charger with charging adapters
L100 Go cuff
Stimulator/EPG

Further information on accessories and spare parts is found in section 8.

Exclusive Distributor for



L100 Go System

Reference number 28FS100

The L100 Go was designed for users with drop foot and is based on the principle of functional electrical stimulation. Stimulation takes place via one channel.

Features and benefits

- User app for control and activity measurement
 - Easy handling
- 3D motion detection in real time
 - Reliable stimulation at the right time
- · Easy to put on with one hand
- Reliable application for the patient
- Electrode connections marked in colour
 - Reliable application for the technician/therapist and patient
- Textile electrodes for moistening
 - Easy handling and positioning
- Integrated 10 m walking test
 - Outcome and results can be analysed
- Intuitive fitting
- Reliable application for the technician/therapist and patient

Indications

- · Drop foot caused by
- Peroneal paralysis (paresis)
- Stroke
- Traumatic brain injury
- Multiple sclerosis
- Neural muscular atrophy

Modes of action

 An electrical stimulation impulse causes the dorsiflexion musculature to contract, lifting the foot during the swing phase

Article number	Side	Lower leg circumference
28FS100=L	left (L)	29-51 cm
28FS100=R	right (R)	29-51 cm



Spare parts

Lower limb stroke information for practitioners
FES information for practitioners
Stroke user information
Mobilisation following a stroke
Stroke indication matrix
L300 Go system quick reference guide (user)
L300 Go system instructions for use (user)
L300 Go system instructions for use (practitioners)

28FS300S	Quick fit electrode
28FS300S	Small quick fit electrode
28FS300S	Steering electrode
28FS300S	Round textile electrode
28FS300S	Hydrogel electrode
28FS300S=LG4-5E00	Hydrogel electrode adapter set, 45 mm
28FS300S=LG4-4U00	Textile electrode adapter set,

28FS300S=LG4-4U00	Textile electrode adapter set, 45 mm
28FS300S=LG3-5L00	Cable cover (for adapter sets)
28FS300S=LG4-5300	Stimulator/EPG
28FS300S	Lower leg cuff
28FS300S	Lower leg FS strap
28FS300S=LG3-4A00	Strap cover, lower leg cuff
28FS300S	Inlays
28FS300S=LG4-7100	Magnetic charging cable
28FS300S=LG4-7200	System charger with charging adapters
28FS300S=20-0005	Carrying strap for remote control

Accessories

28FS300A	Foot sensor
28FS300A=LG3-5K00	Adhesive pads for foot sensor
28FS300A=LG4-5200	Remote control
28FS300A-LG4-5201	Protective cover for remote control

Further information on accessories and spare parts is found in section 8.

L300 Go system

Reference number 28FS300

The L300 Go system is a multi-channel system. This version is a useful treatment option for users for whom adequate dorsiflexion is not possible with single-channel stimulation and who also have instability of the knee or weak thigh muscles.

Features and benefits

- Intuitive fitting
 - Reliable application for the technician/therapist and patient
- Easy to put on with one hand
 - Reliable application for the patient
- 3D motion detection in real time
- Reliable stimulation at the right time
- User app for control and activity measurement
 - Remote control and heel switch are only required as an option
- · Integrated 10 m walking test
 - Outcome and results can be analysed
- Thigh stimulator optionally available in two versions
 - Knee instabilities in the sagittal plane can be treated with or without the L300 Go
- Textile electrodes for moistening
 - Easy handling and positioning
- · Various electrode designs
 - Better results due to more precise stimulation
- · Electrode connections marked in colour
 - Safe and easy for patient to use

Indications

- · Drop foot caused by
 - Peroneal paralysis (paresis)
 - Stroke
 - Traumatic brain injury
 - Multiple sclerosis
 - Neural muscular atrophy

Modes of action

• An electrical stimulation impulse causes the dorsiflexion musculature to contract, lifting the foot during the swing phase

Article number	For size	Side	Lower leg circumference
28FS300=L-S	S	left (L)	22-31 cm
28FS300=R-S	S	right (R)	22-31 cm
28FS300=L-L	L	left (L)	29-51 cm
28FS300=R-L	L	right (R)	29-51 cm



Information material

646D1249=EN_INT	Lower limb stroke information for practitioners
646D1243=EN_INT	FES information for practitioners
646H15=EN_INT	Stroke user information
646D792=EN_INT	Mobilisation following a stroke
646F340=EN_INT	Stroke indication matrix
647G1365=EN	L300 Go Plus Upgrade and L300 Go Stand Alone quick reference guide (user)
647G1364=EN	L300 Go Plus Upgrade and L300 Go Stand Alone quick reference guide (practitioners)
647G1363=EN	L300 Go system quick reference guide (user)
647G2004=EN	L300 Go system instructions for use (user)
647G2005=EN	L300 Go system instructions for use (practitioners)

Spare parts

Spare parts	
28KS300S=L3P-5D00	Textile electrode for thigh, offset
28KS300S=L4P-5D00	Textile electrode for thigh, central
28KS300S=L4P-4A00	Strap cover, thigh cuff
28KS300S=L4P-8200	Strap holder for thigh cuff
28KS300S	Thigh strap incl. buckles
28KS300S	Thigh cuff
28KS300S=L4P-5300	Stimulator/EPG, peripher
28FS300S=LG4-7100	Magnetic charging cable

Further information on accessories and spare parts is found in section 8.

Exclusive Distributor for



L300 Go System Plus Upgrade

Reference number 28KS300

The L300 Go Plus Upgrade is used in combination with the L300 Go and offers additional support for knee instability and weakness of the thigh muscles.

Features and benefits

- User app for control and activity measurement
 - Remote control and heel switch are only required as an option
- 3D motion detection in real time
 - Reliable stimulation at the right time
- · Easy to put on with one hand
- Reliable application for the patient
- · Electrode connections marked in colour
- Safe and easy for patient to use
- Textile electrodes for moistening
 - Easy handling and positioning
- Integrated 10 m walking test
 - Outcome and results can be analysed
- · Intuitive fitting
- Reliable application for the technician/therapist and patient
- · Various electrode designs
- Better results due to more precise stimulation

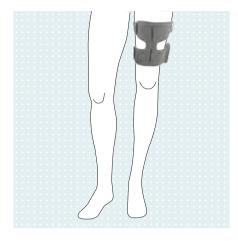
Indications

- Drop foot in case of
 - Stroke
 - Traumatic brain injury
 - Multiple sclerosis
 - Neural muscular atrophy

Modes of action

· An electrical stimulation impulse causes the knee-extending or knee-flexing musculature to contract, stabilising the knee

Article number	For size	Side	Upper thigh circumference	Lower thigh circumference
28KS300=L-L	L	left (L)	53-85 cm	33-50 cm
28KS300=R-L	L	right (R)	53-85 cm	33-50 cm



646D1249=EN_INT	Lower limb stroke information for practitioners
646D1243=EN_INT	FES information for practitioners
646H15=EN_INT	Stroke user information
646D792=EN_INT	Mobilisation following a stroke
646F340=EN_INT	Stroke indication matrix
647G1365=EN	L300 Go Plus Upgrade and L300 Go Stand Alone quick reference guide (user)
647G1364=EN	L300 Go Plus Upgrade and L300 Go Stand Alone quick reference guide (practitioners)
647G1363=EN	L300 Go system quick reference guide (user)
647G2004=EN	L300 Go system instructions for use (user)
647G2005=EN	L300 Go system instructions for use (practitioners)

Spare parts

Textile electrode for thigh, offset
Textile electrode for thigh, central
Strap cover, thigh cuff
Strap holder for thigh cuff
Thigh strap incl. buckles
Stimulator/EPG
Thigh cuff
Magnetic charging cable

Accessories

	Foot sensor
	Adhesive pads for foot sensor

Further information on accessories and spare parts is found in section 8.

L300 Go System Plus Stand Alone

Reference number 28KS310

The L300 Go System Plus Stand Alone consists of the thigh system. The system offers support for knee instability and weakness of the thigh muscles.

Features and benefits

- · User app for control and activity measurement
 - Remote control and heel switch are only required as an option
- 3D motion detection in real time
 - Reliable stimulation at the right time
- · Easy to put on with one hand
- Reliable application for the patient
- Electrode connections marked in colour
- Safe and easy for patient to use
- Textile electrodes for moistening
- Easy handling and positioning
- Integrated 10 m walking test
 - Outcome and results can be analysed
- Intuitive fitting
 - Reliable application for the technician/therapist and patient
- · Various electrode designs
- Better results due to more precise stimulation

Indications

- Drop foot in case of
 - Stroke
 - Traumatic brain injury
 - Multiple sclerosis
 - Neural muscular atrophy

Modes of action

 An electrical stimulation impulse causes the knee-extending or knee-flexing musculature to contract, stabilising the knee

Article number	Side
28KS310=L-L	left (L)
28KS310=R-L	right (R)



Clinician's programmer kit

Reference number 28FS300=PROGRAMMER

The L300 Go clinician's programmer kit is used to carry out the individual L300 Go settings for the patient.


Technical data

Article number

28FS300=PROGRAMMER

Spare parts

28FS300S=LG4-BT01	Bluetooth dongle
28PS200S=20-0014	Clinician's programmer charger + adapter



Clinical kit/basic equipment for professionals

Reference number 28FS300=CLINICKIT

The clinical kit is used to identify patients for whom the L100 Go or L300 Go is a suitable fitting solution.

Technical data

Article number

28FS300=CLINICKIT

28FS300S=LG3-4900	Fitting cable
28FS300S=LG4-4U00	Textile elect
	mm
28FS300S=LG3-4A00	Strap cover
00EC000C-I C4 5E00	Hudrogol of

Spare parts

28FS300S=LG4-4U00	Textile electrode adapter set, 45 mm
28FS300S=LG3-4A00	Strap cover, lower leg cuff
28FS300S=LG4-5E00	Hydrogel electrode adapter set 45 mm
28FS300S	Inlays
28FS300S=LG3-5L00	Cable cover (for adapter sets)
28FS300S=LG3-6500	Small electrode adapter set, 36 mm
28FS300S	Small quick fit electrode
28FS300S	Quick fit electrode
28FS300S	Round textile electrode
28FS300S	Steering electrode
28FS300S=20-0004	Stimulation tester
28KS300S	Cover for thigh cuff
28KS300S=L3P-5D00	Textile electrode for thigh, offset
28KS300S=L4P-4A00	Strap cover, thigh cuff

28KS300S=L4P-8200 Strap holder for thigh cuff



Information material

646D507=EN_INT	Neurexa line – information for practitioners
646F340=EN_INT	Stroke indication matrix
647G601	8165 Instructions for use

Genu Neurexa

Reference number 8165

Knee guiding orthosis for the prevention of hyperextension, primarily following a stroke.

Features and benefits

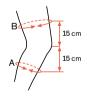
- Three-point principle, straps with guaranteed tensile strength, range of motion for splints can be limited, and/or continuously variable cross-strap against hyperextension
 - Counteracts hyperextension of the knee joint during the stance phase; hyperextension strap makes the brace suitable for gait training in therapy
- Brace splint joints adjustable in 10° increments
 - Limits extension and flexion of the knee joint, resulting in pressure distribution, not limited to the hyperextension strap but can also be assumed by extension stops.
- · Climate-regulating material
- High acceptance and wearer comfort
- · Front closure
 - Several alternatives for applying the brace
- Machine washable at 40 °C
 - Hygienic

Indications

- Paresis of leg muscles resulting in hyperextension of the knee following
 - Stroke
 - Intervertebral disc prolapse in the lumbar spine
 - Peripheral nerve damage

Modes of action

- · Supports and stabilises the knee joint
- Improves proprioception
- Supports sensorimotor function
- Prevents hyperextension
- · Promotes the reduction of oedemas and haematomas
- · Can relieve pain



Article number	For size	Colour	Lower leg circumference A	Thigh circumference B
8165=XS-7	XS	Black	32 - 35	38 - 42
8165=XS-9	XS	Beige	32 - 35	38 - 42
8165=S-7	S	Black	35 - 38	42 - 46
8165=S-9	S	Beige	35 - 38	42 - 46
8165=M-7	М	Black	38 - 41	46 - 50
8165=M-9	М	Beige	38 - 41	46 - 50
8165=L-7	L	Black	41 - 44	50 - 54
8165=L-9	L	Beige	41 - 44	50 - 54
8165=XL-7	XL	Black	44 - 48	54 - 58
8165=XL-9	XL	Beige	44 - 48	54 - 58



Information material

646D1126=EN_INT	5065N/28P30 information for practitioners
646D507=EN_INT	Neurexa line – information for practitioners
646D1251=EN_INT	Upper limb stroke information for practitioners
646H15=EN_INT	Stroke user information
646D792=EN_INT	Mobilisation following a stroke
646F340=EN_INT	Stroke indication matrix
647G1282=ALL_INT	28P30 Instructions for use

Accessories

28P31	Hand support rest for the Manu
	Neurexa plus

Further information on accessories and spare parts is found in section 8.

Manu Neurexa plus

Reference number 28P30

Wrist stabilisation orthosis with adjustable wrist joint, can be combined with hand support rest and Omo Neurexa plus.

Features and benefits

- · Only one universal size and side
 - Easy to position and adapt
- Can be combined with the 5065N=* Omo Neurexa plus without using tools
 - Improved effect
- Can be combined with the 28P31 hand support rest without using tools
- Can also be worn as a positioning orthosis
- High-quality TriTech climate fabric
- High wearer comfort
- Flexible fitting

Indications

- Incomplete paralysis (paresis) of the forearm and hand musculature, for example due to hemiplegia following a stroke
- Intervertebral disc prolapse in the cervical spine
- Injury of the brachial plexus

Modes of action

- Relieves the wrist in a continuously variable functional position
- Limits the range of motion of the wrist in the palmar direction
- Holds the hand with either palmar or dorsal support
- Supports gripping ability
- · Can prevent malpositions
- Suitable for overnight positioning in combination with the 28P31 hand support rest
- Increased effectiveness for repositioning of the shoulder in combination with the $5065\,N=^*$ Omo Neurexa plus
- Can relieve pain

Article number	For size
28P30	Universal



Information material

646D1126=EN_INT	5065N/28P30 information for practitioners
646D507=EN_INT	Neurexa line – information for practitioners
646D1251=EN_INT	Upper limb stroke information for practitioners
646H15=EN_INT	Stroke user information
646D792=EN_INT	Mobilisation following a stroke
646F340=EN_INT	Stroke indication matrix
647G1260	5065N Donning guide
647G1224	5065N Instructions for use

Omo Neurexa plus

Reference number 5065N

Shoulder orthosis, stabilises and relieves the paretic shoulder.

Features and benefits

- · Special orthosis design
 - Can be put on independently with one hand
- · Design permits re-alignment of the humeral head
 - Reduces pain; proven to improve gait pattern
- Forearm and shoulder sections with silicone strips on the inside
- Best possible positioning and firm fit, optimised transmission of tensile forces
- Various lengths of traction elements included in scope of delivery
 - Individual adaptation to various user heights
- Can be combined with the 28P30 Manu Neurexa plus without using tools
- Improved effect
- · TriTech climate-regulating material
 - High acceptance and wearer comfort
- Machine washable at 40°
 - Hygienic

Indications

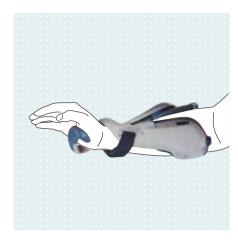
- Flaccid and painful restriction of movement in the shoulder and arm musculature
 - Hemiparesis
 - Plexus injury (lesion)
 - Peripheral nerve damage to the cervical spine
 - Neurologisch bedingte Subluxation der Schulter

Modes of action

- · Realigns the humeral head in the socket
- Improves body posture due to better sensorimotor control, resulting in a more physiological gait pattern
- Supports the arm position in extension with slight exterior rotation
- · Reduces spasticity of the upper limbs
- · Can relieve pain



Article number	For size	Side	Colour	Chest circumference	
5065N=L-XXS-7	XXS	left (L)	Black	73 - 78 cm	
5065N=R-XXS-7	XXS	right (R)	Black	73 - 78 cm	
5065N=L-XS-7	XS	left (L)	Black	79 - 86 cm	
5065N=R-XS-7	XS	right (R)	Black	79 - 86 cm	
5065N=L-S-7	S	left (L)	Black	87 - 94 cm	
5065N=R-S-7	S	right (R)	Black	87 - 94 cm	
5065N=L-M-7	М	left (L)	Black	96 - 102 cm	
5065N=R-M-7	М	right (R)	Black	96 - 102 cm	
5065N=L-L-7	L	left (L)	Black	103 - 110 cm	
5065N=R-L-7	L	right (R)	Black	103 - 110 cm	
5065N=L-XL-7	XL	left (L)	Black	111 - 118 cm	
5065N=R-XL-7	XL	right (R)	Black	111 - 118 cm	



Information material

646D1251=EN_INT	Upper limb stroke information for practitioners
646D1243=EN_INT	FES information for practitioners
646D792=EN_INT	Mobilisation following a stroke
646F340=EN_INT	Stroke indication matrix
647G1400=EN	H200 Wireless system quick reference guide (user)
647G1401=EN	H200 Wireless system quick reference guide (practitioners)
647G1396=EN	H200 Wireless system instructions for use

Spare parts

Spare parts	
28PS200S	H200 Wireless orthosis
28PS200S=H2W-5D00	H200 Wireless textile electrodes
28PS200S	Set of mounting plates
28PS200S	FPL panel
28PS200S=HR2-5K00	Wrist loop
28PS200S	Wrist pad
28PS200S	Wrist pad covers
28PS200S	Ball of thumb supports
28PS200S	Screw for wrist pad
28PS200S=HR2-4C00	Screws for ball of thumb support
28PS200S	FPL panel screw
28PS200S=L3P-5G00	H200 Wireless system charger
28PS200S=LG3-5C00	Y system charging cable
28PS200S	Clinician programmer connection cable

Accessories

28PS200A=20-0007	Belt pouch for remote control
28PS200A	Flexor attachment plate
28PS200A=H2W-5600	H200 Wireless remote control
28PS200A=20-0005	Carrying strap for remote control
28PS200A=LG3-5H00	Wrist loop for remote control
28PS200S	Set of mounting plates
28PS200A	Extensor attachment plate

Further information on accessories and spare parts is found in section 8.

Exclusive Distributor for



H200 Wireless

Reference number 28PS200

Based on functional electrical stimulation, the H200 Wireless can improve the hand's active range of motion and provide support for simple grasping movements in everyday life.

Features and benefits

- · Easy one-hand operation
 - Independent use by the patient
- Remote control for selecting the stimulation program
- Fast switching from functional hand mode to training mode
- Functional electrical stimulation of the hand
 - Improves and utilises hand function
- · Regular training possible with training mode
 - Counteracts spasticity, rebuilds musculature
- Training mode
 - Expands active range of motion

Indications

- Stroke
- Brain injuries (craniocerebral trauma)
- · Incomplete spinal cord injury
- · Neurological disorders

Modes of action

· An electrical stimulation impulse causes the forearm musculature to contract, lifting or opening the hand



Article number	For size	Side	Dimension A	Dimension B	Dimension C
28PS200=L-S	s	left (L)	Approx. 14.5–20 cm	Approx. 17–20 cm	> 24 cm
28PS200=R-S	S	right (R)	Approx. 14.5–20 cm	Approx. 17-20 cm	> 24 cm
28PS200=L-M	М	left (L)	Approx. 14.5–20 cm	> 20 cm	> 24 cm
28PS200=R-M	М	right (R)	Approx. 14.5–20 cm	> 20 cm	> 24 cm
28PS200=L-L	L	left (L)	Approx. 17–25 cm	> 20 cm	< 24 cm
28PS200=R-L	L	right (R)	Approx. 17–25 cm	> 20 cm	< 24 cm





Ref. number	Product name	Image	Short description	Page
28T1N	WalkOn FIT KIT	MO	A WalkOn FIT KIT can be used to test the function of the orthosis. It consists of four test orthoses including pads and a bag.	150
28T2	WalkOn Flex FIT KIT	770	A WalkOn FIT KIT can be used to test the function of the orthosis. It consists of four test orthoses including pads and a bag.	150
28T3	WalkOn Reaction FIT KIT	32	A WalkOn Reaction FIT KIT can be used to test the function of the orthosis. This consists of eight trial orthoses including pads and bags.	150
28T4	WalkOn Reaction plus FIT KIT	10	A WalkOn Reaction FIT KIT can be used to test the function of the orthosis. It consists of eight test orthoses including pads and a bag.	150
28T5	WalkOn Reaction junior FIT KIT	20	A WalkOn Reaction junior FIT KIT can be used to test the function of the orthosis. This consists of eight trial orthoses including pads and bags.	151
60R300=FIT-KIT	Dyneva FIT KIT	(7)	A Dyneva FIT KIT can be used to test the function of the orthosis. This consists of upper and lower tube frames in all sizes, two abdominal pads as well as a measuring tool.	151
50T1	Agilium Freestep Classic FIT KIT		The FIT KIT can be used to test how the Agilium Freestep Classic works. This consists of four test orthoses.	151
50T2	Agilium Freestep 2.0 FIT KIT		The FIT KIT can be used to test how the Agilium Freestep 2.0 works. This consists of four test orthoses.	151
8FS100S	L100 Go cuff		The cuff is a spare part for the L100 Go.	152
28FS300A	Foot sensor	de.	The foot sensor is available in a standard and a long version, and serves as a spare part for the L300 Go.	152
28FS300A= _G3-5K00	Adhesive pads for foot sensor		The adhesive pads for the foot sensor are a spare part for the L300 Go.	152
28FS300A= _G4-5200	Remote control		The remote control is used as a spare part for the L300 Go.	152
28FS300A- .G4-5201	Protective cover for remote control		The protective cover for the remote control serves as a spare part for the L300 Go.	152
28FS300S	Hydrogel electrode	00	The hydrogel electrode is used as a spare part for the L300 Go and L100 Go.	153
8FS300S	Inlays	40	The inlays are spare parts for the L300 Go and L100 Go.	153
28FS300S	Small quick fit electrode	8	The small Quick Fit electrode serves as a spare part for size S of the L300 Go.	153
28FS300S	Quick fit electrode	8	The quick fit electrode is used as a spare part for L300 Go and L100 Go.	153
28FS300S	Round textile electrode	•	The round textile electrode is used as a spare part for the L300 Go and L100 Go.	154
28FS300S	Steering electrode		The steering electrode is used as a spare part for the L300 Go.	154

Ref. number	Product name	Image	Short description	Page
28FS300S	Lower leg FS strap	18	The lower leg strap is a used as a spare part for the L300 Go.	154
28FS300S	Lower leg cuff		The lower leg cuff is a spare part for the L300 Go.	154
28FS300S= 20-0004	Stimulation tester	و و	The stimulation tester is a spare part for the L300 Go and L100 Go.	155
28FS300S= 20-0005	Carrying strap for remote control	9	The neck strap is used as a spare part for the remote control of the L300 Go.	160
28FS300S= _G3-4900	Fitting cable	*	The fitting cable is a spare part for the L300 Go and L100 Go.	155
28FS300S= _G3-4A00	Strap cover, lower leg cuff		The strap covers for the lower leg cuff are accessories for the L100 Go and L300 Go.	155
28FS300S= _G3-5L00	Cable cover (for adapter sets)		The cable cover for the adapter set is used as a spare part for the L300 Go and L100 Go.	155
28FS300S= LG3-6500	Small electrode adapter set, 36 mm	000	The small electrode adapter set is used as a spare part for the L300 Go and L100 Go.	156
28FS300S= _G4-4U00	Textile electrode adapter set, 45 mm	60	The textile electrode adapter set is a spare part for the L300 Go and L100 Go.	156
28FS300S= LG4-5300	Stimulator/EPG		The stimulator/ EPG is a spare part for the L300 Go and L100 Go.	156
28FS300S= _G4-5E00	Hydrogel electrode adapter set, 45 mm	ಿ	The hydrogel electrode adapter set is used as a spare part for the L300 Go and L100 Go.	156
28FS300S= _G4-7100	Magnetic charging cable		The magnetic charging cable is used as a spare part for the L300 Go and L100 Go.	156
28FS300S= LG4-7200	System charger with charging adapters	•	The system charger with charging adapters is a spare part for the L300 Go and L100 Go.	157
28FS300S= _G4-BT01	Bluetooth dongle	6	The Bluetooth dongle is used as a spare part for the L300 Go and L100 Go.	157
28KS300S	Cover for thigh cuff	-	Cover as an option for the thigh cuff for the L300 Go Upgrade and Stand Alone	157
28KS300S	Thigh strap incl. buckles		The thigh strap set is used as a spare part for the L300 Go System Plus Upgrade and Stand Alone.	157
28KS300S	Thigh cuff	3	The thigh cuff is used as a spare part for the L300 Go.	158
28KS300S= _3P-5D00	Textile electrode for thigh, offset	8	The offset textile electrodes are options for the L300 Go System Plus Upgrade and Stand Alone.	158
28KS300S= _4P-4A00	Strap cover, thigh cuff		The strap covers for the thigh are used as spare parts for the L300 Go.	158

Ref. number	Product name	Image	Short description	Page
28KS300S= L4P-5300	Stimulator/EPG, peripher	-	The peripheral stimulator is a spare part for the 28KS300 L300 Go Upgrade system.	158
28KS300S= L4P-5D00	Textile electrode for thigh, central	8	The central textile electrode is an option for the L300 Go System Plus Upgrade and Stand Alone.	158
28KS300S= L4P-8200	Strap holder for thigh cuff	-	The strap holder for the thigh cuff is used as an option for the L300 Go System Plus Upgrade and Stand Alone.	159
28P31	Hand support rest for the Manu Neurexa plus	&	The optional hand support rest provides support for the fingers and hand in addition to the fitting with the Manu Neurexa plus. Particularly intended for use during therapy or at night as a night positioning orthosis.	159
28PS200A	Flexor attachment plate		Flexor attachment plate for H200 Wireless	159
28PS200A	Extensor attachment plate		The extensor attachment plate is a spare part for the H200 Wireless.	160
28PS200A= 20-0005	Carrying strap for remote control		Neck strap for remote control for H200 Wireless	160
28PS200A= 20-0007	Belt pouch for remote control		Belt pouch for the remote control of the H200 Wireless	160
28PS200A= H2W-5600	H200 Wireless remote control		Remote control for the H200 Wireless	161
28PS200A= LG3-5H00	Wrist loop for remote control	D	Wrist loop for the remote control for the H200 Wireless	161
28PS200S	Set of mounting plates	468	The set of mounting plates is a spare part for the H200 Wireless.	161
28PS200S	Clinician programmer connection cable	5	Connection cable for H200 Wireless clinician programmer	161
28PS200S	Ball of thumb supports	83	The ball of thumb supports are spare parts for the H200 Wireless.	162
28PS200S	FPL panel	(o)	The electrode holder close to the wrist is a spare part for the H200 Wireless.	162
28PS200S	FPL panel screw	4	The FPL panel screw is a spare part for the H200 Wireless.	162
28PS200S	H200 Wireless orthosis	1/2	The H200 Wireless orthosis is a spare part for the H200 Wireless.	162
28PS200S	Wrist pad		The wrist pads are spare parts for the H200 Wireless.	163
28PS200S	Wrist pad covers		The wrist pad covers are spare parts for the H200 Wireless.	163
28PS200S	Screw for wrist pad	**** *	The screw for the wrist pad is a spare part for the H200 Wireless.	163

Ref. number	Product name	Image	Short description	Page
28PS200S=20- 0014	Clinician's programmer charger + adapter	-m	The charger and the adapter are spare parts for the clinician programmer.	163
28PS200S= H2W-5D00	H200 Wireless textile electrodes	1	Textile electrodes for the H200 Wireless	164
28PS200S= HR2-4C00	Screws for ball of thumb support	* #	The screws for the ball of thumb support are a spare part for the H200 Wireless.	164
28PS200S= HR2-5K00	Wrist loop		The wrist loop is a spare part for the H200 Wireless.	164
28PS200S= _3P-5G00	H200 Wireless system charger		The H200 Wireless system charger is a spare part for the H200 Wireless.	164
28PS200S= LG3-5C00	Y system charging cable	(O)	The Y system charger cable is a spare part for the H200 Wireless.	164
28Z10	Lateral pronation strap	入	A 28Z10 pronation strap can be used as an additional option to counteract spastic supination of the foot.	165
29A222	Exterior rotation kit for Omo Immobil	13.17.17	The 50A10 can be expanded with this service part for immobilisation of the shoulder in exterior rotation.	165
29C21	Replacement pad set for Smartspine universal collar	05	Replacement pad set for Smartspine universal collar.	165
29K110	Service set for Genu Arexa	3	The service kit of the Genu Arexa includes spare pads, spare straps and the stop set, among other things.	166
29K129	Sports cover for Patella Pro	1	The sports cover completely covers the Patella Pro so it can be used in contact sports.	166
29K182	Service set for Xeleton		The service kit for the Xeleton includes spare pads, spare straps and the stop set, among other things.	167
29K191	Service set for Xeleton for CI instabilities	IA.	The service kit includes a front thigh strap for treating CI instabilities.	168
29K192	Service set for Xeleton for PCL instabilities	TT	The service kit consists of additional screws for converting the straps for PCL instabilities.	168
29K193	Undergarment for Xeleton	*	The underlayer can be used to protect especially sensitive skin.	168
29K194	Cover for Xeleton		The sports cover completely covers the Xeleton so it can be used in contact sports.	169
29K269	Spare set of screws for Agilium Freestep 2.0	00 14 00	The spare part set for the Agilium Freestep 2.0 consists of a pair of screws.	169
29K270	Spare set of pads Agilium Freestep 2.0	mi	The spare part set consists of a calf pad, calf strap and hook-and-loop patches.	169
29K283	Patella support		The patella support is a spare part for the Patella Pro.	169

Ref. number	Product name	Image	Short description	Page
29K284	Strap set for Patella Pro	90	The strap set can be used for additional fixation of the Patella Pro.	170
29K309	Mesh fabric for Agilium Freestep Classic		The mesh fabric is a spare part for the Agilium Freestep Classic.	170
29K310	Customisable strap for Agilium Freestep Classic	7	The customisable strap is a spare part for the Agilium Freestep Classic.	170
29K311	Strap pad for Agilium Freestep Classic		The spare part set for the Agilium Freestep Classic consists of a belt pad.	171
29K312	Spare set of screws for Agilium Freestep Classic	► ○ ○	The spare part set consists of a pair of screws for the Agilium Freestep Classic.	171
29K316	Pad and tibia pad for Agilium Reactive	10 ::	The Agilium Reactive spare part set consists of the pad and tibia pad.	171
29K317	Strap- and padding set Agilium Reactive	1	The Agilium Reactive spare part set consists of spare straps and spare pads.	171
29L95	Shoulder harness closure for Tubingen hip flexion and abduction orthosis	*	The shoulder harness closure is a spare part for the Tubingen hip flexion and abduction orthosis.	172
9L99-1	Shoulder pad set for Tubingen hip flexion and abduction orthosis		The shoulder pad kit consists of shoulder pads as a spare part for the Tubingen hip flexion and abduction orthosis.	172
29L103	Abduction unit for hip abduction orthosis	4	The abduction unit is a spare part for the hip abduction orthosis.	172
29L106	Textile cover for thigh shells for Tubingen hip flexion and abduction orthosis	II	The textile cover for thigh shells is an accessory for the Tubingen hip flexion and abduction orthosis.	172
29R244	Pad set for 28R16 hyperextension orthosis		The set of pads for the hyperextension orthosis 28R16 consists of spare padding.	173
29R260	Shoulder strap for Dorso Osteo Care		The shoulder straps are a spare part for Dorso Osteo Care.	173
29R261	Abdominal pad for Dorso Osteo Care		Abdominal pad is a spare part for Dorso Osteo Care.	173
29R331	Sternal pad for Dorso Arexa		The sternal pad is a spare part for the Dorso Arexa.	173
29R343	Pad for back orthoses		The pad is suitable for use with Lumbo Carezza and Lumbo Direxa back orthoses.	174
29R351	Waistband for Dorso Arexa		The waistband is a spare part for Dorso Arexa.	174
29R390	Frame pad for Dyneva/Dyneva light	7	Extra padding for the tube frame of the Dyneva/Dyneva light.	174
29R393	Pad set for Dyneva/Dyneva light		The set of pads for the Dyneva/Dyneva light consists of spare padding for the shoulder pads and the sacral pad.	174

Ref. number	Product name	Image	Short description	Page
29R395	Abdominal pad for Dyneva light		Die Bauchpelotte ist ein Ersatzteil für Dyneva light und in 3 Größen verfügbar.	174
29R396	Clip set for Dyneva/Dyneva light	三 百 市	The clip set consists of two spare clips for the Dyneva/Dyneva light.	175
29R397	Side panel set for abdominal belt for Dyneva	I	The abdominal strap of the Dyneva can be extended with the additional side panels.	175
29R398	Strap guide loop set for Dyneva/Dyneva light	7.	Strap guide loops as spare parts for the Dyneva/Dyneva light	175
29R414	Lower tube frame		The Dyneva and Dyneva light can be individually adapted to users' anatomical conditions by exchanging the lower tubular frame (one size smaller or larger).	175
29S1	Hook-and-loop closure		Hook-and-loop closure for Malleo Neurexa pro and Dyna Ankle.	176
29S2	Strap piece		Strap piece for Malleo Neurexa pro and Dyna Ankle	176
29S24	Calf pad		The calf pad is a spare part for the Malleo Neurexa pro.	176
29S35	Heel wedges in 15°/30° for Walker, high		Heel wedges in 15°/30° as inserts for the Malleo Immobil Air Walker, high and Infinity Air Walker, high. For the right and left sides, respectively.	177
29S38	Rain cover for Walker, high	J	Rain cover for Malleo Immobil Air Walker, high.	177
29S39	Rain cover for Walker, low	l	Rain cover for Malleo Immobil Air Walker, low/Malleo Immobil Walker, low/Infinity Air Walker, low.	177
29S45	Night cover for Walker	L	The night cover is suitable for the Malleo Immobil Walker, Malleo Immobil Air Walker and Infinity Air Walker.	178
29S46	Gel pad set for Malleo Direxa Stirrup	*	Gel-Pad Set zur Kühlung des Sprunggelenks in der Akutphase.	178
29S47	Heel wedges for Walker, high	56566	The 10°/16°/22° heel wedges are suitable for the Infinity Air Walker, high and Malleo Immobil Air Walker, high.	178
29S142	Replacement liner for Malleo Immobil Air Walker, high	1	The spare liner is suitable for the Malleo Immobil Air Walker, high.	179
29S143	Replacement liner for Malleo Immobil Air Walker, low	L	The spare liner is suitable for the Malleo Immobil Air Walker, low.	179
29S191	Replacement liner for Infinity Air Walker, high	l	The spare liner is suitable for the Infinity Air Walker, high.	179
 29S192	Replacement liner for Infinity Air Walker, low		The spare liner is suitable for the Infinity Air Walker, low.	179

Ref. number	Product name	Image	Short description	Page
29U5	Calf pad	5	The calf pad is a spare part for the 28U22 WalkOn Flex.	180
29U23	Shin pad		Shin pad for WalkOn Reaction and WalkOn Reaction plus	180
29U24	Pad incl. hook-and-loop closures	1	Pad for 28U24 and 28U25 incl. hook-and-loop closures	180
29U25	Y-hook-and-loop		The Y-hook-and-loop is a spare part for the 28U24 and 28U25.	181
29U34	Component set		The component set is a spare part for the 28U50 Malleo Neurexa pro.	181
29U70	Pad for GoOn incl. straps and Y-hook-and-loop	1117	The pad including straps and Y-hook-and-loop is a spare part for the GoOn.	181
29U74	Viscoelastic pressure pad		The viscoelastic pressure pad is a spare part for the GoOn.	181
29U90	Calf pad with strap	3	Calf strap with closure for 28U90 ankle-foot orthosis	182
29Y191	Beaded cord for Tubingen hip flexion and abduction orthosis		The Beaded cord is a spare part for Tubingen hip flexion and abduction orthosis	182
4003	Aluminium bar, short		The aluminium bar is suitable for the 4142, 4143, 4146 and 4055.	182
4014	Plastic splint, hard, 18 cm		The plastic bar is suitable for the 4058 and 4088.	183
504K8	Clip studs for Dorso Osteo Care		Clip studs as spare part for Dorso Osteo Care	183
623Z39	Calf pad	5	WalkOn calf pad	183
743E10	Measuring tool for Dyneva	1	Measuring tool for size selection of Dyneva and Dyneva light	183

Notes

Fit Kits



WalkOn FIT KIT

Reference number 28T1N

A WalkOn FIT KIT can be used to test the function of the orthosis. It consists of four test orthoses including pads and a bag.

Technical data

Article number	Accessories for	Side	Shoe size
28T1N	28U23 WalkOn Trimable 28U11 WalkOn	left (L) right (R)	36 - 48



WalkOn Flex FIT KIT

Reference number 28T2

A WalkOn FIT KIT can be used to test the function of the orthosis. It consists of four test orthoses including pads and a bag.

Technical data

Article number	Accessories for	Side	Shoe size
28T2	28U22 WalkOn Flex	left (L) right (R)	36 – 48
		0 1 7	



WalkOn Reaction FIT KIT

Reference number 28T3

A WalkOn Reaction FIT KIT can be used to test the function of the orthosis. This consists of eight trial orthoses including pads and bags.

Technical data

Article number	Accessories for	Side	Shoe size
28T3	28U24 WalkOn Reaction	left (L) right (R)	36 - 48



WalkOn Reaction plus FIT KIT

Reference number 28T4

A WalkOn Reaction FIT KIT can be used to test the function of the orthosis. It consists of eight test orthoses including pads and a bag.

Article number	Accessories for	Side	Shoe size
28T4	28U25 WalkOn Reaction	left (L)	36-48
	plus	right (R)	



WalkOn Reaction junior FIT KIT

Reference number 28T5

A WalkOn Reaction junior FIT KIT can be used to test the function of the orthosis. This consists of eight trial orthoses including pads and bags.

Technical data

Article number	Accessories for	Side	Shoe size
28T4	28U25 WalkOn Reaction	left (L) right (R)	36-48



Dyneva FIT KIT

Reference number 50R300=FIT-KIT

A Dyneva FIT KIT can be used to test the function of the orthosis. This consists of upper and lower tube frames in all sizes, two abdominal pads as well as a measuring tool.

Technical data

Article number

50R300=FIT-KIT



Agilium Freestep Classic FIT KIT

Reference number 50T1

The FIT KIT can be used to test how the Agilium Freestep Classic works. This consists of four test orthoses.

Technical data

Article number

50T1



Agilium Freestep 2.0 FIT KIT

Reference number 50T2

The FIT KIT can be used to test how the Agilium Freestep 2.0 works. This consists of four test orthoses.

Technical data

Article number

50T1



L100 Go cuff

Reference number 28FS100S

The cuff is a spare part for the L100 Go.

Technical data

Article number	Side
28FS100S=LG1-5X01	left (L)
28FS100S=LG1-5Y01	right (R)



Foot sensor

Reference number 28FS300A

The foot sensor is available in a standard and a long version, and serves as a spare part for the L300 Go.

Technical data

Article number	Size
28FS300A=LG4-5400	Standard
28FS300A=LG4-5500	Long



Adhesive pads for foot sensor

Reference number 28FS300A=LG3-5K00

The adhesive pads for the foot sensor are a spare part for the L300 Go.

Technical data

Article number	Package contents
28FS300A=LG3-5K00	2 pieces




Remote control

Reference number 28FS300A=LG4-5200

The remote control is used as a spare part for the L300 Go.

Technical data

Article number		
28FS300A=LG4-5200		



Protective cover for remote control

Reference number 28FS300A-LG4-5201

The protective cover for the remote control serves as a spare part for the L300 Go.

Article number
28FS300A=LG4-5201



Hydrogel electrode

Reference number 28FS300S

The hydrogel electrode is used as a spare part for the L300 Go and L100 Go.

Technical data

Article number	Size
	45 mm
28FS300S=LG3-6700	36 mm



Inlays

Reference number 28FS300S

The inlays are spare parts for the L300 Go and L100 Go.

Technical data

Article number	Size	Side
28FS300S=LG3-6A10	small	right (R)
28FS300S=LG3-6B10	small	left (L)
28FS300S=LG4-4R00	Standard	right (R)
28FS300S=LG4-4T00	Standard	left (L)



Small quick fit electrode

Reference number 28FS300S

The small Quick Fit electrode serves as a spare part for size S of the L300 Go.

Technical data

Article number	Description
28FS300S=LG3-6800	Small quick fit electrode A (standard)
28FS300S=LG3-6900	Small quick fit electrode B



Ouick fit electrode

Reference number 28FS300S

The quick fit electrode is used as a spare part for L300 Go and L100 Go.

Article number	Side
28FS300S=LG4-1100	left (L)
28FS300S=LG4-1000	right (R)



Round textile electrode

Reference number 28FS300S

The round textile electrode is used as a spare part for the L300 Go and L100 Go.

Technical data

Article number	Size	Diameter
28FS300S=LG3-6600	36 mm	36 mm
28FS300S=LG3-4V00	45 mm	45 mm



Steering electrode

Reference number 28FS300S

The steering electrode is used as a spare part for the L300 Go.

Technical data

Article number	Side
28FS300S=SCE-1100	left (L)
28FS300S=SCE-1000	right (R)



Lower leg FS strap

Reference number 28FS300S

The lower leg strap is a used as a spare part for the L300 Go.

Technical data

Article number	For size
28FS300S=LG4-5S00	Universal
28FS300S=LG4-5900	S
28FS300S=LG4-5A00	М
28FS300S=LG4-5B00	L
28FS300S=LG4-6300	XS
28FS300S=LG4-6400	XXS



Lower leg cuff

Reference number 28FS300S

The lower leg cuff is a spare part for the L300 Go.

Article number	Side	For size
28FS300S=LG4-6200	left (L)	S
28FS300S=LG4-6100	right (R)	S
28FS300S=LG4-5800	left (L)	L
28FS300S=LG4-5700	right (R)	L



Stimulation tester

Reference number 28FS300S=20-0004

The stimulation tester is a spare part for the L300 Go and L100 Go.

Technical data

Article number

28FS300S=20-0004



Carrying strap for remote control

Reference number 28FS300S=20-0005

The neck strap is used as a spare part for the remote control of the L300 Go.

Technical data

Article number

28FS300S=20-0005



Fitting cable

Reference number 28FS300S=LG3-4900

The fitting cable is a spare part for the L300 Go and L100 Go.

Technical data

Article number

28FS300S=LG3-4900



Strap cover, lower leg cuff

Reference number 28FS300S=LG3-4A00

The strap covers for the lower leg cuff are accessories for the L100 Go and L300 Go.

Technical data

Article number	Package contents
28FS300S=LG3-4A00	20 pieces



Cable cover (for adapter sets)


Reference number 28FS300S=LG3-5L00

The cable cover for the adapter set is used as a spare part for the L300 Go and L100 Go.

Technical data

Article number

28FS300S=LG3-5L00



Small electrode adapter set, 36 mm

Reference number 28FS300S=LG3-6500

The small electrode adapter set is used as a spare part for the L300 Go and L100 Go.

Technical data

Article number

28FS300S=LG3-6500



Textile electrode adapter set, 45 mm

Reference number 28FS300S=LG4-4U00

The textile electrode adapter set is a spare part for the L300 Go and L100 Go.

Technical data

Article number

28FS300S=LG4-4U00



Stimulator/EPG

Reference number 28FS300S=LG4-5300

The stimulator/ EPG is a spare part for the L300 Go and L100 Go.

Technical data

Article number

28FS300S=LG4-5300



Hydrogel electrode adapter set, 45 mm

Reference number 28FS300S=LG4-5E00

The hydrogel electrode adapter set is used as a spare part for the L300 Go and L100 Go.

Technical data

Article number

28FS300S=LG4-5E00



Magnetic charging cable

Reference number 28FS300S=LG4-7100

The magnetic charging cable is used as a spare part for the L300 Go and L100 Go.

Technical data

Article number

28FS300S=LG4-7100



System charger with charging adapters

Reference number 28FS300S=LG4-7200

The system charger with charging adapters is a spare part for the L300 Go and L100 Go.

Technical data

Article number
28FS300S=LG4-7200



Bluetooth dongle

Reference number 28FS300S=LG4-BT01

The Bluetooth dongle is used as a spare part for the L300 Go and L100 Go.

Technical data

Article number
28FS300S=LG4-BT01



Cover for thigh cuff

Reference number 28KS300S

Cover as an option for the thigh cuff for the L300 Go Upgrade and Stand Alone

Technical data

Article number	Side
28KS300S=L4P-8100	left (L)
28KS300S=L4P-8000	right (R)



Thigh strap incl. buckles

Reference number 28KS300S

The thigh strap set is used as a spare part for the L300 Go System Plus Upgrade and Stand Alone.

Article number	Size
28KS300S=L4P-7000	small
28KS300S=L4P-7100	medium
28KS300S=L4P-7200	large



Thigh cuff

Reference number 28KS300S

The thigh cuff is used as a spare part for the L300 Go.

Technical data

Article number	Side
28KS300S=L4P-5400	left (L)
28KS300S=L4P-5500	right (R)




Textile electrode for thigh, offset

Reference number 28KS300S=L3P-5D00

The offset textile electrodes are options for the L300 Go System Plus Upgrade and Stand

Technical data

Article number	
28KS300S=L3P-5D00	



Strap cover, thigh cuff

Reference number 28KS300S=L4P-4A00

The strap covers for the thigh are used as spare parts for the L300 Go.

Technical data

Article number	Package contents	
28KS300S=L4P-4A00	10 pieces	
***************************************	***************************************	




Stimulator/EPG, peripher

Reference number 28KS300S=L4P-5300

The peripheral stimulator is a spare part for the 28KS300 L300 Go Upgrade system.

Technical data

Article number		
28KS300S=L4P-5300		



Textile electrode for thigh, central

Reference number 28KS300S=L4P-5D00

The central textile electrode is an option for the L300 Go System Plus Upgrade and Stand

Article number
28KS300S=L4P-5D00



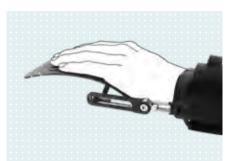
Strap holder for thigh cuff

Reference number 28KS300S=L4P-8200

The strap holder for the thigh cuff is used as an option for the L300 Go System Plus Upgrade and Stand Alone.

Technical data

Article number	
28KS300S=L4P-82	n




Hand support rest for the Manu Neurexa plus

Reference number 28P31

The optional hand support rest provides support for the fingers and hand in addition to the fitting with the Manu Neurexa plus. Particularly intended for use during therapy or at night as a night positioning orthosis.

Technical data

Reference number	For size
28P31	Universal



Flexor attachment plate

Reference number 28PS200A

Flexor attachment plate for H200 Wireless

Article number			
	For size	Side	
28PS200A=HR2-7400	S/M	right (R)	
28PS200A=HR2-7500	S/M	right (R)	
28PS200A=HR2-7600	S/M	right (R)	
28PS200A=HR2-7B00	S/M	left (L)	
28PS200A=HR2-7C00	S/M	left (L)	
28PS200A=HR2-7D00	S/M	left (L)	
28PS200A=HR2-7J00	L	right (R)	
28PS200A=HR2-7K00	L	right (R)	
28PS200A=HR2-7L00	L	right (R)	
28PS200A=HR2-7T00	L	left (L)	
28PS200A=HR2-7U00	L	left (L)	
28PS200A=HR2-7V00	L	left (L)	




Extensor attachment plate

Reference number 28PS200A

The extensor attachment plate is a spare part for the H200 Wireless.

Technical data

Side
right (R)
right (R)
right (R)
right (R)
left (L)
left (L)
left (L)
right (R)
left (L)
left (L)
left (L)
right (R)




Carrying strap for remote control

Reference number 28PS200A=20-0005

Neck strap for remote control for H200 Wireless

Technical data

Article number	
28PS200A=20-0005	



Belt pouch for remote control

Reference number 28PS200A=20-0007

Belt pouch for the remote control of the H200 Wireless

Article number
28PS200A=20-0007



H200 Wireless remote control

Reference number 28PS200A=H2W-5600

Remote control for the H200 Wireless

Technical data

Article number

28PS200A=H2W-5600



Wrist loop for remote control

Reference number 28PS200A=LG3-5H00

Wrist loop for the remote control for the H200 Wireless

Technical data

Article number

28PS200A=LG3-5H00




Set of mounting plates

Reference number 28PS200S

The set of mounting plates is a spare part for the H200 Wireless.

Technical data

Article number	For size	Side
28PS200S=HR2-4200	S/M	left (L)
28PS200S=HR2-4300	S/M	right (R)
28PS200S=HR2-4400	L	left (L)
28PS200S=HR2-4500	L	right (R)



Clinician programmer connection cable

Reference number 28PS200S

Connection cable for H200 Wireless clinician programmer

Article number	
28PS200S=20-0013	
28PS200S=HR2-5J00	
28PS200S=LG3-5D00	



Ball of thumb supports

Reference number 28PS200S

The ball of thumb supports are spare parts for the H200 Wireless.

Technical data

Article number	For size	Size	Side
28PS200S=HR2-6A00	S/M	medium	left (L)
28PS200S=HR2-6B00	S/M	large	left (L)
28PS200S=HR2-6C00	S/M	medium	right (R)
28PS200S=HR2-6D00	S/M	large	right (R)



FPL panel

Reference number 28PS200S

The electrode holder close to the wrist is a spare part for the H200 Wireless.

Technical data

Article number	For size	Side
28PS200S=H2W-6300	S/M	right (R)
28PS200S=H2W-6400	S/M	left (L)
28PS200S=H2W-6500	L	right (R)
28PS200S=H2W-6600	L	left (L)



FPL panel screw

Reference number 28PS200S

The FPL panel screw is a spare part for the H200 Wireless.

Technical data

Article number	For size
28PS200S=HR2-4900	S/M
28PS200S=HR2-4800	L




H200 Wireless orthosis

Reference number 28PS200S

The H200 Wireless orthosis is a spare part for the H200 Wireless.

Article number	For size	Side
28PS200S=H2W-5700	<u>s</u>	left (L)
28PS200S=H2W-5800	S	right (R)
28PS200S=H2W-5900	М	left (L)
28PS200S=H2W-5A00	М	right (R)
28PS200S=H2W-5B00	L	left (L)
28PS200S=H2W-5C00	L	right (R)



Wrist pad

Reference number 28PS200S

The wrist pads are spare parts for the H200 Wireless.

Technical data

Article number	For size	Size	Side	—
Article number	— For Size	Size	Side	
28PS200S=HR2-6J00	S/M	Thin	left (L)	
28PS200S=HR2-6M00	S/M	Thin	right (R)	
28PS200S=HR2-6H00	S/M	Medium	left (L)	
28PS200S=HR2-6L00	S/M	Medium	right (R)	
28PS200S=HR2-6G00	S/M	Thick	left (L)	
28PS200S=HR2-6K00	S/M	Thick	right (R)	
28PS200S=HR2-6600	L	Thin	left (L)	
28PS200S=HR2-6900	L	Thin	right (R)	
28PS200S=HR2-6500	L	Medium	left (L)	
28PS200S=HR2-6800	L	Medium	right (R)	
28PS200S=HR2-6400	L	Thick	left (L)	
28PS200S=HR2-6700	L	Thick	right (R)	



Wrist pad covers

Reference number 28PS200S

The wrist pad covers are spare parts for the H200 Wireless.

Technical data

Article number	For size
28PS200S=H2W-6A00	S/M
28PS200S=H2W-6B00	L



Screw for wrist pad

Reference number 28PS200S

The screw for the wrist pad is a spare part for the H200 Wireless.

Technical data

Article number	For size
28PS200S=HR2-4A00	S/M
28PS200S=HR2-4B00	L



Clinician's programmer charger + adapter

Reference number 28PS200S=20-0014

The charger and the adapter are spare parts for the clinician programmer.

Article number
28PS200S=20-0014



H200 Wireless textile electrodes

Reference number 28PS200S=H2W-5D00

Textile electrodes for the H200 Wireless

Technical data

Article number

28PS200S=H2W-5D00



Screws for ball of thumb support

Reference number 28PS200S=HR2-4C00

The screws for the ball of thumb support are a spare part for the H200 Wireless.

Technical data

Article number

28PS200S=HR2-4C00



Wrist loop

Reference number 28PS200S=HR2-5K00

The wrist loop is a spare part for the H200 Wireless.

Technical data

Article number

28PS200S=HR2-5K00



H200 Wireless system charger


Reference number 28PS200S=L3P-5G00

The H200 Wireless system charger is a spare part for the H200 Wireless.

Technical data

Article number

28PS200S=L3P-5G00



Y system charging cable

Reference number 28PS200S=LG3-5C00

The Y system charger cable is a spare part for the H200 Wireless.

Technical data

Article number

28PS200S=LG3-5C00



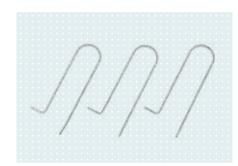
Lateral pronation strap

Reference number 28Z10

A 28Z10 pronation strap can be used as an additional option to counteract spastic supination of the foot.

Technical data

Article number	Spare part/accessories for	For size
28Z10	28U11 WalkOn Universal	
	28U22 WalkOn Flex	
	28U23 WalkOn Trimable	
	28U24 WalkOn Reaction	
	28U25 WalkOn Reaction plus	



Exterior rotation kit for Omo Immobil

Reference number 29A222

The 50A10 can be expanded with this service part for immobilisation of the shoulder in exterior rotation.

Technical data

Article number	Accessories for	For size	Side
29A222=L-S/M	50A10=S Omo Immobil 50A10=M Omo Immobil	S/M	left (L)
29A222=R-S/M	50A10=S Omo Immobil 50A10=M Omo Immobil	S/M	right (R)
29A222=L-L	50A10=L Omo Immobil	L	left (L)
29A222=R-L	50A10=L Omo Immobil	L	right (R)




Replacement pad set for Smartspine universal collar

Reference number 29C21

Replacement pad set for Smartspine universal collar.

Article number	For size
29C21	Universal



Service set for Genu Arexa

Reference number 29K110

The service kit of the Genu Arexa includes spare pads, spare straps and the stop set, among other things.

Technical data

Spare part for	For size	Side
50K13=L-S Genu Arexa	S	left (L)
50K13=R-S Genu Arexa	S	right (R)
50K13=L-M Genu Arexa	М	left (L)
50K13=R-M Genu Arexa	М	right (R)
50K13=L-L Genu Arexa	L	left (L)
50K13=R-L Genu Arexa	L	right (R)
50K13=L-XL Genu Arexa	XL	left (L)
50K13=R-XL Genu Arexa	XL	right (R)
50K13=L-XXL Genu Arexa	XXL	left (L)
50K13=R-XXL Genu Arexa	XXL	right (R)
	50K13=L-S Genu Arexa 50K13=R-S Genu Arexa 50K13=L-M Genu Arexa 50K13=R-M Genu Arexa 50K13=L-L Genu Arexa 50K13=L-L Genu Arexa 50K13=L-XL Genu Arexa 50K13=R-XL Genu Arexa 50K13=R-XL Genu Arexa	50K13=L-S Genu Arexa S 50K13=R-S Genu Arexa S 50K13=L-M Genu Arexa M 50K13=R-M Genu Arexa M 50K13=L-L Genu Arexa L 50K13=R-L Genu Arexa L




Sports cover for Patella Pro

Reference number 29K129

The sports cover completely covers the Patella Pro so it can be used in contact sports.

Article number	Accessories for	For size	
29K129=XS	8320N=L-XS Patella Pro 8320N=L-XXS Patella Pro 8320N=R-XS Patella Pro 8320N=R-XXS Patella Pro	xs	
29K129=S/M	8320N=L-M Patella Pro 8320N=L-S Patella Pro 8320N=R-M Patella Pro 8320N=R-S Patella Pro	S/M	
29K129=L/XL	8320N=L-XL Patella Pro 8320N=R-L Patella Pro 8320N=R-XL Patella Pro 8320N=L-L Patella Pro	L/XL	
29K129=XXL	8320N=L-XXL Patella Pro 8320N=R-XXL Patella Pro	XXL	



Service set for Xeleton

Reference number 29K182

The service kit for the Xeleton includes spare pads, spare straps and the stop set, among other things.

Article number	Spare part for	For size	Side
29K182=L-XS	50K30=L-XS-7-1 Xeleton 50K30=L-XS-7-2 Xeleton	XS	left (L)
29K182=R-XS	50K30=R-XS-7-1 Xeleton 50K30=R-XS-7-2 Xeleton	XS	right (R)
29K182=L-S	50K30=L-S-7-1 Xeleton 50K30=L-S-7-2 Xeleton	S	left (L)
29K182=R-S	50K30=R-S-7-1 Xeleton 50K30=R-S-7-2 Xeleton	S	right (R)
29K182=L-M	50K30=L-M-7-1 Xeleton 50K30=L-M-7-2 Xeleton	М	left (L)
29K182=R-M	50K30=R-M-7-1 Xeleton 50K30=R-M-7-2 Xeleton	M	right (R)
29K182=L-L	50K30=L-L-7-1 Xeleton 50K30=L-L-7-2 Xeleton	L	left (L)
29K182=R-L	50K30=R-L-7-1 Xeleton 50K30=R-L-7-2 Xeleton	L	right (R)
29K182=L-XL	50K30=L-XL-7-1 Xeleton 50K30=L-XL-7-2 Xeleton	XL	left (L)
29K182=R-XL	50K30=R-XL-7-1 Xeleton 50K30=R-XL-7-2 Xeleton	XL	right (R)
29K182=L-XXL	50K30=L-XXL-7-1 Xeleton 50K30=L-XXL-7-2 Xeleton	XXL	left (L)
29K182=R-XXL	50K30=R-XXL-7-1 Xeleton 50K30=R-XXL-7-2 Xeleton	XXL	right (R)
29K182=L-XXXL	50K30=L-XXXL-7-1 Xeleton 50K30=L-XXXL-7-2 Xeleton		left (L)
29K182=R-XXXL	50K30=R-XXXL-7-1 Xeletor 50K30=R-XXXL-7-2 Xeletor		right (R)



Service set for Xeleton for CI instabilities

Reference number 29K191

The service kit includes a front thigh strap for treating CI instabilities.

Technical data

Article number	Spare part for	For size	Side	
29K191=XS	50K30=L-XS-7-2 Xeleton 50K30=R-XS-7-1 Xeleton 50K30=R-XS-7-2 Xeleton 50K30=L-XS-7-1 Xeleton	XS	both sides	
29K191=S	50K30=R-S-7-1 Xeleton 50K30=R-S-7-2 Xeleton 50K30=L-S-7-1 Xeleton 50K30=L-S-7-2 Xeleton	S	both sides	
29K191=M	50K30=R-M-7-1 Xeleton 50K30=R-M-7-2 Xeleton 50K30=L-M-7-1 Xeleton 50K30=L-M-7-2 Xeleton	М	both sides	
29K191=L	50K30=L-L-7-1 Xeleton 50K30=L-L-7-2 Xeleton 50K30=R-L-7-1 Xeleton 50K30=R-L-7-2 Xeleton	L	both sides	
29K191=XL	50K30=R-XL-7-1 Xeleton 50K30=R-XL-7-2 Xeleton 50K30=L-XL-7-1 Xeleton 50K30=L-XL-7-2 Xeleton	XL	both sides	
29K191=XXL	50K30=L-XXL-7-1 Xeleton 50K30=L-XXL-7-2 Xeleton 50K30=R-XXL-7-1 Xeleton 50K30=R-XXL-7-2 Xeleton	XXL	both sides	
29K191=XXXL	50K30=L-XXXL-7-1 Xeleton 50K30=L-XXXL-7-2 Xeleton 50K30=R-XXXL-7-1 Xeleton 50K30=R-XXXL-7-2 Xeleton	XXXL	both sides	



Service set for Xeleton for PCL instabilities

Reference number 29K192

The service kit consists of additional screws for converting the straps for PCL instabilities.

Technical data

Article number	For size
29K192	Universal



Undergarment for Xeleton

Reference number 29K193

The underlayer can be used to protect especially sensitive skin.

Article number	For size
29K193=XS/S	XS/S
29K193=M/L/XL	M/L/XL
29K193=XXL/XXXL	XXL/XXXL



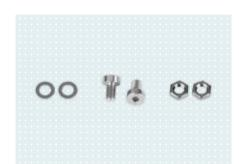
Cover for Xeleton

Reference number 29K194

The sports cover completely covers the Xeleton so it can be used in contact sports.

Technical data

Article number	For size
29K194=XS/S	XS/S
29K194=M/L/XL	M/L/XL
29K194=XXL/XXXL	XXL/XXXL



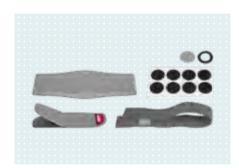
Spare set of screws for Agilium Freestep 2.0

Reference number 29K269

The spare part set for the Agilium Freestep 2.0 consists of a pair of screws.

Technical data

Article number	For size
29K269	Universal



Spare set of pads Agilium Freestep 2.0

Reference number 29K270

The spare part set consists of a calf pad, calf strap and hook-and-loop patches.

Technical data

Article number	For size	
29K270	Universal	
•••••	······	



Patella support

Reference number 29K283

The patella support is a spare part for the Patella Pro.

Article number	For size	
29K283	Universal	



Strap set for Patella Pro

Reference number 29K284

The strap set can be used for additional fixation of the Patella Pro.

Technical data

Article number	For size
29K284	Universal



Mesh fabric for Agilium Freestep Classic

Reference number 29K309

The mesh fabric is a spare part for the Agilium Freestep Classic.

Technical data

Article number	Spare part for	Size
29K309=36-39	50K4=L36-39-LG Agilium Freestep Classic 50K4=R36-39-LG Agilium Freestep Classic 50K4=L36-39 Agilium Freestep Classic 50K4=R36-39 Agilium Freestep Classic	36 - 39
29K309=39-42	50K4=L39-42-LG Agilium Freestep Classic 50K4=R39-42-LG Agilium Freestep Classic 50K4=L39-42 Agilium Freestep Classic 50K4=R39-42 Agilium Freestep Classic	39 - 42
29K309=42-45	50K4=L42-45-LG Agilium Freestep Classic 50K4=R42-45-LG Agilium Freestep Classic 50K4=L42-45 Agilium Freestep Classic 50K4=R42-45 Agilium Freestep Classic	42 - 45
29K309=45-48	50K4=L45-48-LG Agilium Freestep Classic 50K4=R45-48-LG Agilium Freestep Classic 50K4=L45-48 Agilium Freestep Classic 50K4=R45-48 Agilium Freestep Classic	45 - 48



Customisable strap for Agilium Freestep Classic

Reference number 29K310

The customisable strap is a spare part for the Agilium Freestep Classic.

Article number	For size	Side
29K310	Universal	both sides
29K310		



Strap pad for Agilium Freestep Classic

Reference number 29K311

The spare part set for the Agilium Freestep Classic consists of a belt pad.

Technical data



Spare set of screws for Agilium Freestep Classic

Reference number 29K312

The spare part set consists of a pair of screws for the Agilium Freestep Classic.

Technical data

Article number	For size
29K312	Universal



Pad and tibia pad for Agilium Reactive

Reference number 29K316

The Agilium Reactive spare part set consists of the pad and tibia pad.

Technical data

Article number	For size
29K316	Universal



Strap- and padding set Agilium Reactive

Reference number 29K317

The Agilium Reactive spare part set consists of spare straps and spare pads.

Article number	Spare part for	
29K317=L	50K324=L-1 Agilium Reactive	
29K317=R	50K324=R-1 Agilium Reactive	



Shoulder harness closure for Tubingen hip flexion and abduction orthosis

Reference number 29L95

The shoulder harness closure is a spare part for the Tubingen hip flexion and abduction

Technical data

Article number	Side
29L95=L	left (L)
29L95=R	right (R)



Shoulder pad set for Tubingen hip flexion and abduction orthosis

Reference number 29L99-1

The shoulder pad kit consists of shoulder pads as a spare part for the Tubingen hip flexion and abduction orthosis.

Technical data

Article number	Spare part for	For size
29L99-1=S-M	28L10=S Tübingen hip flexion and abduction orthosis 28L10=M Tübingen hip flexion and abduction orthosis	S/M
29L99-1=L	28L10=L Tübingen hip flexion and abduction orthosis	L



Abduction unit for hip abduction orthosis

Reference number 29L103

The abduction unit is a spare part for the hip abduction orthosis.

Technical data

Article number	For size
29L103	Universal



Textile cover for thigh shells for Tubingen hip flexion and abduction orthosis

Reference number 29L106

The textile cover for thigh shells is an accessory for the Tubingen hip flexion and abduction orthosis.

Article number	Accessories for	For size
29L106=S	28L10=S Tubingen hip flexion and abduction orthosis	S
29L106=M	28L10=M Tubingen hip flexion and abduction orthosis	М
29L106=L	28L10=L Tubingen hip flexion and abduction orthosis	L




Pad set for 28R16 hyperextension orthosis

Reference number 29R244

The set of pads for the hyperextension orthosis 28R16 consists of spare padding.

Technical data

Article number	For size
29R244=S	
29R244=M	M
29R244=L	L
29R244=XL	XL
29R244=XXL	XXL



Shoulder strap for Dorso Osteo Care

Reference number 29R260

The shoulder straps are a spare part for Dorso Osteo Care.

Technical data

Article number	For size
29R260	Universal



Abdominal pad for Dorso Osteo Care

Reference number 29R261

Abdominal pad is a spare part for Dorso Osteo Care.

Technical data

Article number	For size
29R261	Universal



Sternal pad for Dorso Arexa

Reference number 29R331

The sternal pad is a spare part for the Dorso Arexa.

Article number	Size
29R331=S	Short
29R331=L	Long




Pad for back orthoses

Reference number 29R343

The pad is suitable for use with Lumbo Carezza and Lumbo Direxa back orthoses.

Technical data

Article number	For size
29R343	Universal



Waistband for Dorso Arexa

Reference number 29R351

The waistband is a spare part for Dorso Arexa.

Technical data

Article number	Size
29R351	Universal



Frame pad for Dyneva/Dyneva light

Reference number 29R390

Extra padding for the tube frame of the Dyneva/Dyneva light.

Technical data

Article number	For size
29R390	Universal
•	***************************************



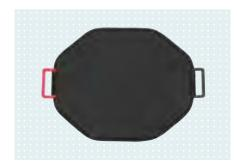
Pad set for Dyneva/Dyneva light

Reference number 29R393

The set of pads for the Dyneva/Dyneva light consists of spare padding for the shoulder pads and the sacral pad.

Technical data

Article number	For size
29R393	Universal



Abdominal pad for Dyneva light

Reference number 29R395

The abdominal pad is a spare part for Dyneva light and is available in 3 sizes.

Article number	
29R395=1	
29R395=2	
29R395=3	



Clip set for Dyneva/Dyneva light

Reference number 29R396

The clip set consists of two spare clips for the Dyneva/Dyneva light.

Technical data

Article number	For size
29R396	Universal



Side panel set for abdominal belt for Dyneva

Reference number 29R397

The abdominal strap of the Dyneva can be extended with the additional side panels.

Technical data

į	Article number	For size
	29R397	Universal
	***************************************	······································



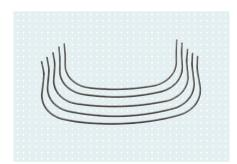
Strap guide loop set for Dyneva/Dyneva light

Reference number 29R398

Strap guide loops as spare parts for the Dyneva/Dyneva light

Technical data

Article number	For size
29R398	Universal



Lower tube frame

Reference number 29R414

The Dyneva and Dyneva light can be individually adapted to users' anatomical conditions by exchanging the lower tubular frame (one size smaller or larger).

Article number	For size
29R398	Universal




Hook-and-loop closure

Reference number 29S1

Hook-and-loop closure for Malleo Neurexa pro and Dyna Ankle.

Technical data

A		C:4-	L all-
Article number	Spare part for	Side	Length
29S1=L35-37	50S1=L35-37 28U50=L35-37	left (L)	15,0 cm
29S1=R35-37	50S1=R35-37 28U50=R35-37	right (R)	15,0 cm
29S1=L37-39	50S1=L37-39 28U50=L37-39	left (L)	16.5 cm
29S1=R37-39	50S1=R37-39 28U50=R37-39	right (R)	16.5 cm
29S1=L39-41	50S1=L39-41 28U50=L39-41	left (L)	18,0 cm
29S1=R39-41	28U50=R39-41 50S1=R39-41	right (R)	18,0 cm
29S1=L41-44	50S1=L41-44 28U50=L41-44	left (L)	20,0 cm
29S1=R41-44	28U50=R41-44 50S1=R41-44	right (R)	20,0 cm
• • • • • • • • • • • • • • • • • • • •		********************************	




Strap piece

Reference number 29S2

Strap piece for Malleo Neurexa pro and Dyna Ankle

Technical data

Spare part for	Size	Length
28U50 Malleo Neurexa pro 50S1 Dyna Ankle	35-37	29 cm
28U50 Malleo Neurexa pro 50S1 Dyna Ankle	37-41	33 cm
28U50 Malleo Neurexa pro 50S1 Dyna Ankle	41-44	37 cm
	28U50 Malleo Neurexa pro 50S1 Dyna Ankle 28U50 Malleo Neurexa pro 50S1 Dyna Ankle 28U50 Malleo Neurexa pro	28U50 Malleo Neurexa pro 50S1 Dyna Ankle 28U50 Malleo Neurexa pro 37-41 50S1 Dyna Ankle 28U50 Malleo Neurexa pro 41-44



Calf pad

Reference number 29S24

The calf pad is a spare part for the Malleo Neurexa pro.

Article number	Size
29S24=35-39	35-39
29S24=39-44	39-44



Heel wedges in 15°/30° for Walker, high

Reference number 29S35

Heel wedges in $15^{\circ}/30^{\circ}$ as inserts for the Malleo Immobil Air Walker, high and Infinity Air Walker, high. For the right and left sides, respectively.

Technical data

Article number	Accessories for	For size	Side
29S35=L-S/M	50S12-1=M Malleo Immobil Air Walker, high 50S12-1=S Malleo Immobil Air Walker, high 50S19=M Infinity Air Walker, high 50S19=S Infinity Air Walker, high	S/M	left (L)
29S35=R-S/M	50S12·1=M Malleo Immobil Air Walker, high 50S12·1=S Malleo Immobil Air Walker, high 50S19=M Infinity Air Walker, high 50S19=S Infinity Air Walker, high	S/M	right (R)
29S35=L-L/XL	50S12·1=XL Malleo Immobil Air Walker, high 50S12·1=L Malleo Immobil Air Walker, high 50S19=XL Infinity Air Walker, high 50S19=L Infinity Air Walker, high	L/XL	left (L)
29S35=R-L/XL	50S12·1=XL Malleo Immobil Air Walker, high 50S12·1=L Malleo Immobil Air Walker, high 50S19=XL Infinity Air Walker, high 50S19=L Infinity Air Walker, high	L/XL	right (R)



Rain cover for Walker, high

Reference number 29S38

Rain cover for Malleo Immobil Air Walker, high.

Technical data

Article number	Accessories for	For size
29S38=S/M	50S12-1=M Malleo Immobil Air Walker, high 50S12-1=S Malleo Immobil Air Walker, high	S/M
29S38=L/XL	50S12-1=XL Malleo Immobil Air Walker, high 50S12-1=L Malleo Immobil Air Walker, high	L/XL



Rain cover for Walker, low

Reference number 29S39

Rain cover for Malleo Immobil Air Walker, low/Malleo Immobil Walker, low/Infinity Air Walker, low.

Article number	Accessories for	For size
29S39=S/M	50S14-1=M Malleo Immobil Air Walker, low 50S14-1=S Malleo Immobil Air Walker, low 50S23=S Infinity Air Walker, low 50S23=M Infinity Air Walker, low	S/M
29S39=L/XL	50S14-1=XL Malleo Immobil Air Walker, low 50S14-1=L Malleo Immobil Air Walker, low 50S23=L Infinity Air Walker, low 50S23=XL Infinity Air Walker, low	L/XL



Night cover for Walker

Reference number 29S45

The night cover is suitable for the Malleo Immobil Walker, Malleo Immobil Air Walker and Infinity Air Walker.

Technical data

Article number	Table helper variable	For size
29S45	50S11-1 Malleo Immobil Walker - low, 50S12-1 Malleo Immobil Air Walker - high, 50S14-1 Malleo Immobil Air Walker - low, 50S19 Infinity Air Walker - high, 50S23 Infinity Air Walker - low	Universal



Gel pad set for Malleo Direxa Stirrup

Reference number 29S46

Gel pad set for cooling the ankle in the acute phase.

Technical data

Article number	For size
29S46	Universal



Heel wedges for Walker, high

Reference number 29S47

The 10°/16°/22° heel wedges are suitable for the Infinity Air Walker, high and Malleo Immobil Air Walker, high.

Article number	Accessories for	For size	Side
29S47=L	50S19=S Infinity Air Walker, high 50S19=M Infinity Air Walker, high 50S19=L Infinity Air Walker, high 50S19=XL Infinity Air Walker, high 50S12-1=S Malleo Immobil Air Walker, high 50S12-1=M Malleo Immobil Air Walker, high 50S12-1=L Malleo Immobil Air Walker, high 50S12-1=XL Malleo Immobil Air Walker, high	Universal	left (L)
29S47=R	50S19=S Infinity Air Walker, high 50S19=M Infinity Air Walker, high 50S19=L Infinity Air Walker, high 50S19=XL Infinity Air Walker, high 50S12-1=S Malleo Immobil Air Walker, high 50S12-1=M Malleo Immobil Air Walker, high 50S12-1=L Malleo Immobil Air Walker, high 50S12-1=XL Malleo Immobil Air Walker, high	Universal	right (R)



Replacement liner for Malleo Immobil Air Walker, high

Reference number 29S142

The spare liner is suitable for the Malleo Immobil Air Walker, high.

Technical data

Article number	Spare part for	For size
29S142=S	50S12-1=S Malleo Immobil Air Walker, high	<u>S</u>
29S142=M	50S12-1=M Malleo Immobil Air Walker, high	М
29S142=L	50S12-1=L Malleo Immobil Air Walker, high	L
29S142=XL	50S12-1=XL Malleo Immobil Air Walker, high	XL



Replacement liner for Malleo Immobil Air Walker, low

Reference number 29S143

The spare liner is suitable for the Malleo Immobil Air Walker, low.

Technical data

Article number	Spare part for	For size
29S143=S	50S14-1=S Malleo Immobil Air Walker, low	S
29S143=M	50S14-1=M Malleo Immobil Air Walker, low	М
29S143=L	50S14-1=L Malleo Immobil Air Walker, low	L
29S143=XL	50S14-1=XL Malleo Immobil Air Walker, low	XL



Replacement liner for Infinity Air Walker, high

Reference number 29S191

The spare liner is suitable for the Infinity Air Walker, high.

Technical data

Article number	Spare part for	For size
29S191=S	50S19=S Infinity Air Walker, high	S S
29S191=M	50S19=M Infinity Air Walker, high	M
29S191=L	50S19=L Infinity Air Walker, high	L
29S191=XL	50S19=XL Infinity Air Walker, high	XL



Replacement liner for Infinity Air Walker, low

Reference number 29S192

The spare liner is suitable for the Infinity Air Walker, low.

Article number	Spare part for	For size
29S192=S	50S23=S Infinity Air Walker, low	S
29S192=M	50S23=M Infinity Air Walker, low	M
29S192=L	50S23=L Infinity Air Walker, low	L
29S192=XL	50S23=XL Infinity Air Walker, low	XL



Calf pad

Reference number 29U5

The calf pad is a spare part for the 28U22 WalkOn Flex.

Technical data

Article number	Side	Size
29U5=L2	left	31–42
29U5=R2	right	31–42
29U5=L1	left	43–50
29U5=R1	right	43–50



Shin pad

Reference number 29U23

Shin pad for WalkOn Reaction and WalkOn Reaction plus

Technical data

Article number	Spare part for	Size
29U23	28U24 WalkOn Reaction 28U25 WalkOn Reaction plus	Universal



Pad incl. hook-and-loop closures

Reference number 29U24

Pad for 28U24 and 28U25 incl. hook-and-loop closures

Article number	Spare part for	Side	Size
29U24=L24-27	28U25=L24-27	left (L)	24 - 27
29U24=R24-27	28U25=R24-27	right (R)	24 - 27
29U24=L27-30		left (L)	27 - 30
29U24=R27-30	28U25=R27-30	right (R)	27 - 30
29U24=L30-33	28U25=L30-33	left (L)	30 - 33
29U24=R30-33	28U25=R30-33	right (R)	30 - 33
29U24=L33-36	28U25=L33-36	left (L)	33 - 36
29U24=R33-36	28U25=R33-36	right (R)	33 - 36
29U24=L36-39	28U24=L36-39 28U25=L36-39	left (L)	36 - 39
29U24=R36-39	28U24=R36-39 28U25=R36-39 28U25=R36-39	right (R)	36 - 39
29U24=L39-42	28U24=L39-42 28U25=L39-42	left (L)	39 - 42
29U24=R39-42	28U24=R39-42 28U25=R39-42	right (R)	39 - 42
29U24=L42-45	28U24=L42-45 28U25=L42-45	left (L)	42 - 45
29U24=R42-45	28U24=R42-45 28U25=R42-45	right (R)	42 - 45
29U24=L45-48	28U25=L45-48 28U24=L45-48	left (L)	45 - 48
29U24=R45-48	28U25=R45-48 28U24=R45-48 28U24=R45-48	right (R)	45 - 48
•			




Y-hook-and-loop

Reference number 29U25

The Y-hook-and-loop is a spare part for the 28U24 and 28U25.

Technical data

Article number	Spare part for	Size	Quantity unit
29U25=1	28U24 WalkOn Reaction 28U25 WalkOn Reaction plus 28U25 WalkOn Reaction junior 28U70 GoOn	1	Piece
29U25=2	28U24 WalkOn Reaction 28U25 WalkOn Reaction plus 28U25 WalkOn Reaction junior 28U70 GoOn	2	Piece



Component set

Reference number 29U34

The component set is a spare part for the 28U50 Malleo Neurexa pro.

Technical data

Article number			
29U34			




Pad for GoOn incl. straps and Y-hook-and-loop

Reference number 29U70

The pad including straps and Y-hook-and-loop is a spare part for the GoOn.

Technical data

Article number	Spare part for	Size
29U70	28U70 GoOn	Universal



Viscoelastic pressure pad

Reference number 29U74

The viscoelastic pressure pad is a spare part for the GoOn.

Article number	Spare part for	Size
29U74	28U70 GoOn	Universal



Calf pad with strap

Reference number 29U90

Calf strap with closure for 28U90 ankle-foot orthosis

Technical data

Article number	Spare part for	Size	Colour
29U90=35-37-7	28U90=R35-37-7 28U90=L35-37-7	35-37	Black
29U90=35-37-9	28U90=L35-37-0 28U90=R35-37-0	35-37	Beige
29U90=37-39-7	28U90=L37-39-7 28U90=R37-39-7	37-39	Black
29U90=37-39-9	28U90=L37-39-0 28U90=R37-39-0	37-39	Beige
29U90=39-41-7	28U90=L39-41-7 28U90=R39-41-7	39-41	Black
29U90=39-41-9	28U90=L39-41-0 28U90=R39-41-0	39-41	Beige
29U90=41-44-7	28U90=L41-44-7 28U90=R41-44-7	41-44	Black
29U90=41-44-9	28U90=L41-44-0 28U90=R41-44-0	41-44	Beige
29U90=44-47-7	28U90=L44-47-7 28U90=R44-47-7	44-47	Black
29U90=44-47-9	28U90=L44-47-0 28U90=R44-47-0	44-47	Beige



Beaded cord for Tubingen hip flexion and abduction orthosis

Reference number 29Y191

The beaded cord is a spare part for Tubingen hip flexion and abduction orthosis

Technical data

Article number	For size
29Y191	Universal



Aluminium bar, short

Reference number 4003

The aluminium bar is suitable for the 4142, 4143, 4146 and 4055.

Article number	For size
0400300009.	Universal




Plastic splint, hard, 18 cm

Reference number 4014

The plastic bar is suitable for the 4058 and 4088.

Technical data

Article number	For size
0401400099.	Universal



Clip studs for Dorso Osteo Care

Reference number 504K8

Clip studs as spare part for Dorso Osteo Care

Technical data

Article number	Contents	
504K8	12 pcs.	



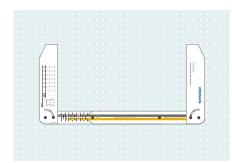
Calf pad

Reference number 623Z39

WalkOn calf pad

Technical data

Article number	Side	Size
623Z39=L-N	left (L)	36-48
623Z39=R-N	right (R)	36-48



Measuring tool for Dyneva

Reference number 743E10

Measuring tool for size selection of Dyneva and Dyneva light

Article number	_
743E10	

Index

Α	F	Lumbo Direxa High	
- -		Lumbo Direxa Stable	
Abdominal pad for Dorso Osteo Care	Fitting cable	Lumbo Direxa Women	
Abdominal pad for Dyneva light	Flexor attachment plate	Lumbo Sensa	
Abduction unit for hip abduction orthosis 172	Foot sensor	Lumbo Sensa Women	
Achillo Sensa	FPL panel	Lumbo TriStep	67
Acro ComforT	FPL panel screw		
Adhesive pads for foot sensor	Frame pad for Dyneva/Dyneva light 174	M	
Agilium Freestep 2.0		Magnetic charging cable	156
Agilium Freestep 2.0 FIT KIT	G	Malleo Direxa Stirrup	
Agilium Freestep Classic	Gel pad set for Malleo Direxa Stirrup178	Malleo Immobil Air Walker, high	
Agilium Freestep Classic FIT KIT	Genu Arexa	Malleo Immobil Air Walker, low	
Agilium Patella	Genu Carezza Patella Stabilizer	Malleo Immobil night splint	
Agilium Reactive	Genu Direxa35	Malleo Neurexa pro	
Aluminium bar, short	Genu Direxa, open	Malleo Sensa	
Ankle-foot orthosis	Genu Direxa Stable	Malleo Sprint	
Alikie-100t Ortilosis 122	Genu Direxa Stable, open38	Malleo TriStep	
В	Genu Immobil 0°42	Manu 3D	
В	Genu Immobil Vario43	Manu 3D Basic	
Ball of thumb supports 162	Genu Immobil Vario T44	Manu 3D Pollex	
Beaded cord for Tubingen	Genu Neurexa136	Manu Arexa	
hip flexion and abduction orthosis 182	Genu Sensa34	Manu Arexa Pollex	
Belt pouch for remote control 160	GoOn121	Manu Carezza	
Bluetooth dongle157		Manu ComforT	
G	Н	Manu ComforT Stable	
C		Manu Immobil	
	H200 Wireless	Manu Immobil Long	
Cable cover (for adapter sets)155	H200 Wireless orthosis162	Manu Junior	
Calf pad176, 180, 183	H200 Wireless remote control 161	Manu Junior Pollex	
Calf pad with strap 182	H200 Wireless system charger164	Manu Neurexa plus	
Carrying strap for remote control 155, 160	H200 Wireless textile electrodes 164	Manu Sensa	
Clinical kit/basic equipment	Hallux Valgus Combo ComforT9	Measuring tool for Dyneva	
for professionals135	Hallux Valgus ComforT 9	Mesh fabric for Agilium Freestep Classic	
Clinician programmer connection cable 161	Hand support rest		
Clinician's programmer charger + adapter 163	for the Manu Neurexa plus	N	
Clinician's programmer kit	Heel relief orthosis		
Clip set for Dyneva/Dyneva light	Heel wedges for Walker, high	Necky Color	
Clip studs for Dorso Osteo Care	Heel wedges in 15°/30° for Walker, high 177	Necky Color Forte	
Component set	Herniaplast Classic	Night cover for Walker	.178
Cover for thigh cuff	Hip abduction orthosis51		
Cover for Xeleton	Hook-and-loop closure	0	
Customisable strap	Hydrogel electrode	Omo Immobil	94
for Agilium Freestep Classic	Hydrogel electrode adapter set, 45 mm 156	Omo Immobil Rotation	
_	Hyperextension orthosis77, 78	Omo Immobil Sling	
D	•	Omo Immobil Sling, abduction	
Dorso Arexa	<u>I</u>	Omo Neurexa plus	
Dorso Carezza Posture	Infinity Air Walker, high20	Ono reareau plus	. 150
Dorso Direxa Basic	Infinity Air Walker, low	P	
Dorso Direxa Posture	Inlays153	r	
Dorso Osteo Care74	istband for Dorso Arexa	Pad and tibia pad for Agilium Reactive	.171
Dyna Ankle17		Pad for back orthoses	.174
	L	Pad for GoOn incl. straps	
Dyneva FIT KIT151	_	and Y-hook-and-loop	. 181
Dyneva light 81	L100 Go cuff	Pad incl. hook-and-loop closures	. 180
,	L100 Go System130	Pad set for 28R16 hyperextension orthosis	.173
E	L300 Go system	Pad set for Dyneva/Dyneva light	.174
	L300 Go System Plus Stand Alone	Patella Pro	
Elastic ankle support10, 11	L300 Go System Plus Upgrade	Patella support	
Epiflex	Lateral pronation strap	Plastic splint, hard, 18 cm	
Epi Forsa Plus99	lkOn FIT KIT	Protective cover for remote control	. 152
Epi Sensa98	lkOn Flex FIT KIT		
Extensor attachment plate	Lörrach hip abduction orthosis 50	Q	
Exterior rotation kit for Omo Immobil 165	Lower leg cuff	•	1 -
	Lower leg FS strap	Quick fit electrode	. 15.
	Lower tube frame		
	Lumbo Carezza62		

Lumbo Direxa63

R	Т
Rain cover for Walker, high177	Textile cover for thigh shells for Tubingen hip
Rain cover for Walker, low 177	flexion and abduction orthosis 172
Remote control	Textile electrode adapter set, 45 mm156
Replacement liner	Textile electrode for thigh, central158
for Infinity Air Walker, high 179	Textile electrode for thigh, offset158
Replacement liner	Thigh cuff
for Infinity Air Walker, low	Thigh strap incl. buckles
Replacement liner	Thumboform Long
for Malleo Immobil Air Walker, high	Tubingen hip flexion and abduction orthosis 49
Replacement liner for Mallon Immobil Air Walker law 170	11
for Malleo Immobil Air Walker, low	U
for Smartspine universal collar165	Undergarment for Xeleton 168
Rhizo Arexa	
Round textile electrode	V
Tourid textile electrode	V:1
S	Viscoelastic pressure pad
_	\A /
Screw for wrist pad	W
Screws for ball of thumb support 164	WalkOn124
Service set for Genu Arexa	WalkOn Flex
Service set for Xeleton	WalkOn Reaction
Service set for Xeleton for CI instabilities 168	WalkOn Reaction FIT KIT150
Service set for Xeleton for PCL instabilities 168 Set of mounting plates	WalkOn Reaction junior
Shin pad	WalkOn Reaction junior FIT KIT 151
Shoulder harness closure for Tubingen	WalkOn Reaction plus
hip flexion and abduction orthosis	WalkOn Reaction plus FIT KIT
Shoulder pad set for Tubingen hip flexion and	WalkOn Trimable
abduction orthosis	Wrist loop
Shoulder protection	Wrist loop for remote control
Shoulder strap for Dorso Osteo Care	Wrist pad
Side panel set for abdominal belt	Wrist pad covers
for Dyneva175	Wilst pau covers103
Small electrode adapter set, 36 mm156	X
Small quick fit electrode153	
Smartspine extension brace	Xeleton
Smartspine LSO high71	3.6
Smartspine LSO low	Υ
Smartspine LSO standard	Y-hook-and-loop
Smartspine SI Support	1
Smartspine Universal Collar	
Spare set of pads Agilium Freestep 2.0 169	
Spare set of screws for Agilium Freestep 2.0 169	
Spare set of screws	
for Agilium Freestep Classic171	
Sports cover for Patella Pro166	
Steering electrode	
Sternal pad for Dorso Arexa173	
Stimulation tester	
Stimulator/EPG	
Stimulator/EPG, peripher	
Strap- and padding set Agilium Reactive 171	
Strap cover, lower leg cuff	
Strap guide loop set	
for Dyneva/Dyneva light175	
Strap holder for thigh cuff159	
Strap pad for Agilium Freestep Classic 171	
Strap piece	
Strap set for Patella Pro	
Stutzy EQ56	
Stutzy EQ Abdo High 57	
Stutzy EQ Abdo Low 57	
Symphysis support 58	
System charger with charging adapters 157	

Otto Bock Scandinavia AB Postal: Box 4041, 169 04 Solna, Sweden

Visiting: Barks Väg 7, Solna, Sweden
SE: T +46 11 28 06 89 · NO: T +47 23142600
FI: T +35 (0)8 10 400 6940 · DK: T +45 (0)70 22 32 74 To order: order@ottobock.se \cdot Inquiries: info@ottobock.se

professionals.ottobock.se