

Consumer

The following report is a deep dive into how Snapchatters are using AR in Japan based on the Snap Consumer AR Global Report. For a more comprehensive market view, please read the <u>Snap Consumer AR Global Report</u>.

Table of Contents

01 Introduction

AR is the next form of mobile engagement, elevating the consumer experience and setting new expectations for digital engagement.

02 AR's Impact on Brands

AR is a critical tool for brands to stand out and deliver customer value and confidence.

03 AR is Evolving Fast

AR cannot be ignored as the new, rapidly-growing consumer experience that will soon be everywhere, all the time.

O4 AR is Here Today and Here to Stay

AR is already here, widely recognized as both fun and useful and driving fast adoption and growth.

05 Conclusion

There is an imperative to meet consumer's AR demand, and now is the time to act for brands, platforms, and developers.

9



Introduction

Key Takeaways



AR adoption is tracking with the mobile usage boom - by 2025, over 65% of the Japan population and almost all people who use social / communication apps will be frequent AR users.¹



77% of people successfully identify AR when they see it², but when talking about it, they have a hard time defining or describing what it is.



62% of Snapchatters in Japan and across generations use AR to have fun; the majority are discovering AR through social / communications apps.³



AR is generally seen as a "toy", but **82% of people expect and desire to use it as a practical "tool"** in their everyday lives.⁴



Interacting with products that have AR experiences leads to a **94% higher conversion rate.**⁵

1: See additional methodology details in appendix 2: 2021 Global Deloitte Digital Study commissioned by Snap Inc.

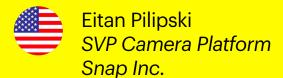
Base = Aggregate average (n=943) Q: AR Recognition for 9 examples 3: Base = Snapchatters (n=319)

Q: Why do you use AR?

4: Base = Aggregate (n=999)
Q: Augmented Reality is useful / Augmented Reality is not useful | A: Agree much

more with A, Agree somewhat more with A
5: Harvard Business Review <u>Article</u>, "How AR is Redefining Retail in the Pandemic"

There is something really unique happening right now – an incredible number of hobbyists and professionals are using AR. Downloading tools across the Snap AR platform. They're taking time to learn, they're curious."

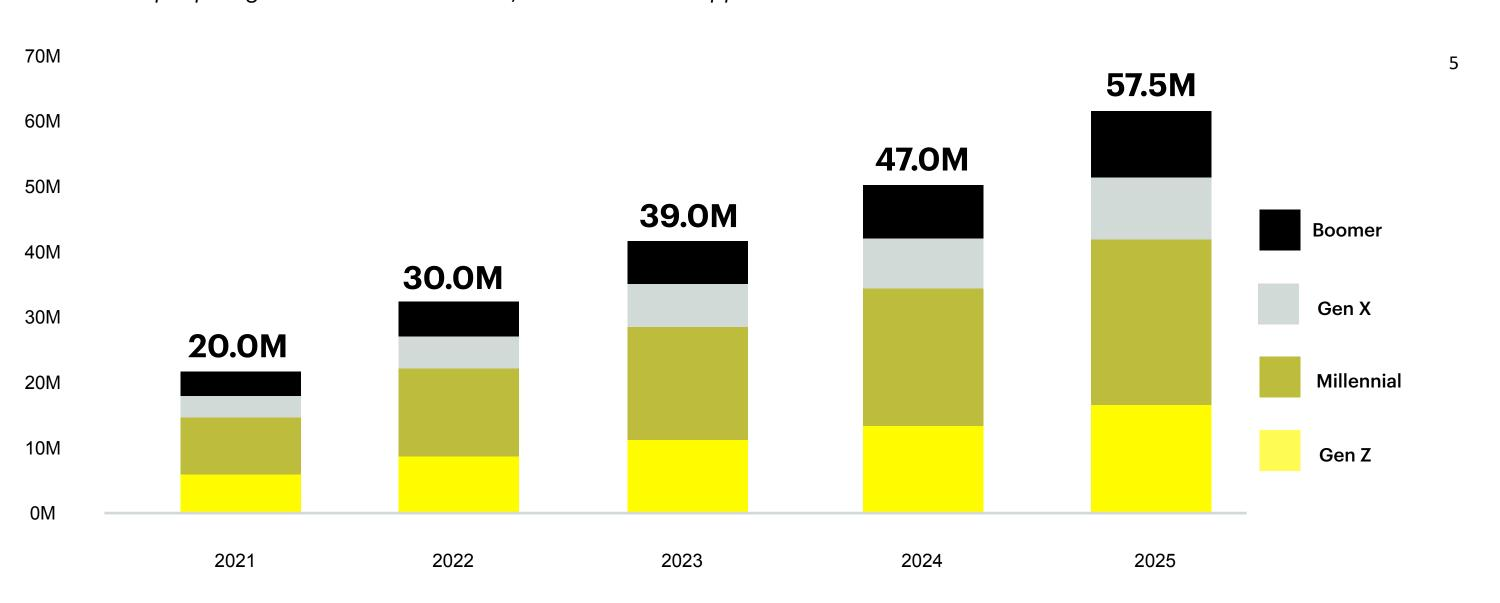


AR is growing

By 2025, over **65%** of the Japan population* and almost all people who use social / communication apps will be frequent AR users.¹

Frequent AR Consumers

Based on people ages 13-69 who use social / communication apps




Younger generations and Snapchatters are driving AR growth

Age Differences



Younger people are 22% more likely to use AR than older generations.¹



But, AR is not just for Gen Z; Millennials and Gen X show the highest affinity for AR.²

Snapchatters



Snapchatters are **2.7x** as likely to use AR frequently compared to Non-Snapchatters.³

69% of Snapchatters believe AR is important to their lives.⁴

1: 2021 Global Deloitte Digital Study commissioned by Snap Inc.

Base = Age 13-17 (n=188), Age 18+ (n=297)

Q: How familiar are you with AR? | A: I use AR all the time 2: Publicis Groupe & Snap Inc. Study

Establicis Groupe & Snap Inc. Study

Base: Gen Z (n=1,261), Millennials (n=1,632), Gen X (n=1,107)

QP7A: Thinking about your expected use of AR technology post-COVID, do you expect to start using AR? Please select one response

3: 2021 Global Deloitte Digital Study commissioned by Snap Inc.

Base = Snapchatters (n=322), Non-Snapchatters (n=163) Q: How familiar are you with AR? | A: I use AR all the time

4: Base = Snapchatters (n=359)

Q: AR is important to me / AR is not important to me | A: Agree much more with A, Agree somewhat more with A

As AR evolves, it will revolutionize our lives and will become as significant of a technology shift as the web or mobile was to society, changing how we view and interact with the world around us."





AR's Impact on Brands

Q

A lot of people are using AR to make purchase decisions... and plan to keep doing so


There are

100 million consumers

shopping with AR online and in-stores.¹

3%

of Snapchatters agree they'll use AR the same or more when shopping next year.²



AR captures consumer attention

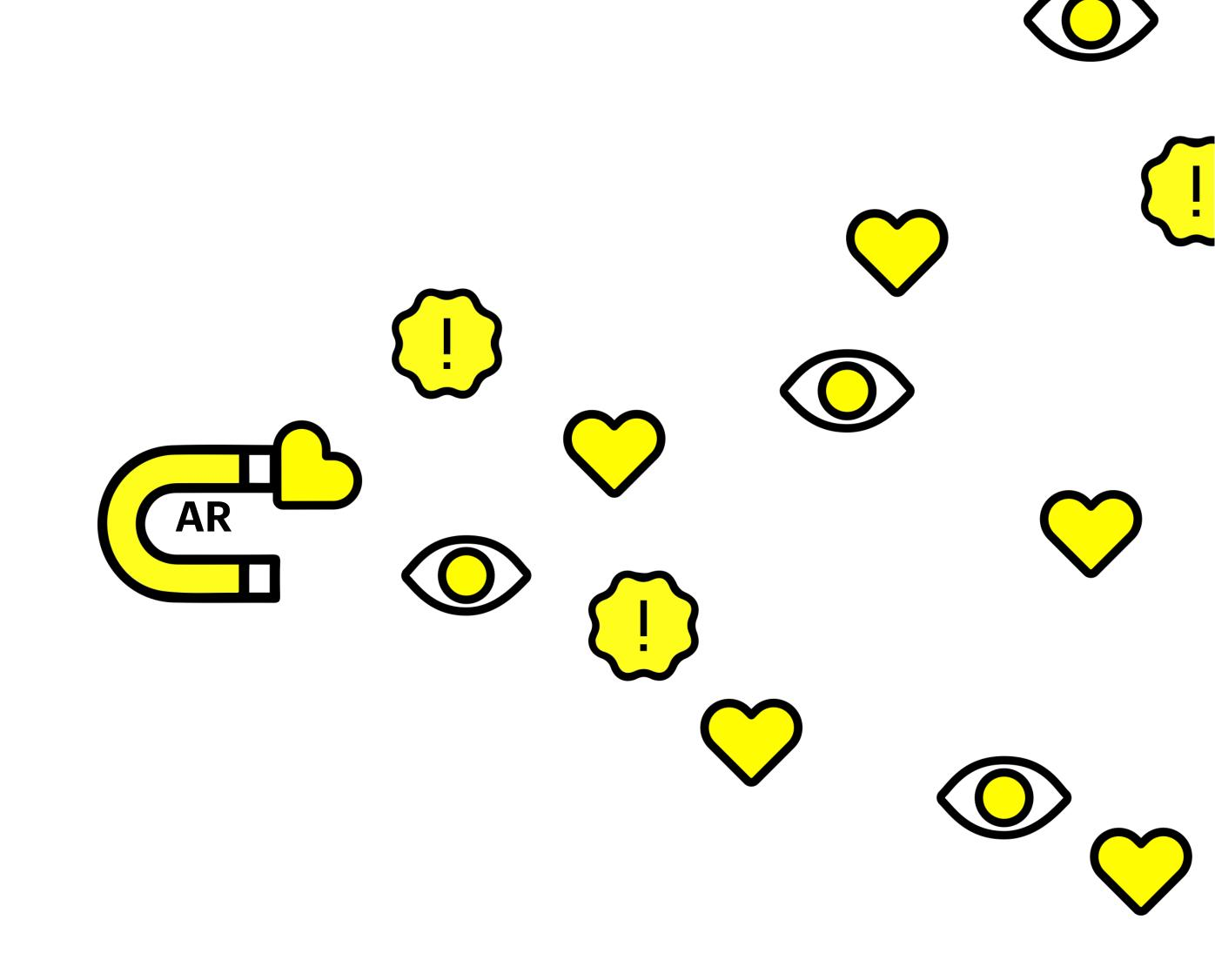
AR delivers almost

2x the levels of visual attention compared to their non-AR equivalent,

leading to improved memories and more powerful responses from consumers.¹



Snapchatters who frequently use AR with their family and friends are 68% more likely to pay attention to a brand.²



Brands and people connect better with AR experiences

Brands are

more likely to be considered if they have a branded AR experience.¹



Snapchatters are 27% more likely than Non-Snapchatters to share a brand's AR experience with friends and family.²

Base = People who use AR all the time (n=215)

Q: How familiar are you with AR? | A: I use AR all the time | Q: Sometimes brands will create AR experiences through an app camera (e.g., a big movie company makes an AR experience where the heroes of a movie are fighting next to you, or a restaurant provides you a lens/filter/effect that turns you into a hamburger). What impact, if any, does interacting with that AR experience have on your perception of that brand? | A: I am more likely to pay more attention to the brand, I am more likely to share a brand's AR experience with friends and family, I am more likely to consider their products

^{2:} Base = Snapchatters (n=219), Non-Snapchatters (n=213)

Q: Sometimes brands will create AR experiences through an app camera (e.g., a big movie company makes an AR experience where the heroes of a movie are fighting next to you, or a restaurant provides you a lens/filter/effect that turns you into a hamburger). What impact, if any, does interacting with that AR experience have on your perception of that brand? | A: I am more likely to share a brand's AR experience with friends and family

AR builds consumer confidence

73%

of Snapchatter shoppers agree that AR gives them more confidence about product quality.¹



Over half


of people want to use AR technology to assess products, allowing for a risk free, "try-before you buy", experience.2



Nearly 3 in 4 consumers

say they're willing to pay more for a product that promises the total transparency that AR can provide.3

Returns are a \$550 billion problem, which AR can help fix. AR-guided purchases led to a 25% decrease in returns.4



1: 2021 Global Deloitte Digital Study commissioned by Snap Inc.

Base = Snapchatters (n=379)

Q: How does AR impact your browsing and/or shopping experience? 2: NielsenIQ <u>Analysis</u>, Augmented retail: The new consumer reality

^{3: 2016} Label Insight Transparency ROI Study via Inc.

The results are in

AR interactions drive conversion

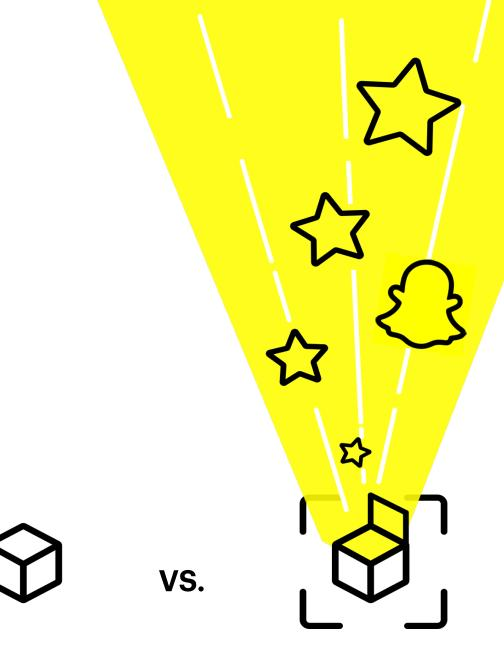
The conversion rate of our lens product was very high with 62% of those who used AR lens ending up buying a product."



Alice Bezirard-Fischer
Communications Lead

Interacting with products that have AR experiences leads to a

higher conversion rate, as individuals can better assess them and feel connected with brands.¹



Snapchatters are
44% more likely
to purchase
products through a
brand's website than
Non-Snapchatters.²

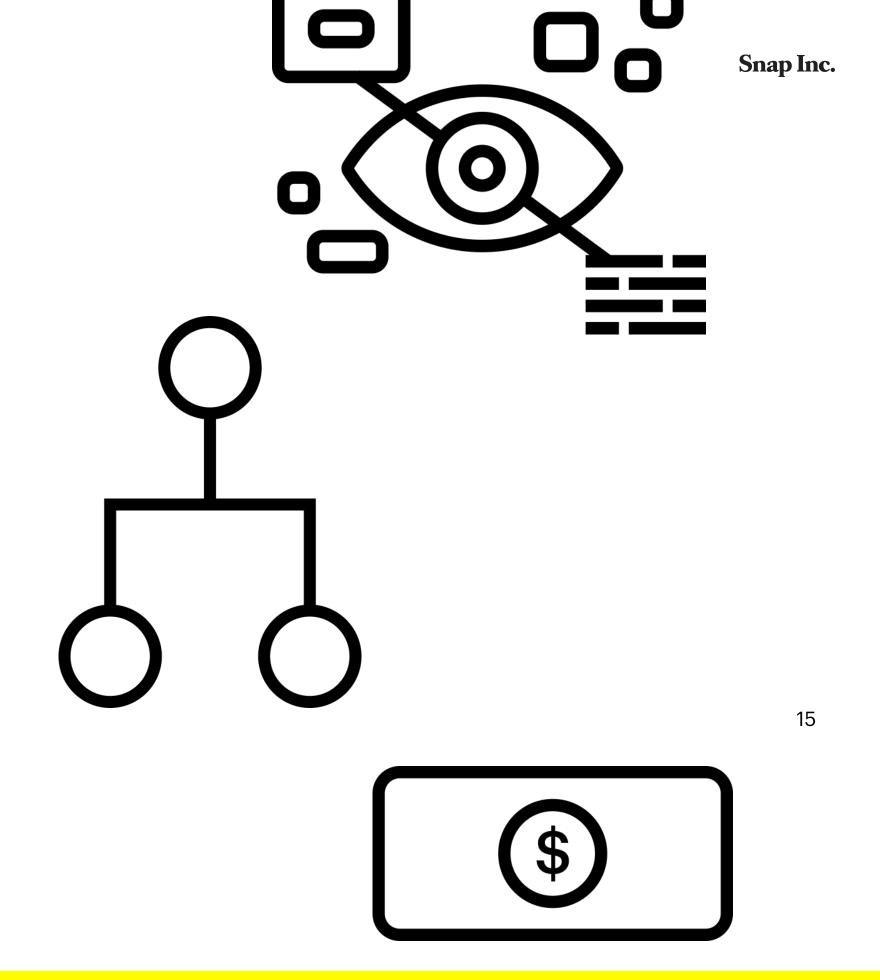
1: Harvard Business Review_Article, "How AR is Redefining Retail in the Pandemic"
2: 2021 Global Deloitte Digital Study commissioned by Span Inc.

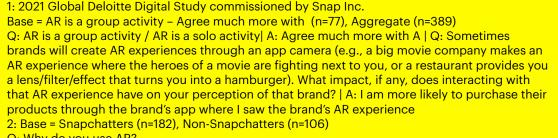
2: 2021 Global Deloitte Digital Study commissioned by Snap Inc. Base = Snapchatters (n=260), Non-Snapchatters (n=167)

Q: Sometimes brands will create AR experiences through an app camera (e.g., a big movie company makes an AR experience where the heroes of a movie are fighting next to you, or a restaurant provides you a lens/filter/effect that turns you into a hamburger). What impact, if any, does interacting with that AR experience have on your perception of that brand? | A: I am more likely to purchase their products through the brand's website

AR connections drive revenue

Consumers who view AR as a social activity are 46% more likely to purchase products from the brand.¹





Q: Why do you use AR?

Several times each day



- Snapchatters are 132% more likely than Non-Snapchatters to use AR to connect with others.²
- Snapchatters share AR photos and videos with friends and/or family 175% more than Non-Snapchatters.3

^{3:} Base = Snapchatters (n=170), Non-Snapchatters (n=84) Q: How often do you capture or share photos and videos with your friends and/or family? | A:



AR is Evolving Fast

16

Boomer

Millennial

Gen Z

Almost 70 Million AR photos and / or videos are taken daily by consumers

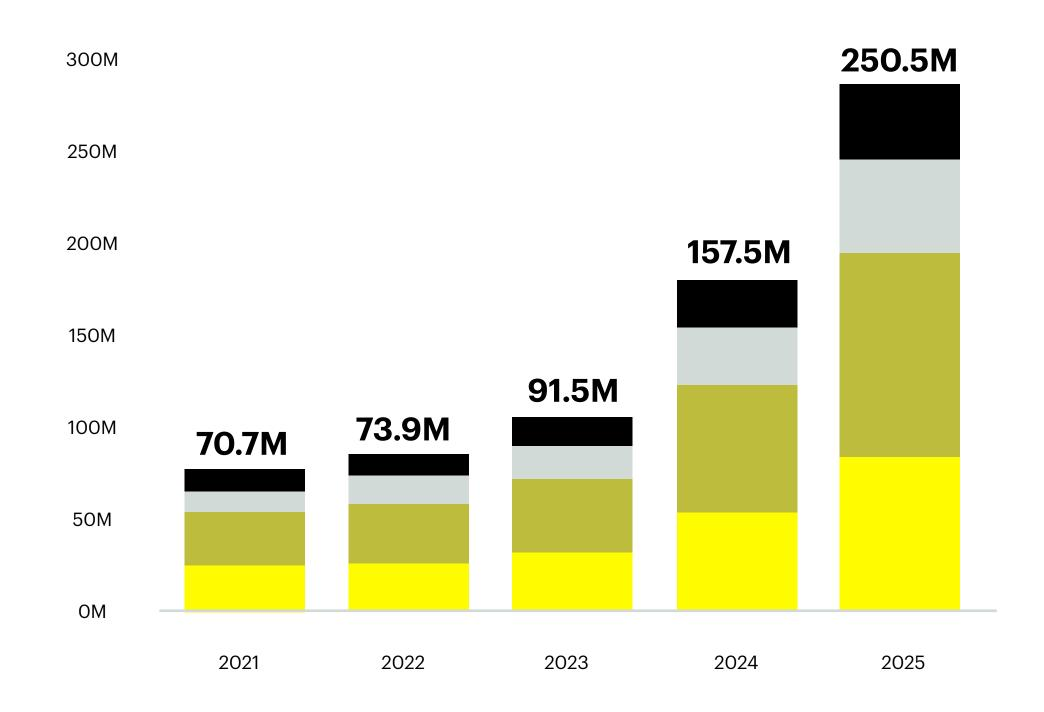
AR use will grow with an increase in awareness and access to AR experiences and content.




On Snapchat, there are **500 million minutes** of AR
playtime per day on average.²

AR Photos / Videos Per Day¹

Generational Breakout of Daily AR Photos / Videos Created







AR is Here Today and Here to Stay

18



Consumers predominantly use AR at home and do so for a wide range of uses.

What are Snapchatters using AR for at home?²

68%
Communication



48%
Media & Entertainment

54%
Gaming



40% Shopping

Today's use cases most align with activities you would do at home, and 53% of Snapchatters say they will use AR at home more than last year.³

^{1: 2021} Global Deloitte Digital Study commissioned by Snap Inc.

^{1: 2021} Global Deloitte Digi Base = Aggregate (n=722)

Q: Where do you typically use AR? Please rank the locations from where you use AR the most to the least. | A: At Home Rank 1st 2: Base = People at home – Communication (n=492), M&E (n= 346), Gaming (n=391), Shopping (n=285)

Q: Where do you typically use AR? Please rank the locations from where you use AR the most to the least. | A: At Home Rank 1st | Q: How often do you use AR for any of the following reasons? | A: Several times each day, Once a day, Several times a week, Once a week, A few times a month, Once a month

^{3:} Base = Aggregate (n=642)

Q: How will your total AR usage compare to last year? – At home | A: I will use AR more than last year

How are Snapchatters learning about AR?



learn about AR from social / communication channels and networking.¹

Frequent AR users are more likely to have over 50% of their friends and family using AR.²



Snapchatters are 90% more likely to discover AR by seeing celebrities / influencers use it on social media, communication, and camera apps.³

^{1: 2021} Global Deloitte Digital Study commissioned by Snap Inc.

Base = Aggregate (n=956)

Q: Where did you first discover AR content? | A: I saw people I know using it on social media, communication, and camera apps, I saw it in an advertisement on a social media, communication, or camera app, I stumbled across it while exploring viral content on social media, communication, or camera app, I saw celebrities / influencers use it on social media, communication, and camera apps, I read about it on a blog / forum, I heard about it from friends / family, in-person

^{2:} Base = People who use AR all the time (n=137), People who have used AR before (n=47) Q: How familiar are you with AR? | A: I use AR all the time, I have used AR before | Q: How many of your friends and family do you think use AR today? | A: 60-80%. Over 80%

^{3:} Base = Snapchatters (n=133), Non-Snapchatters (n=82)

Q: Where did you first discover AR content?

Why do they use AR?

TECH: OSMOSIS

"I didn't even realize I was using it"

TOY:

JOY

"I want to have fun and connect with friends"

TOOL:

UTILITY

"I need to and it's useful"

TOTALITY: UBIQUITY

"It's everywhere and commonplace"

Snapchatters frequently use AR for communication (+182%) and gaming

(+210%) more than Non-Snapchatters.9

What are people using AR for, today?

Communication

72% use¹



25% to be more creative⁵

Gaming

57% use²



32% to make gameplay more interactive⁶

Media

52% use³



57% to make what they are watching more enjoyable⁷

Shopping 46% use⁴



43% to try products out⁸

1: 2021 Global Deloitte Digital Study commissioned by Snap Inc.

Q: Frequency of Use by Reason: Communication | A: Several times each day, Once a day, Several times a week, Once a week, A few times a month, Once a month

2: Base = Snapchatters (n=691)

Q: Frequency of Use by Reason: Gaming | A: Several times each day, Once a day, Several times a week, Once a week, A few times a month, Once a month

3: Base = Snapchatters (n=637)

Q: Frequency of Use by Reason: Media | A: Several times each day, Once a day, Several times a week, Once a week. A few times a month. Once a month 4: Base = Snapchatters (n=555)

Q: Frequency of Use by Reason: Shopping | A: Several times each day, Once a day, Several times a week, Once a week, A few times a month, Once a month

5: Base = Snapchatters (n=158)

Q: How does AR impact your communication experience?

6: Base = Snapchatters (n=164)

Q: How does AR impact your gaming experience?

7: Base = Snapchatters (n=293) Q: How does AR impact your entertainment experience

8: Base = Snapchatters (n=239)

Q: How does AR Impact your browsing and/or shopping experience?

9: Base = Snapchatters - Communication (n=161), Non-Snapchatters - Communication (n=69), Snapchatters - Gaming (n=169), Non-Snapchatters - Gaming

Q: How often do you use AR when connecting with friends and/or family? A: Somewhat/Very Frequently | Q: How often do you use each type of AR when gaming? - Social media, communication, and camera apps that have AR games | A: Somewhat/Very Frequently

What are shoppers using AR for, today?1



67% Entertainment



64%
Telecommunications

62%
Hoome Décor









AR is a natural extension of the shopping experience, aiding in decision making



65% of shoppers are likely to use AR when they come across it²



40% help

shoppers decide

what to buy³

24



34% discovered it as part of browsing or shopping¹

1: 2021 Global Deloitte Digital Study commissioned by Snap Inc.

Base = Aggregate (n=189)

Q: How have you found AR while browsing and/or shopping? 2: Base = Aggregate (n=357)

Q: If you come across AR while browsing and/or shopping, how likely are you to try it? | A: Somewhat/Very Likely 3: Base = Aggregate (n=222)

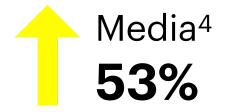
Q: How does AR Impact your browsing and/or shopping experience?

4 in 5 consumers believe that AR will be even more important in their lives in the next 5 years.¹

Next year, Snapchatters plan on using AR more in 4 key growth areas.

Shopping²







57% want to readily view information about an item or product as soon as it's scanned with the phone camera.6

43% want to project their AR avatar into their favorite games, media & entertainment.6

35% want to create their own interactive media plots by guiding characters through a script.6

34% want to customize environments to their own imagination and share with others.6

1: 2021 Global Deloitte Study commissioned by Snap Inc.

Base = Aggregate (n=798)

Q: Will you use AR in gaming more or less than last year?

4: Base = Aggregate (n=271)

Q: How would you like to use AR in the next year to enhance

the way you view sports, concerts, movies, and TV?

Q: How do you feel about AR on social media, communication, and camera apps? | A: I want more ways to interact with friends and family using AR

6: Base = Readily view information about item or product (n=453), Project through AR avatar (n=346), Customize environments (n=271), Create TV/Movie/Video plot narratives (n=276)

Q: Below is a list of ways you could use AR in the future. Please select all the ways that you would be interested in using AR.

Q: How useful and/or important do you think AR will be in 5 years? A: Very useful / important, Somewhat useful / important

^{2:} Base = Aggregate (n=340)

Q: Will you use AR while browsing and/or shopping more or less than last year? 3: Base = Aggregate (n=284)

Snap Inc.

Improve Productivity

55%

Navigation

Instructions

53%

Learn Something New

44%

Improve Shopping

Wellness

35%

TV

& Sports

11%

1: 2021 Global Deloitte Digital Study commissioned by Snap Inc. Base = Why use AR - Wellness (n=193), Improve Productivity (n=207), Instructions (n=248), Learn something new (n=295), TV & Sports (n=325), Navigation (n=321), Improve Shopping (n=333) | Desire for more AR use - Wellness (n=278), Improve Productivity (n=321), Instructions (n=380), Learn something new (n=426), TV & Sports (n=363), Navigation (n=477), Improve Shopping (n=449) Q: Why use AR I Q: Desire for more AR use

Utility is a

driver for

future AR

usage¹

primary

48%

Consumers are becoming creators

Everyday consumers have more access to technology tools that enable them to be creators of digital content.


AR is a creative vehicle

believe AR allows them to be more creative.¹

believe they are AR creators in their everyday lives.²

Snapchatters are 2x as likely to be AR creators.3

Snapchatters



VS.

Non-Snapchatters

have used tools to create AR.

^{1: 2021} Global Deloitte Study commissioned by Snap Inc.

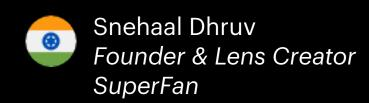
Base = Aggregate (n=670)

Q: How much do you agree or disagree with each of the statements below? AR allows me to be more creative |

A: Agree/strongly agree

² and 3: Base = Aggregate (n=690), Snapchatters (n=412), Non-Snapchatters (n=278)

(Consumers are now seeing [AR] as a bilateral conversation and as a production tool to create new content; now consumers can edit their environment and transport themselves where they want to be."



Conclusion

Consumers continuously expect more personalized and engaging experiences that enable them to interact with the world. AR is delivering that to consumers, today, but there remains untapped potential for so much more.

Brands know the consumer appetite for AR is already here – consumers are far more likely to pay attention to brands using AR. There is a content imperative for brands to meet consumers AR demand, and now is the time to meet this demand. Brands that meet the demand for AR experiences may be more likely to gain market share in the future.

The convergence of use cases and the networking effects is expediting AR adoption. But to unlock AR's potential, brands, developers, and platforms need to work together to accelerate content development and grow the AR ecosystem.



3 Thank you



Appendix

Consumers are redefining the digital experience by using AR.

Augmented Reality (AR) is the next form of mobile engagement that is exciting consumers, driving an enhanced engagement with brands, elevating consumer experiences and increasing brand revenues.



Augmented Reality refers to experiences in which the real-world environment seen through your phone, computer, app camera, or an AR headset is altered or enhanced with the addition of images, objects, text, or other digitally-added information. Augmented Reality could be applied to both visuals of the front facing (selfie) and outward facing (world) cameras.¹



Report Methodology

Research Overview Japan Report, Quantitative Online Survey

- 20-minute online survey among 15,000 international respondents
- Survey in field from February 23, 2021 April 5, 2021

Alignment with Interdisciplinary Experts

 Experts within the AR industry participated in in-depth interviews to provide context for survey findings and contribute guidance on the future of AR in society.

Respondent Qualification

- n=1000 per market
 - Ages 13-50
 - 500 Snapchatters who use Snapchat at least once daily, split evenly amongst age groups 13-17, 18-24, and 25-50
 - To ensure a representative read on Snapchatters, cell weighting based on nested gender and age were applied to each country to correct for demographic imbalances due to set sampling size.
 - 500 Non-Snapchatters, who do not have Snapchat downloaded/have never heard of Snapchat, minimum of N=100 in all three age groups
- Markets: Australia, Canada, France, Germany, India, Japan, Malaysia, Mexico, The Netherlands, Norway, Saudi Arabia, Sweden, United Arab Emirates, United States, United Kingdom

Local Market Additions and Exceptions

- US: Ethnicity quota (maximum 65% white respondents, maintained only for Snapchatters; Non-Snapchatters sample should be roughly nationally representative)
- KSA and UAE: Representative expat / citizen quotas (88% expat in UAE; 30% expat in KSA for both Snapchatters and Non-Snapchatters).
- Norway: Sample recruited for n=1000 to be representative of social media and communication app users in that market, with a skew on ages reflective of other markets (evenly distributed across 13-17, 18-24, and 25-50)
- Japan: Sample recruited for n=1000 to be representative of smartphone users in that market, with a skew on ages reflective of other markets (evenly distributed across 13-17, 18-24, and 25-50)

33

Frequent AR Users Methodology

2021 Baseline

Frequent AR Users

People who use AR weekly or daily based on responses to 2021 Global Deloitte Digital Study commissioned by Snap Inc.¹ and extrapolated to population



Population Base

2021 Global Population Base: People ages 13-69 = 5.61B worldwide in 2020² 2021 Social and Communications App Population Base: Global Population x Social Media Penetration Rate (48% in 2021)³ = 2.71B

Note: Assumes no increase or decrease in population. Base from 2021 stays same across five years



AR Adoption Rate

AR Adoption Rate of Total Population AR Adoption Rate of Social and Comms App Population

Note: Adoption Rate capped at 100% in out years

34

2022-2025 Forecast



2021 Baseline



See above

2000 Growth Rate of Smartphone Users

Note: 2021 AR Users is at 1999 smartphone user's adoption level since AR is in the Toy-phase of adoption; if we look at where this transition took place with mobile phones, one can argue that this was when games like 'snake' started being available (e.g., 1997: Nokia 6110 device released, 1999: emojis were invented, 2000: Nokia 3310 launched, and the first commercially available camera phone launched in Japan)

1: 2021 Global Deloitte Digital Study commissioned by Snap Inc.

Base = Aggregate (n=1,044)

Q: How often do you use AR for any of the following reasons? Communication

Note: Boomers assumed similar behavior to Gen X since Boomers were not part of survey group
2: United Nations Population Division Department of Economic and Social Affairs, World Population Prospects 2019, World Population 2020

3: Statista Global Social Network Penetration 2017-2025

AR Photos / Videos per Day Methodology

Overall: Calculations were done by age groups in the 2021 Global Deloitte Digital Study commissioned by Snap Inc. and netted up into a generational view. The following methodology was used for each age group (Ages: 13-17, Ages 18-24, Ages: 25-34, Ages: 35-44, Ages: 45-50)

2021 and 2022 Baselines

Number of People

Step 1: Determine Global Population for ages 10-69 (5.99B)¹

Note: Survey only included Ages 13-50. Ages 10-12 were assumed to have similar behavior to Ages 13-17. Ages 51-69 were assumed to have similar behavior to Ages 45-50.

Step 2: Determine percent of people within crosstab of survey questions for Frequency of photos/and or videos taken daily AND % of photos/ and or videos that are AR2. 2021 based on responses to behaviors today. 2022 based on responses to behaviors next year.

Step 3: Apply percent of population from Step 2 to population to get number of people within each crosstab



Number of Photos/Videos Taken Daily

Step 1: Identify scenarios for number of photos and or videos taken daily

Note: Since the survey had ranges (few than 5, 5-10, 10 or more), to determine the number of photos, we developed a low, mid, high case.

Low: assumes lowest quantity in each range (1,5,10) Mid: assumes average of low and high case (2.5, 7, 12) High: assumes highest quantity in each range (5, 10, 14) 14 was used as a cap for high case to keep daily photos at a reasonable amount for an average user

Step 2: Select case to apply to analysis

Note: High case was chosen based on input from Snap Inc.



% of Photos/Videos that are AR

Step 1: Identify scenarios for percent of photos and or videos taken that are AR

Note: Since the survey had ranges (less than 20%, 20-40%, 40-60%, 60-80%, Over 80%), to determine number of photos taken daily that were AR, we developed a low, mid, high case. Low: assumes lowest quantity in each range (0%, 20%, 20%, 60%,

Mid: assumes average of low and high case (10%, 30%, 50%, 70%,

High: assumes highest quantity in each range (20%, 40%, 60%, 80%, 100%)

Step 2: Select case to apply to analysis

Note: High case was chosen based on input from Snap Inc.

Step 3: Apply adjustment factor to correct for people who are using AR but may not realize it

Note: Based on 2021 Global Deloitte Digital Study commissioned by Snap Inc., it was discovered that ~13% of respondents who use AR could not successfully identify AR >50% of the time.²

Daily AR Photos and/or Videos

Step 1: Take annual AR photos and or videos and divide by 365 to get daily AR photos and or videos by age group

Step 2: Add all age groups to get total daily AR photos and or videos

35

2023-2025 Forecast

2: 2021 Global Deloitte Digital Study commissioned by Snap Inc.

2023-2025

Base = Aggregate (n=1,044)

2022 Baseline 2007 Growth Rate of Smartphone Device Sales

Note: Device growth is used as a proxy for photos/videos growth. Growth rate assumes 2007 smartphone device growth. As of 2021, there are ~1.05B AR Compatible Devices: ARCore (Android)3 + ARKit (iOS)4. If this grows at global smartphone growth equivalent, there could be ~4.1B by 2025

Expert Interviews

First Name	Last Name	Country	Company	Date
Glen	Gainor	United States	Amazon Studios	2/13/2021
Raimon	Homs	Spain	Deloitte	2/16/2021
Bryan	Rokoszak	United States	Deloitte Digital	2/16/2021
Alan	Smithson	Canada	MetaVRse	2/16/2021
Ed	Grieg	United Kingdom	Deloitte	2/17/2021
Adrian	Mills	Australia	Deloitte Digital	2/17/2021
Bill	Briggs	United States	Deloitte	2/18/2021
Yagna	Akuluri	India	Deloitte	2/22/2021
Joanna	Popper	United States	HP	2/22/2021
Jason	Williamson	United States	Deloitte	2/22/2021
Donald	Brady	United States	Deloitte Digital	2/23/2021
Shashi	Deethi	India	Deloitte	2/23/2021
Ram	Chandel	United States	Deloitte	2/23/2021
Lokesh	Ohri	United States	Deloitte	2/23/2021
Steven	Bailey	United States	Deloitte	2/23/2021
Jean-Emmanuel	Biondi	United States	Deloitte	2/23/2021
Dea	Lawrence	United States	Variety	2/23/2021
Shrenik	Sadalgi	United States	Wayfair	2/24/2021
Mike	Boland	United States	ARtillery	2/24/2021
Jason	Yim	United States	Trigger Global	2/25/2021
Paul	McDonagh-Smith	United Kingdom	MIT	2/26/2021
Kaitlyn	Kuczer	United States	Deloitte Digital	2/26/2021
Max	Dawes	United Kingdom	Zappar	2/26/2021
Alex	Sanger	United States	Universal Pictures	2/26/2021
Walter	Delph	United States	Magic Leap	3/1/2021
Snehaal	Dhruv	India	SuperFan	3/1/2021

36

Snap Inc.

First Name Expert Interviews **Last Name** Country Company **Date** Parisi **United States** 3/3/2021 Tony Unity CEO / Cofounder 3/4/2021 Noriega Mexico Anwar at Wabisabi Design Alpha Ines France 3D Makeup Artist 3/5/2021 **United Arab** Wella Company Alice Bezirard-Fischer Write-in **Emirates** Kirsten 3/8/2021 Soumas Verizon **United States** Performance Shane Horneij 3/9/2021 **United Kingdom** Marketing King Qi Pan Snap 3/9/2021 **United Kingdom** Kimberlee Archer 3/9/2021 Snap **United States** Carolina Arguelles 3/9/2021 **United States** Snap Robert Triefus Gucci 3/12/2021 Switzerland Clara 3/11/2021 Bacou Lens Creator **United Kingdom** 3/16/2021 Timoni West Unity **United States** adidas 3/16/2021 Lara Bean **United Kingdom** Johnson 3/19/2021 Peggy Magic Leap **United States** 3/17/2021 Jon Cheney **United States** Seek XR Clarke Write-in James **United States** Frito-Lay

Andrew

Eitan

Allan

McPhee

Pilipski

Cook

37

3/17/2021

3/17/2021

3/18/2021

North America

Deloitte Digital

Snap

Snap

United States

United States

United States

About Deloitte

Deloitte refers to one or more of Deloitte Touche Tohmatsu Limited, a UK private company limited by guarantee ("DTTL"), its network of member firms, and their related entities. DTTL and each of its member firms are legally separate and independent entities. DTTL (also referred to as "Deloitte Global") does not provide services to clients. In the United States, Deloitte refers to one or more of the US member firms of DTTL, their related entities that operate using the "Deloitte" name in the United States and their respective affiliates. Certain services may not be available to attest clients under the rules and regulations of public accounting. Please see www.deloitte.com/about to learn more about our global network of member firms.

This publication contains general information only and Deloitte is not, by means of this publication, rendering accounting, business, financial, investment, legal, tax, or other professional advice or services. This publication is not a substitute for such professional advice or services, nor should it be used as a basis for any decision or action that may affect your business. Before making any decision or taking any action that may affect your business, you should consult a qualified professional advisor. Deloitte shall not be responsible for any loss sustained by any person who relies on this publication.

38