



Restorations with **JUST ONE SHADE**





Patient presented with recurrent decay on amalgam restoration on tooth #44. Tooth was restored using Transcend composite Universal Body shade. No opaquer was used as Transcend composite Universal Body shade had enough opacity to cover amalgam staining while blending in with the natural tooth color.

- Dr. Jaleena Fischer-Jessop

It's not magic, it's science.

Transcend composite is designed with Ultradent's Resin Particle Match[™] technology which allows the Universal Body shade to blend with almost any tooth color anywhere in the mouth, no blocker needed.¹





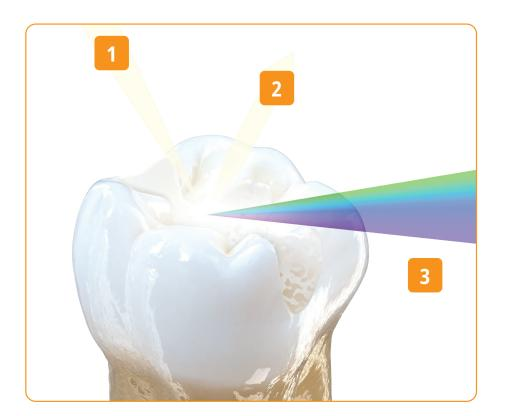


How Transcend's One-Shade Composite Works:

The refractive indices of the resin matrix and the filler particles in the Universal Body shade are closely matched, allowing light to be masterfully diffused through the composite and tooth structure and therefore providing a natural integration between the restoration and the tooth.

The Resin Particle Match technology is not the only thing that makes Transcend's Universal Body shade stand out though. Transcend's technology, combined with its optimal opacity, creates the ideal translucency percentage for a body shade that eliminates the requirement for a blocker. Because of this careful balance between opacity and translucency, Transcend composite has the ability to look great in small and large restorations alike.

As light shines in and out of on the tooth and passes through Transcend's Universal Body shade (rays 1 and 2), the light transmits through the composite, absorbing the color from the surrounding tooth that then determines the color reflecting back to the human eye (ray 3). This means that no matter the tooth shade, Transcend's Universal Body shade will reflect color from the surrounding tooth.





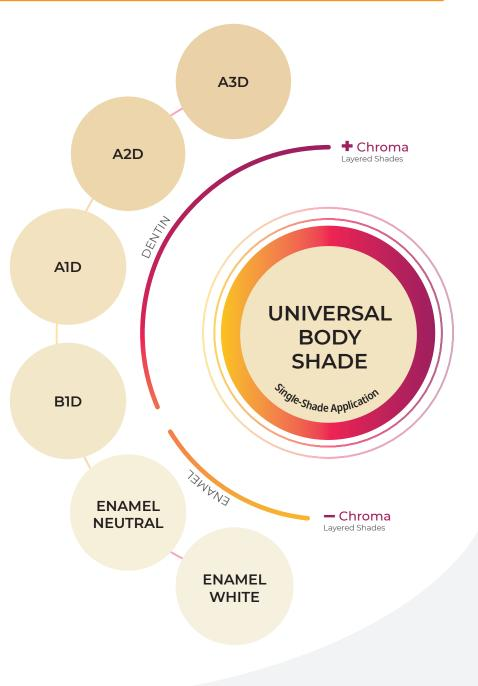
Shade System

When it comes to Transcend composite's shade system, simplicity is key. For cases when a layering technique is required, Transcend composite includes four dentin shades and two enamel shades. These layering shades were handpicked to include only the most popular shades from our esthetic composite lines, so you have the shades needed to accomplish nearly any restoration.

Shades A1D, A2D, A3D, and B1D all follow the VITA[™] shade guide^{*}, and the enamel shades are a result of Ultradent's two bestselling enamel shades.

Use the additional dentin and enamel shades of Transcend composite for the reconstruction of anterior teeth with a noticeable difference between cervical and incisal areas (opaque and translucent regions), and/or for larger restorations such as occasional Class III and IV cases that lack the tooth structure from which the Universal Body shade draws shade from. These additional shades have also been designed for enhanced optical integration between composite and remaining dentition and using them with a layering technique leads to beautiful outcomes.

Enamel Neutral is a more opaque enamel shade and Enamel White has more translucency.



••• TRANSCEND

One-Shade Restorations

In the cases shown below, only the Transcend composite Universal Body shade was used.





Patient presented with occlusal caries/defective restoration on tooth #25 and occlusal caries on #26. Caries and defective restoration removed on tooth #25 and #26. Preparations filled with Transcend composite's Universal Body shade. No stains were used in the final image in order to show how closely Transcend composite mimics surrounding tooth structure.

Dr. Brigham Stoker



UB TRANSCEND

Compromised older restorations. Old material removed and teeth prepped for Transcend composite Universal Body shade. Final restoration achieved after application of UB shade in 2 mm increments, then polished.

Dr. Gaetano Paolone

Layered Restorations

In the cases shown below, multiple shades were layered.





Discoloration due to trauma masked in order to match lower anteriors. Shades B1D and Enamel White were used to lighten tooth appearance. Universal Body shade applied to ensure margin blended naturally into cervical areas.

Dr. Jaleena Fischer-Jessop



EW TRANSCEND

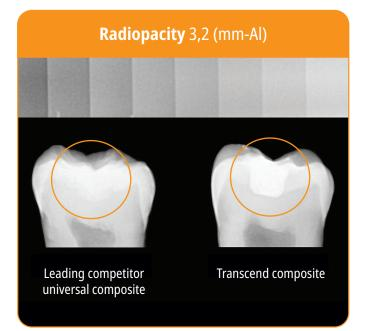
Anterior case on teeth #13–23 in which cosmetic recontouring is achieved. Layering technique used with Transcend composite EN to create palatal wall, B1D as the dentin layer, and finished with EW for the buccal layer.

Dr. Albano Bueno

Built to Last

A good composite should be easy to place, have strong physical properties, and maintain beautiful esthetics through the life of the restoration. Transcend composite features optimal flexural and compressive strengths and high initial and post-polishing gloss units so restorations will withstand the test of time. Careful opacity tuning allows the Universal Body shade to blend seamlessly with surrounding dentition, ensuring long-lasting esthetics.

| Technical Overview ¹ | | | |
|---------------------------------|--------------|--|--|
| Volumetric Shrinkage | 1,6% | | |
| Compressive Strength | 450,7 (MPa) | | |
| Hardness | 60,3 (HK) | | |
| Flexural Strength | 156,17 (MPa) | | |
| Flexural Modulus | 11,85 (GPa) | | |
| Radiopacity | 3,2 (mm-AI) | | |
| Depth of Cure | 2,85 (mm) | | |
| & Fill by Volume | 60-61% | | |
| % Fill by Weight | 79% | | |







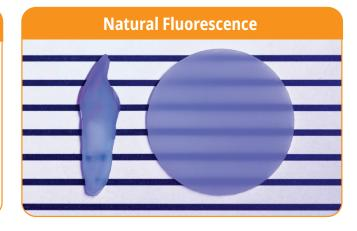


High Polish and Gloss retention

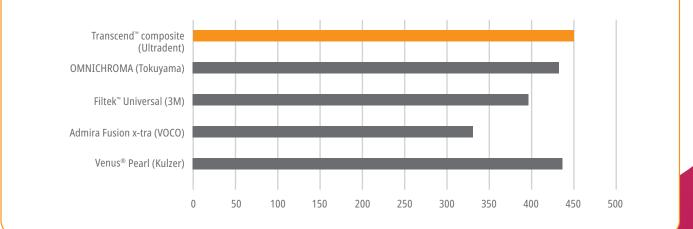


Transcend[™] composite polish before brushing

Transcend[™] composite after 5.000 brushing cycles



Compressive Strength (MPa)³



Easy-to-Use Syringe



easy to grip



Ordering Information

Universal Body Shade



4733 - Transcend UB Syringe 1pk 1 x 4 g syringe Universal Body shade

4734 - Transcend UB Syringe 4pk 4 x 4 g syringes Universal Body shade



Transcend Syringe 1pk 4 g syringe

| Dentin | 1pk | Enamel | 1pk |
|--------|------|--------|------|
| A1D | 4727 | EN | 4731 |
| A2D | 4728 | EW | 4732 |
| A3D | 4729 | | |
| B1D | 4730 |] | |

Complementary Shades



Transcend *Singles 1pk 10 x 0,2 g singles*

| Dentin | 1pk | Enamel | 1pk |
|--------|------|--------|------|
| A1D | 4744 | EN | 4748 |
| A2D | 4745 | EW | 4749 |
| A3D | 4746 | | |
| B1D | 4747 | | |



4757 - Transcend UB Singles 1pk 10 x 0,2 g singles Universal Body shade

4817 - Transcend UB Singles 4pk 40 x 0,2 g singles Universal Body shade



4726 - Transcend Syringe Intro Kit 1 x 4 g syringe of each shade: A1D, A2D, A3D, B1D, EN, EW, UB



4814 - Transcend Singles Intro Kit 10 x 0,2 g singles of each shade: A1D, A2D, A3D, B1D, EN, EW, UB



3059 - Composite Wetting Resin Syringe 2pk 2 x 1,2 ml syringes Pair Composite Wetting Resin with any Ultradent composite to improve instrument and composite glide when sculpting and contouring.



Combine these Ultradent products with Transcend universal composite shades to provide quick, beautiful, and minimally invasive esthetic options to your patients.



© 2024 Ultradent Products, Inc. All rights reserved.